

AGENDA FOR ORDINARY MEETING TO BE HELD IN THE ISIS CULTURAL CENTRE, CHILDERS ON TUESDAY 21 MAY 2019, COMMENCING AT 10.00 AM

1	Apol	ogies	Page
2	Invo	cation	
3	Conf	firmation of Minutes	
	B1	Ordinary Meeting of Council - 23/04/19	
4	Fina	nce	
	F1	Fees and Charges Register 2019/2020	2
	F2	Financial Summary as at 1 May 2019	151
5	Gove	ernance	
	G1	Audit & Risk Committee Minutes	159
6	Road	ds & Drainage	
	I1	Demaining of Buss Street and Powers Street Intersection - Burnett Heads	163
	12	De-Main part of Lihs Street, Elliott Heads	171
7	Conf	fidential	
	T1	Request for Rates Concession - Lot 2 on RP155019	
	T2	Specialised Supplier Arrangement with Dell Australia	
	Т3	Sole Supplier Arrangement - Metrohm Australia Pty Ltd	
8	Meet	ting Close	



Item 21 May 2019

Item Number: File Number: Part:

F1 A4500883 FINANCE

Portfolio:

Organisational Services

Subject:

Fees and Charges Register 2019/2020

Report Author:

Rob Callander, Revenue Manager

Authorised by:

Amanda Pafumi, General Manager Organisational Services

Link to Corporate Plan:

Our People, Our Business - 3.1 A sustainable financial position - 3.1.2 Apply responsible fiscal principles for sustainable financial management.

Background:

Fees and Charges are determined by Council in accordance with Sections 97 and 262 of the *Local Government Act 2009*.

Council's 2019/2020 Fees and Charges Register has been revised and is attached for consideration. The fees and charges have generally been increased by approximately 2.5%. Some fees and charges have been rounded up to promote administrative efficiency and ease of application and use.

Council's Register of Fees and Charges comprises:

- A 'Cost-Recovery' Section, which contains fees for services of a regulatory nature which generally only Council can provide, and;
- A 'Commercial' Section, which comprises services which the community is not obliged to obtain from Council.

Both sets of Fees and Charges are divided into departments and sections, and are numbered accordingly, to facilitate administrative efficiency and ease of use.

Section 97(4) of the Local Government Act 2009 provides that Council cannot charge more for a Cost Recovery Service than the cost of the service, and therefore the 2.5% increase in fees reflects the increased cost to Council.

Associated Person/Organization:

Not applicable

Consultation:

Councillors, Chief Executive Officer, General Managers and Managers.

Chief Legal Officer's Comments:

Under section 97 of the *Local Government Act 2009*, Council may, pursuant to a resolution, fix a cost recovery fee. Cost recovery fees must be in accordance with the

Act section 262 provides Council with the power to charge for a service or a facility, other than a service or facility for which a cost-recovery fee may be fixed.

Policy Implications:

Consistent with Council's Revenue Policy (GP-3-001).

Financial and Resource Implications:

A framework for Council's Fees and Charges Register.

Risk Management Implications:

There appears to be no risk management implications.

Communications Strategy:

Communications Te	m consulted. A Co	ommunication Strategy is:
-------------------	-------------------	---------------------------

☐ Required

Attachments:

1 2019/2020 Fees and Charges Register

Recommendation:

That Council's 2019/2020 Fees and Charges, as detailed in the Fees and Charges Register appended to this report, be adopted by Council, to take effect from 1 July 2019.

Meeting held: 21 May 2019




Table Of Contents

BUNDABERG REGIONAL COUNCIL	3
COST RECOVERY FEES & CHARGES	3
COST RECOVERY ADMINISTRATION	3
ANIMAL REGISTRATION	4
HEALTH & ENVIRONMENTAL HEALTH SERVICES	7
INFRASTRUCTURE SERVICES	14
PLANNING & DEVELOPMENT	25
COMMERCIAL FEES & CHARGES	59
ADMINISTRATION	59
AIRPORT	60
ART GALLERY	63
BUILDING	64
COMMUNITY CARE	
COMMUNITY EVENTS	
COMMUNITY SERVICES	80
DOG & ANIMAL CONTROL	
HALLS & OTHER FACILITIES	
HEALTH & ENVIRONMENTAL HEALTH SERVICES	
HOLIDAY PARKS	96
INFRASTRUCTURE SERVICES	
LABORATORY	
LIBRARIES	105
MONCRIEFF ENTERTAINMENT CENTRE	
SEWERAGE	
SHOWGROUNDS & SPORTING FACILITIES	
TOURISM	
WASTE MANAGEMENT	118
WATER	145

Name Legislation LGA Fee Fee Unit (incl. GST) (incl. GST)
--

BUNDABERG REGIONAL COUNCIL

COST RECOVERY FEES & CHARGES

COST RECOVERY ADMINISTRATION

INSPECTION OF LAND RECORD/RATE SEARCHES

Counter/Phone Enquire or Receipting Print Out For Tax Purposes (Customer who are not the current owner of the property 'Subject to availability')	Local Government Regulation 2012, s155 (1)	LGA 2009 s97 2(c)	\$22.00	\$23.00	each
Previous Years Rates Enquiry – (statement of account or rates notice copies – non owner). Subject to availability of the information.	Local Government Act 2009, Local Government Regulation 2012, s155 (1)	LGA 2009 s97 2(c)	\$49.00	\$51.00	each
Previous Years Rates Enquiry - (statement information.	nt of account or rates notice	e copies - non o	owner). Subject to	o availability of t	he
Special water meter reading	Local Government Act 2009, Local Government Regulation 2012, s155 (1)	LGA 2009 s97 2(c)	\$103.00	\$106.00	each
Full written rate search	Local Government Act 2009, Local Government Regulation 2012, s155 (1)	LGA 2009 s97 2(c)	\$207.00	\$213.00	each

COUNCIL DOCUMENTS & PUBLICATIONS

Documents and publications listed are freely available on Council's website: www.bundaberg.qld.gov.au

RIGHT TO INFORMATION (RTI) & INFORMATION PRIVACY (IP) APPLICATIONS

Fees and charges for applications under the Right to Information Privacy Act 2009 and the Information Privacy Act 2009 are set out in the Right to Information Regulation 2009 and the Information Privacy Regulation 2009.

There is no application fee for an application under the Information Privacy Act, but there may be access charges.

RTI Application Fee	Right to Information Act & Regulation 2009, s4	LGA 2009 s97 2(c)	\$49.70	\$49.70	each
Processing charges for a RTI Application if Council spends more than 5 hours processing the application	Right to Information Act & Regulation 2009, s5	LGA 2009 s97 2(c)	\$7.70	\$7.70	per 15 minutes of part thereof
Access charge RTI Application – A4 size black and white photocopy	Right to Information Act & Regulation 2009, s6	LGA 2009 s97 2(c)	\$0.25	\$0.25	per page
Access charge IP Application – A4 size black and white photocopy	Right to Information Act & Regulation 2009, s4	LGA 2009 s97 2(c)	\$0.25	\$0.25	per page

Page 3 of 147

Name	Legislation	LGA	Year 18/19 Fee (incl. GST)	Year 19/20 Fee (incl. GST)	Unit
DESIGN DOCUMENTS					
Electronic copy of "As Constructed" Design Information and/or Civil Engineering Drawings (Original extract, not GIS)	Planning Regulation 2017, Schedule 22 (section 70), Part 1,	LGA 2009 s97 2(c)	\$27.00	\$28.00	per copy

ANIMAL REGISTRATION

All fees listed in this section are for a 12 month financial year or renewal period.

New applications are charged on a pro-rata basis, calculated monthly.

DOG REGISTRATION

Desexed AND Microchipped	Animal Management (Cats and Dogs) Act 2008, Chapter 3 – Dog Registration, s46 (b)(i) & s52, Local Law 1 – Administration, s35	LGA 2009 s97 2(a)	\$28.00	\$29.00	per dog
Desexed	Animal Management (Cats and Dogs) Act 2008, Chapter 3 – Dog Registration, s46 (b)(i) & s52, Local Law 1 – Administration, s35	LGA 2009 s97 2(a)	\$40.00	\$41.00	per dog
Microchipped	Animal Management (Cats and Dogs) Act 2008, Chapter 3 – Dog Registration, s46 (b)(i) & s52, Local Law 1 – Administration, s35	LGA 2009 s97 2(a)	\$79.00	\$81.00	per dog
Entire	Animal Management (Cats and Dogs) Act 2008, Chapter 3 – Dog Registration, s46 (b)(i) & s52, Local Law 1 – Administration, s35	LGA 2009 s97 2(a)	\$111.00	\$114.00	per dog
Entire puppies under 12 months of age (Applies to first registration period only)	Animal Management (Cats and Dogs) Act 2008, Chapter 3 – Dog Registration, s46 (b)(i) & s52, Local Law 1 – Administration, s35	LGA 2009 s97 2(a)	\$38.00	\$39.00	per dog
Entire (Pensioner owner)	Animal Management (Cats and Dogs) Act 2008, Chapter 3 – Dog Registration, s46 (b)(i) & s52, Local Law 1 – Administration, s35	LGA 2009 s97 2(a)	\$51.00	\$53.00	per dog
Third dog (approval required)	Animal Management (Cats and Dogs) Act 2008, Chapter 3 – Dog Registration, s46 (b)(i) & s52, Local Law 1 – Administration, s35	LGA 2009 s97 2(a)	\$85.00	\$88.00	per dog

Name	Legislation	LGA	Year 18/19 Fee (incl. GST)	Year 19/20 Fee (incl. GST)	Unit
DOG REGISTRATION [continue	d]				
Declared Restricted Breed	Animal Management (Cats and Dogs) Act 2008, Chapter 3 – Dog Registration, s46 (b)(i) & s52, Local Law 1 – Administration, s35	LGA 2009 s97 2(a)	\$409.00	\$420.00	per dog
Declared Dangerous	Animal Management (Cats and Dogs) Act 2008, Chapter 3 – Dog Registration, s46 (b)(i) & s52, Local Law 1 – Administration, s35	LGA 2009 s97 2(a)	\$409.00	\$420.00	per dog
Declared Menacing	Animal Management (Cats and Dogs) Act 2008, Chapter 3 – Dog Registration, s46 (b)(i) & s52, Local Law 1 – Administration, s35	LGA 2009 s97 2(a)	\$273.00	\$280.00	per dog
Certified Guide Dog (upon presentation of Certification)	Animal Management (Cats and Dogs) Act 2008, Chapter 3 – Dog Registration, s46 (b)(i) & s52, Local Law 1 – Administration, s35	LGA 2009 s97 2(a)		No charge	per dog
Certified Hearing Dog (upon presentation of Certification)	Animal Management (Cats and Dogs) Act 2008, Chapter 3 – Dog Registration, s46 (b)(i) & s52, Local Law 1 – Administration, s35	LGA 2009 s97 2(a)		No charge	per dog
Greyhounds (registered with the Greyhound Racing Authority)	Animal Management (Cats and Dogs) Act 2008, Chapter 3 – Dog Registration, s46 (b)(i) & s52, Local Law 1 – Administration, s35	LGA 2009 s97 2(a)	\$58.00	\$60.00	per dog
Replacement Animal Tag	Animal Management (Cats and Dogs) Act 2008, Chapter 3 – Dog Registration, s46 (b)(i) & s52, Local Law 1 – Administration, s35	LGA 2009 s97 2(a)		No charge	each
APPLICATION FEES					
Excess Animals (to keep more than permitted number of animals)	Animal Management (Cats and Dogs) Act 2008, Chapter 3 – Dog Registration, s46 (b)(i) & s52, Local Law 1 – Administration, s35	LGA 2009 s97 2(a)	\$212.00	\$218.00	per application
Third dog (includes registration for first registration period if approved)	Animal Management (Cats and Dogs) Act 2008, Chapter 3 – Dog Registration, s46 (b)(i) & s52, Local Law 1 – Administration, s35	LGA 2009 s97 2(a)	\$223.00	\$229.00	per application

Name	Legislation	LGA	Year 18/19 Fee (incl. GST)	Year 19/20 Fee (incl. GST)	Unit
APPLICATION FEES [c	continued]				
Restricted Breed Dog	Animal Management (Cats and Dogs) Act 2008, Chapter 3 – Dog Registration, s46 (b)(i) & s52, Local Law 1 – Administration, s35	LGA 2009 s97 2(a)	\$212.00	\$218.00	per dog

IMPOUNDING

RELEASE FEES

Local Law No. 2 (Animal Management) Section 29. An owner or responsible person can reclaim an impounded animal within the prescribed period within 5 days for registered animals and 3 days for unregistered animals.

Dog – Registered First Release	Local Law No. 1 – Administration – s35, Local Law No.2 (Animal Management) 2011, s29(2)(b)	LGA 2009 s97 2(d)		No charge	per dog	
Dog – Registered, Desexed and/or Microchipped	Local Law No. 1 – Administration – s35, Local Law No.2 (Animal Management) 2011, s29(2)(b)	LGA 2009 s97 2(d)	\$111.00	\$114.00	per dog	
Dog – Registered Entire Dog	Local Law No. 1 – Administration – s35, Local Law No.2 (Animal Management) 2011, s29(2)(b)	LGA 2009 s97 2(d)	\$198.00	\$203.00	per dog	
Dog – Unregistered, Desexed AND Microchipped	Local Law No. 1 – Administration – s35, Local Law No.2 (Animal Management) 2011, s29(2)(b)	LGA 2009 s97 2(d)	\$198.00	\$203.00	per dog	
Dog – Unregistered, Desexed OR Microchipped	Local Law No. 1 – Administration – s35, Local Law No.2 (Animal Management) 2011, s29(2)(b)	LGA 2009 s97 2(d)	\$222.00	\$228.00	per dog	
Dog – Unregistered Entire Dog	Local Law No. 1 – Administration – s35, Local Law No.2 (Animal Management) 2011, s29(2)(b)	LGA 2009 s97 2(d)	\$278.00	\$285.00	per dog	
Cat – Release fee	Local Law No. 1 – Administration – s35, Local Law No.2 (Animal Management) 2011, s29(2)(b)	LGA 2009 s97 2(d)	\$145.00	\$149.00	per cat	
Animal – Other than cat or dog (for cattle, goat, horse, pig, sheep etc)	Local Law No. 1 – Administration – s35, Local Law No.2 (Animal Management) 2011, s29(2)(b)	LGA 2009 s97 2(d)	\$220.00	\$226.00	per animal	
Animal – Other than cat or dog (for cattle, goat, horse, pig, sheep etc) for multiple impoundments to same owner – applies after first animal	Local Law No. 1 – Administration – s35, Local Law No.2 (Animal Management) 2011, s29(2)(b)	LGA 2009 s97 2(d)	\$66.00	\$68.00	per animal	

Page 6 of 147



TRANSPORTATION/SUSTENANCE/POUNDAGE FEES

Local Law No. 2 (Animal Management) Section 29. An owner or responsible person can reclaim an impounded animal within the prescribed period within 5 days for registered animals and 3 days for unregistered animals.

Daily Poundage Fee (applicable after 3 days for unregistered dog and after 5 days for registered dog)	Local Law No. 1 – Administration – s35, Local Law No.2 (Animal Management) 2011, s29(2)(b)	LGA 2009 s97 2(d)	\$22.00	\$23.00	per day
Transportation charges for animals other than dog/cat	Local Law No. 1 – Administration – s35, Local Law No.2 (Animal Management) 2011, s29(2)(b)	LGA 2009 s97 2(d)		At Cost	each
Sustenance charges per head – large animal e.g. cattle, horse	Local Law No. 1 – Administration – s35, Local Law No.2 (Animal Management) 2011, s29(2)(b)	LGA 2009 s97 2(d)	\$64.00	\$66.00	per day
Sustenance charges per head – small animal e.g. sheep, goats, swine (excluding dogs/cats)	Local Law No. 1 – Administration – s35, Local Law No.2 (Animal Management) 2011, s29(2)(b)	LGA 2009 s97 2(d)	\$38.00	\$39.00	per day

SURRENDER FEE

Surrender of dog	Local Law No. 1 – Administration, s35	LGA 2009 s97 2(c)	\$60.00	\$62.00	per animal
Surrender of cat	Local Law No. 1 – Administration, s35	LGA 2009 s97 2(c)	\$60.00	\$62.00	per animal

HEALTH & ENVIRONMENTAL HEALTH SERVICES

ENVIRONMENTAL AUTHORITIES

Application for Environmental Authority	Environmental Protection Act 1994, s125(1)(e) Environmental Protection Regulation 2008, Schedule 10, Part 2(5)(a)	LGA 2009 s97 2(a)	\$625.00	\$645.00	each
Application to change Environmental Authority	Environmental Protection Act 1994, s132(1)(b) Environmental Protection Regulation 2008, Schedule 10, Part 2(6)	LGA 2009 s97 2(a)	\$330.00	\$339.00	each
Fee for amendment application for Environmental Authority	Environmental Protection Act 1994, s226(1)(c) Environmental Protection Regulation 2008, Schedule 10, Part 2(7)	LGA 2009 s97 2(a)	\$313.00	\$321.00	each

Name	Legislation	LGA	Year 18/19 Fee (incl. GST)	Year 19/20 Fee (incl. GST)	Unit
ENVIRONMENTAL AUTHORIT	IES [continued]				
Application to change amendment application for Environmental Authority	Environmental Protection Act 1994 s236(b) Environmental Protection Regulation 2008, Schedule 10, Part 2(8)	LGA 2009 s97 2(a)	\$324.00	\$333.00	each
Fee for amalgamation application	Environmenttal Protectio Act 1994, s246(d) Environmental Protection Regulation 2008, Schedule 10, Part 2(9)	LGA 2009 s97 2(a)	\$324.00	\$333.00	each
Fee for transfer application for Environmental Authority for a prescribed Environmentally Relevant Activity	Environmental Protection Act 1994, s253(f) Environmental Protection Regulation 2008, Schedule 10, Part 2(10)	LGA 2009 s97 2(a)	\$130.00	\$134.00	each
Fee for conversion application	Environmental Protection Act 1994, s696(b) Environmental Protection Regulation 2008, Schedule 10, Part 2(11)	LGA 2009 s97 2(a)	\$324.00	\$333.00	each
Fee for late payment of an annual fee for environmental authority	Environmental Protection Act 1994 \$580 2(a) & 3(b) Environmental Protection Regulation 2008, Schedule 10, Part 3(12)	LGA 2009 s97 2(a)	\$130.00	\$134.00	each
Assessment fee for amendment application for Environmental Authority	Environmental Protection Act 1994, s228(3) Environmental Protection Regulation 2008, Schedule 10, Part 2(7A)	LGA 2009 s97 2(a)	\$115.00	\$118.00	each

FEE FOR OBTAINING AN EXTRACT FROM THE ENVIRONMENT MANAGEMENT REGISTER OR CONTAMINATED LAND REGISTER, FOR EACH LOT TO WHICH THE EXTRACT RELATES

If the extract is obtained from the internet	Environmental Protection Act 1994, s542(3) Environmental Protection Regulation 2008, Schedule 10, Part 3(14)(a)	LGA 2009 s97 2(c)	\$51.00	\$53.00	each
Otherwise	Environmental Protection Act 1994, s542(3) Environmental Protection Regulation 2008, Schedule 10, Part 3(14)(b)	LGA 2009 s97 2(c)	\$60.00	\$62.00	each

Page 8 of 147

Name	Legislation	LGA	Year 18/19 Fee (incl. GST)	Year 19/20 Fee (incl. GST)	Unit
			(IIICI. GST)	(IIICI. GST)	
NNUAL FEE FOR ENVIRONMEN	ITAL AUTHORITIES				
Environmental Authority Annual License Fee– (Monthly Pro-rata fee applies between January-June)	Environmental Protection Act 1994, s308, Environmental Protection Regulation 2008, Part 3, s120	LGA 2009 s97 2(a)	\$383.00	\$393.00	per annun
HEALTH SEARCHES					
Non Residential: file only	Local Government Act 2009, s97	LGA 2009 s97 2(c)	\$164.00	\$169.00	each
Non Residential: inspection included – standard within 10 working days	Local Government Act 2009, s97	LGA 2009 s97 2(c)	\$505.00	\$520.00	each
Non Residential: inspection included – urgent within 5 working days	Local Government Act 2009, s97	LGA 2009 s97 2(c)	\$685.00	\$705.00	each
CARAVAN PARKS & CAMPIN	G GROUNDS				
ANAVANT ANNO G CAMII IN	o choombo				
Application fee for establishing a new caravan park/camping ground	Local Law No. 1 (Adminstration) 2011, s35	LGA 2009 s97 2(a)	\$540.00	\$555.00	each
Annual approval fee (Monthly Pro-rata fee applies between January-June)	Local Law No. 1 (Adminstration) 2011, s35	LGA 2009 s97 2(a)	\$374.00	\$384.00	each
Transfer/Minor Amendment fee for caravan park/camping ground	Local Law No. 1 (Adminstration) 2011, s35	LGA 2009 s97 2(a)	\$130.00	\$134.00	each
COMMEDIAL LISE OF BOAD	TIMEDANTVEN	DODG/GTA	NDING STA		
COMMERCIAL USE OF ROAD	-IIINEKANI VEN	DORS/S IA	INDING STA	ILLS	
Application fee for all new applications	Local Law No. 1 (Adminstration) 2011, s35	LGA 2009 s97 2(a)	\$207.00	\$213.00	each
Annual permit fee	Local Law No. 1 (Adminstration) 2011, s35	LGA 2009 s97 2(a)	\$750.00	\$770.00	per annum
Annual Permit for standing vehicle – Saturday Only – Existing only	Local Law No. 1 (Adminstration) 2011, s35	LGA 2009 s97 2(a)	\$145.00	\$149.00	per annun
Monthly permit fee – Standing Stalls Only	Local Law No. 1 (Adminstration) 2011, s35	LGA 2009 s97 2(a)	\$130.00	\$134.00	per month
Weekly permit fee – Standing Stalls Only	Local Law No. 1 (Adminstration) 2011, s35	LGA 2009 s97 2(a)	\$66.00	\$68.00	per week
FOOTPATH DINING					
Monthly pro-rata fee applies between J	lanuary - June.				
Annual Fee Zone A – Bundaberg Core Central Business District (as described in IMS document PD-7-291)	Local Law No. 1 (Adminstration) 2011, s35	LGA 2009 s97 2(a)	\$41.00	\$43.00	per chair (50% Discount applied in 2018/19)

Page 9 of 147

lame	Legislation	LGA	Year 18/19	Year 19/20	Unit
ane	Legislation	LGA	Fee (incl. GST)	Fee (incl. GST)	Onit
OOTPATH DINING [continued]	I				
Annual Fee Zone B – Bundaberg Frame, Bargara Central, Childers Central & Gin Gin Central Business District (as described in IMS Document PD-7-291)	Local Law No. 1 (Adminstration) 2011, s35	LGA 2009 s97 2(a)	\$34.00	\$35.00	per chair (50% Discount applied in 2018/19)
Balance of Regional Area outside of zones A & B	Local Law No. 1 (Adminstration) 2011, s35	LGA 2009 s97 2(a)	\$18.00	\$19.00	per chair (50% Discount applied in 2018/19)
Application Fee	Local Law No. 1 (Adminstration) 2011, s35	LGA 2009 s97 2(a)	\$0.00	\$0.00	each (fee waived for 2018/2019)
Application Fee – Existing Premise	Local Law No. 1 (Adminstration) 2011, s35	LGA 2009 s97 2(a)	\$0.00	\$0.00	each (fee waived for 2018/2019)
SOODS DISPLAYED ON FOO	TPATH OR ROADV	VAY			
Application for the actabilishment of	Local Levi No. 4	LOA 2000	¢470.00	¢404.00	ac d
Application for the establishment of display of goods on footpath (additional Approval fees payable on approval)	Local Law No. 1 (Adminstration) 2011, s35	LGA 2009 s97 2(a)	\$179.00	\$184.00	each
Annual Fee Zone A – Bundaberg Core Central Business District (as described in IMS Document PD-7-291)	Local Law No. 1 (Adminstration) 2011, s35	LGA 2009 s97 2(a)	\$85.00	\$88.00	per square metre
Annual Fee Zone B – Bundaberg Frame, Bargara Central, Childers Central & Gin Gin Central Business District (as described in IMS Document PD-7-291)	Local Law No. 1 (Adminstration) 2011, s35	LGA 2009 s97 2(a)	\$70.00	\$72.00	per square metre
Balance of Regional Area outside of zones A & B	Local Law No. 1 (Adminstration) 2011, s35	LGA 2009 s97 2(a)	\$48.00	\$50.00	per square metre
Application Fee – Existing Premise	Local Law No. 1 (Adminstration) 2011, s35	LGA 2009 s97 2(a)	\$109.00	\$112.00	each
ACCOMMODATION					
Application Fee for establishing new accommodation premises	Local Law No. 1 (Adminstration) 2011, s35	LGA 2009 s97 2(a)	\$476.00	\$488.00	each
Annual Permit Fee (Monthly Pro-rata fee applies between Jan– Jun)	Local Law No. 1 (Adminstration) 2011, s35	LGA 2009 s97 2(a)	\$274.00	\$281.00	each
Transfer fee for Shared Facility Accommodation Premises	Local Law No. 1 (Adminstration) 2011, s35	LGA 2009 s97 2(a)	\$130.00	\$134.00	each
OOD PREMISES					
Temporary Food Stall – Event (Commercial)	Food Act 2006, s31	LGA 2009 s97 2(a)	\$134.00	\$138.00	per event
Farmers Market Licence for primary producers (for a period of 7 days)	Food Act 2006, s31	LGA 2009 s97 2(a)	\$63.00	\$65.00	per event

Name	Legislation	LGA	Year 18/19 Fee (incl. GST)	Year 19/20 Fee (incl. GST)	Unit
FOOD PREMISES [continued]					
Food Licence Application – Existing Premises (including follow up inspection)	Food Act 2006, s31	LGA 2009 s97 2(a)	\$341.00	\$350.00	each
Category 1 food licence New Application (including follow up inspection)	Food Act 2006, s31	LGA 2009 s97 2(a)	\$399.00	\$409.00	each
Category 2 food licence New Application (including follow up inspection)	Food Act 2006, s31	LGA 2009 s97 2(a)	\$535.00	\$550.00	each
Category 3 food licence New Application (including follow up inspection)	Food Act 2006, s31	LGA 2009 s97 2(a)	\$685.00	\$705.00	each
Category 4 (Restricted) & Category 6 (Not For Profit) food licence New Application (including follow up inspection)	Food Act 2006, s31	LGA 2009 s97 2(a)	\$194.00	\$199.00	each
Category 1 food licence Annual Licence Fee (Monthly Pro-rata fee applies between January-June)	Food Act 2006, s31	LGA 2009 s97 2(a)	\$331.00	\$340.00	each
Category 2 food licence Annual Licence Fee (Minus 25% for 4 Star and 50% for 5 Star Rated Premise) (additional 25% for 2 Star and 100% for 0 Star) (Monthly Pro-rata fee applies between January to June)	Food Act 2006, s31	LGA 2009 s97 2(a)	\$461.00	\$473.00	each
Category 3 food licence Annual Licence Fee (minus 25% for 4 Star and 50% for 5 Star Rated Premise) (additional 25% for 2 Star and 100% for 0 Star) (Monthly Pro-rata fee applies between January to June)	Food Act 2006, s31	LGA 2009 s97 2(a)	\$560.00	\$575.00	each
Category 4 (Restricted) and Category 6 (Not for Profit) food licence Annual Licence Fee (Monthly Pro-rata fee applies between January to June)	Food Act 2006, s31	LGA 2009 s97 2(a)	\$212.00	\$218.00	each
Alteration of a Food Premise – Minor	Food Act 2006, s31	LGA 2009 s97 2(a)	\$207.00	\$213.00	each
Alteration of a Food Premise – Major	Food Act 2006, s31	LGA 2009 s97 2(a)	\$290.00	\$298.00	each
Restoration of a Licence (does not include Annual Licence Fee)	Food Act 2006, s31	LGA 2009 s97 2(a)	\$272.00	\$279.00	each
Food Safety Program Assessment Fee – New Business	Food Act 2006, s31	LGA 2009 s97 2(a)	\$760.00	\$780.00	each
Exhaust Canopy Assessment	Food Act 2006, s31	LGA 2009 s97 2(a)	\$274.00	\$281.00	each
Alteration of a Food Safety Program – Minor	Food Act 2006, s31	LGA 2009 s97 2(a)	\$112.00	\$115.00	each
Alteration of a Food Safety Program – Major	Food Act 2006, s31	LGA 2009 s97 2(a)	\$367.00	\$377.00	each
Eat Safe Reassessment Audit	Food Act 2006, s31	LGA 2009 s97 2(a)	\$273.00	\$280.00	each
Eat Safe Audit Review	Food Act 2006, s31	LGA 2009 s97 2(a)	\$141.00	\$145.00	each
Annual Temporary Food Stall Application Fee (Commercial)	Food Act 2006, s31	LGA 2009 s97 2(a)	\$103.00	\$106.00	each

Page 11 of 147

Name	Legislation	I GA	Year 18/19 Fee (incl. GST)	Fee	Unit

SKIN PENETRATION PREMISES

High Risk Licence New Application	Public Health (Infection Control for Personal Appearance Services) Act 2003, Section 9	LGA 2009 s97 2(a)	\$483.00	\$496.00	each
High Risk Licence Annual licence Fee (Monthly Pro-rata fee applies between January-June)	Public Health (Infection Control for Personal Appearance Services) Act 2003, Section 9	LGA 2009 s97 2(a)	\$298.00	\$306.00	each
High Risk License Application – Transfer of License	Public Health (Infection Control for Personal Appearance Services) Act 2003, Section 9	LGA 2009 s97 2(a)	\$144.00	\$148.00	each

REGULATED PARKING

Commercial vehicle permit for use of loading zones.	Transport Operations (Road Use Management) Act 1995 s6 Local Government Act 2009, s97 Local Law 1 – Administration, s35	LGA 2009 s97 2(a)	\$130.00	\$134.00	each
Late Payment for Parking Offences requiring Qld Department of Transport (DOT) Search	Local Law No. 1 (Adminstration) 2011, s35	LGA 2009 s97 2(a)	\$26.00	\$27.00	each

LAND PROTECTION

Charges associated with the 'Enter and Clear' process as per provisions under the Land Protection (Pest and Stock Route Management) Act 2002.

'Enter and Clear' Administration and Inspection Charge	Local Law No. 1 (Adminstration) 2011, s35	LGA 2009 s97 2(a)	\$274.00	\$281.00	each
---	---	----------------------	----------	----------	------

RELEASE OF IMPOUNDED ITEMS

Local Law No.1 (Administration) Section 37. A person may reclaim the impounded item if written application is made and proof is produced to the satisfaction that applicant is the owner and pays the prescribed fee all within 1 month (31 Days) from the impounding of the vehicle.

Release of impounded vehicle – not advertised (excluding trucks)	Transport Operations (Road Use Management) Act 1995 S66(3)(a), Local Law No. 1 – Administration, s35, s37	LGA 2009 s97 2(d)	\$283.00	\$291.00	each
Release of impounded vehicle – advertised (excluding trucks)	Transport Operations (Road Use Management) Act 1995 S66(3)(a), Local Law No. 1 – Administration, s35, s37	LGA 2009 s97 2(d)	\$555.00	\$570.00	each

Name	Legislation	LGA	Year 18/19 Fee (incl. GST)		
			(Incl. GST)	(Incl. GS1)	

RELEASE OF IMPOUNDED ITEMS [continued]

Release of impounded trucks and large vehicles	Transport Operations (Road Use Management) Act 1995 S66(3)(a), Local Law No. 1 – Administration, s35, s37	LGA 2009 s97 2(d)		By quotation	each
Items weighing greater than 1 tonne	Transport Operations (Road Use Management) Act 1995 S66(3)(a), Local Law No. 1 – Administration, s35, s37	LGA 2009 s97 2(d)	\$615.00	\$635.00	per item
Items weighing between 100 kilograms and 1 tonne	Transport Operations (Road Use Management) Act 1995 S66(3)(a), Local Law No. 1 – Administration, s35, s37	LGA 2009 s97 2(d)	\$307.00	\$315.00	per item
Items weighing under 100 kilograms	Transport Operations (Road Use Management) Act 1995 S66(3)(a), Local Law No. 1 – Administration, s35, s37	LGA 2009 s97 2(d)	\$14.00 (mini	mum amount)	per cubic metre of part thereof

MISCELLANEOUS HEALTH FEES

Application fee for General Miscellaneous Activities not described, but requiring licensing under Council Local Laws	Local Law No. 1 (Adminstration) 2011, s35	LGA 2009 s97 2(a)	\$274.00	\$281.00	each
Permit for busking on footpath	Local Law No. 1 – (Administration) 2011, s35, Local Law No. 4 – Local Government Controlled Areas Facilities & Roads, Subordinate Local Law No. 4 (Local Government Controlled Areas, Facilities and Road) 2011, Schedule 2 (s5(2)) 1(a) & 2(d)	LGA 2009 s97 2(a)	\$16.00	\$17.00	per month
Annual licence / Registration / Permit fees for General Miscellaneous Activities	Local Law No. 1 (Adminstration) 2011, s35	LGA 2009 s97 2(a)	\$274.00	\$281.00	per annum
Administration Charges relating to the clearing of overgrown allotment – plus contractor slashing fee	Local Law No. 1 (Adminstration) 2011, s35	LGA 2009 s97 2(a)	\$259.00	\$266.00	each
Late fee for overdue accounts	Local Law No. 1 (Adminstration) 2011, s35	LGA 2009 s97 2(a)	\$123.00	\$127.00	each
Alteration of Local Law approval	Local Law No. 1 (Adminstration) 2011, s35	LGA 2009 s97 2(a)	\$186.00	\$191.00	each

Name	Legislation	LGA	Year 18/19 Fee (incl. GST)	Year 19/20 Fee (incl. GST)	Unit
MISCELLANEOUS HEALTH	FEES [continued]				
Release of advertising device	Local Law No. 1 (Adminstration) 2011,	LGA 2009 s97 2(a)	\$63.00	\$65.00	per device

INFRASTRUCTURE SERVICES

ROADS & STREETS

A person wishing to use Council roads for the following activities shall make application to and seek approval from Council.

PRIVATE PIPELINE AGREEMENTS

Application Fee	Local Government Act, S75(2), Local Law No. 1 – Adminstration, s35, Subordinate Local Law No. 1.15 (Carrying Out Works on a Road or Interferring with a Road or its Operation) 2011	LGA 2009 s97 2(a)	\$484,00	\$497.00	each
Application for renewal/transfer of permit (Permit Period is 5 years)	Local Government Act, S75(2), Local Law No. 1 – Adminstration, s35, Subordinate Local Law No. 1.15 (Carrying Out Works on a Road or Interferring with a Road or its Operation) 2011	LGA 2009 s97 2(a)	\$196.00	\$201.00	each

USE OF ROADS - GRAZING OF STOCK

Application Fee	Local Government Act, S75(2), Local Law No. 1 – Administration, s35, Subordinate Local Law No. 1.15 (Carrying Out Works on a Road or Interferring with a Road or its Operation)	LGA 2009 s97 2(a)	\$160.00	\$164.00	each
Renewal of Permit (Permit period is 6 months)	Local Government Act, S75(2), Local Law No. 1 – Adminstration, s35, Subordinate Local Law No. 1.15 (Carrying Out Works on a Road or Interferring with a Road or its Operation)	LGA 2009 s97 2(a)	\$50.00	\$52.00	each

Page 14 of 147

Name Legislation		Year 18/19 Fee (incl. GST)			
------------------	--	----------------------------------	--	--	--

USE OF ROADS - DEPOSITING GOODS OR MATERIALS

Application Fee	Local Law No. 1 – Administration, s35, Transport Operation (Road Use Management) Act 1995, S66 (3)(a), Subordinate Local Law No. 1.14 (Undertaking Regulated Activities on Local Government Controlled Areas and Road) 2011	LGA 2009 s97 2(a)	\$404.00	\$415.00	each
Renewal of permit	Local Law No. 1 – Administration, s35, Transport Operation (Road Use Management) Act 1995, S66 (3)(a), Subordinate Local Law No. 1.14 (Undertaking Regulated Activities on Local Government Controlled Areas and Road) 2011	LGA 2009 s97 2(a)	\$130.00	\$134.00	each

USE OF ROADS – AGRICULTURAL PURPOSES (EXCLUDING GRAZING)

Application Fee	Local Law No. 1 – Administration, s35, Transport Operation (Road Use Management) Act 1995, S66 (3)(a), Subordinate Local Law No. 1.14 (Undertaking Regulated Activities on Local Government Controlled Areas and Road) 2011	LGA 2009 s97 2(a)	\$205.00	\$211.00	each
Renewal/Transfer of Permit (Permit period is 3 years)	Local Law No. 1 – Administration, s35, Transport Operation (Road Use Management) Act 1995, S66 (3)(a), Subordinate Local Law No. 1.14 (Undertaking Regulated Activities on Local Government Controlled Areas and Road) 2011	LGA 2009 s97 2(a)	\$103.00	\$106.00	each

GATES AND GRIDS

Application Fee	Local Law No. 1 – Administration, s35, Subordinate Local Law No. 1.16 (Gates & Grids) 2011	LGA 2009 s97 2(a)	\$160.00	\$164.00	each
-----------------	--	----------------------	----------	----------	------

Name	Legislation	LGA	Year 18/19 Fee (incl. GST)	Year 19/20 Fee (incl. GST)	Unit
GATES AND GRIDS [continued]					
2nd grid/gate with application at same time	Local Law No. 1 – Administration, s35, Subordinate Local Law No. 1.16 (Gates & Grids) 2011	LGA 2009 s97 2(a)	\$75.00 + A	Application Fee	each
3rd grid/gate with application at same time	Local Law No. 1 – Administration, s35, Subordinate Local Law No. 1.16 (Gates & Grids) 2011	LGA 2009 s97 2(a)	\$125.00 + Application Fee		each
				Last YR Fee grid/gate fee + Application Fee	
4th grid/gate with application at same time	Local Law No. 1 – Administration, s35, Subordinate Local Law No. 1.16 (Gates & Grids) 2011	LGA 2009 s97 2(a)	\$150.00 + /	Application Fee	each
				Last YR Fee & 3rd grid/gate Application Fee	
5th grid/gate with application at same time	Local Law No. 1 – Administration, s35, Subordinate Local Law No. 1.16 (Gates & Grids) 2011	LGA 2009 s97 2(a)	\$175.00 + /	Application Fee	each
				Last YR Fee 2nd, 3rd & 4th e + Application Fee	

GATES AND GRIDS RENEWAL

Renewal/Transfer of Permit (Permit period is 3 years)	Local Law No. 1 – Administration, s35, Subordinate Local Law No. 1.16 (Gates &	LGA 2009 s97 2(a)	\$75.00	\$77.00	each
	Grids) 2011				

PLUMBING COMPLIANCE - TRADE WASTE

Licences for Waste Discharge to the Sewer under "Trade Waste Policy".

Note:

No Permit Fees to apply to operations licenced under the Environmental Protection Act 1994.

continued on next page ...

Page 16 of 147

Name	Legislation	Year 18/19 Fee (incl. GST)		
		(IIICI. GG I)	(IIICI. GGT)	

PLUMBING COMPLIANCE - TRADE WASTE [continued]

Exceedance Charges	Water Supply (Safety & Reliability) Act 2008, Water Act 2000 -Part 2, Div 1 – Water	LGA 2009 s97 2(a)	\$1.85	\$1.90	per kilolitre
	Authorities				

The penalty fee is set per Kilolitre for discharge where the flow is greater than the set fee.

The charge will apply to each non-compliant parameter in addition to all other charges and will be calculated as follows:

Charge = (actual/approved)^d x charge rate (\$kg) x kg pollutant

Where:

d = a constant determined by Council
The minimum ratio for (actual/approved) is 1
Actual means the actual quantity or concentration value which has been admitted to the sewer

Approved means the sewer admission limit value or other negotiated value defined in the trade waste approval

PLUMBING COMPLIANCE – WATER

APPLICATION FOR PLUMBING AND DRAINAGE FOR PREMISES CONNECTED TO THE SEWERAGE SYSTEM

APPLICATION FOR ASSESSMENT OF PLANS FOR COMPLIANCE PERMIT, INSPECTIONS FOR DIFFERENT STAGES OR WORK AND COMPLIANCE CERTIFICATE FOR REGULATED WORK FOR PREMISES CONNECTED TO SEWERAGE

Class 1 & 1a dwelling – Septic conversion to Council sewer connection	Plumbing and Drainage Act 2002, Part 4 Compliance Assessment, Division 3 – Assessing Plans,	LGA 2009 s97 2(a)	\$423.00	\$434.00	each
Class 1 & 1a dwelling – Tank / bore conversion to Council water connection	s85 (c) Plumbing and Drainage Act 2002, Part 4 Compliance Assessment, Division 3 – Assessing Plans,	LGA 2009 s97 2(a)	\$356.00	\$365.00	each
Class 1 or 1a Dwellings – Maximum 10 fixtures – includes 4 inspections only – Normal Priority Fee	s85 (c) Plumbing and Drainage Act 2002, Part 4 Compliance Assessment, Division 3 – Assessing Plans, s85 (c)	LGA 2009 s97 2(a)	\$840.00	\$865.00	each
Class 1 or 1a Dwellings – Maximum 10 fixtures – includes 4 inspections only – Fast Track Fee (5 days)	Plumbing and Drainage Act 2002, Part 4 Compliance Assessment, Division 3 – Assessing Plans, s85 (c)	LGA 2009 s97 2(a)	\$1,090.00	\$1,120.00	each
Each additional fixture – Normal Priority Fee	Plumbing and Drainage Act 2002, Part 4 Compliance Assessment, Division 3 – Assessing Plans, s85 (c)	LGA 2009 s97 2(a)	\$42.00	\$43.05	each

APPLICATION FOR ASSESSMENT OF PLANS FOR COMPLIANCE PERMIT, INSPECTIONS FOR DIFFERENT STAGES OR WORK AND COMPLIANCE CERTIFICATE FOR REGULATED WORK FOR PREMISES CONNECTED TO SEWERAGE [continued]

Each additional fixture – Fast Track Fee (5 days)	Plumbing and Drainage Act 2002, Part 4 Compliance Assessment, Division 3 – Assessing Plans, s85 (c)	LGA 2009 s97 2(a)	\$53.00	\$55.00	each
Class 1 & 1a dwellings, sheds, ensuites, application for the installation of 1 fixture only or applications for one stage of work only (e.g. under slab drainage only, sink, basin) – Normal Priority Fee	Plumbing and Drainage Act 2002, Part 4 Compliance Assessment, Division 3 – Assessing Plans, s85 (c)	LGA 2009 s97 2(a)	\$420.00	\$316.00	each
Class 1 & 1a dwellings, sheds, ensuites, application for the installation of 1 fixture only or applications for one stage of work only (e.g. under slab drainage only, sink, basin) – Fast Track Pipeline Fee (5 days)	Plumbing and Drainage Act 2002, Part 4 Compliance Assessment, Division 3 – Assessing Plans, s85 (c)	LGA 2009 s97 2(a)	\$547.00	\$445.70	each

MINOR INSTALLATIONS (MORE THAN 1 FIXTURE MAXIMUM 3 FIXTURES) E.G. ENSUITES, SHED WITH SHOWER, TOILET, BASIN) OR CLASS 1A ALTERATIONS/ADDITIONS

Normal Priority Fee – Includes 4 Inspections Only	Plumbing and Drainage Act 2002, Part 4 Compliance Assessment, Division 3 – Assessing Plans, s85 (c)	LGA 2009 s97 2(a)	\$620.00	\$640.00	each
Fast Track Fee (5 days) – Includes 4 Inspections Only	Plumbing and Drainage Act 2002, Part 4 Compliance Assessment, Division 3 – Assessing Plans, s85 (c)	LGA 2009 s97 2(a)	\$805.00	\$830.00	each

APPLICATION FOR ASSESSMENT OF AMENDED PLANS FOR AMENDED COMPLIANCE PERMIT (CLASS 1 TO 10)

Normal Priority Fee	Plumbing and Drainage Act 2002, Part 4 Compliance Assessment, Division 3 – Assessing Plans, s85 (c)	LGA 2009 s97 2(a)	\$234.00	\$240.00	each
Fast Track Fee (5 days)	Plumbing and Drainage Act 2002, Part 4 Compliance Assessment, Division 3 – Assessing Plans, s85 (c)	LGA 2009 s97 2(a)	\$304.00	\$312.00	each

Page 18 of 147

Name	Legislation	LGA	Year 18/19 Fee (incl. GST)	Fee	Unit
			(IIICI. GS I)	(IIICI. GST)	

APPLICATION FOR ASSESSMENT OF AMENDED PLANS FOR AMENDED COMPLIANCE PERMIT (CLASS 2 TO 9)

Normal Priority Fee	Plumbing and Drainage Act 2002, Part 4 Compliance Assessment, Division 3 – Assessing Plans, s85 (c)	LGA 2009 s97 2(a)	\$294.00	\$302.00	each
Fast Track Fee (5 days)	Plumbing and Drainage Act 2002, Part 4 Compliance Assessment, Division 3 – Assessing Plans, s85 (c)	LGA 2009 s97 2(a)	\$381.00	\$391.00	each

ADDITIONAL INSPECTIONS FOR WORK ASSOCIATED WITH PLUMBING AND DRAINAGE INSTALLATION (CLASS 1 TO 10)

Fee Plumbing and LGA 2009 \$164.0 Drainage Act 2002, s97 2(a) Part 4 Compliance Assessment, Division 3 – Assessing Plans, s85 (c)	0 \$169.00 each
--	-----------------

RE-INSPECTION (AS A RESULT OF NON COMPLIANCE ON ASSESS WORK) (CLASS 1-10 BUILDINGS)

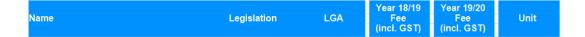
Fee Plumbing and LGA 2009 Drainage Act 2002, s97 2(a) Part 4 Compliance Assessment, Division 3 – Assessing Plans, s85 (c)	\$239.00	\$245.00	each
--	----------	----------	------

APPLICATION FOR ASSESSMENT FOR COMPLIANCE PERMIT FOR PLUMBING AND DRAINAGE FOR PREMISES OTHER THAN A SOLE OCCUPANCY DWELLING (INCLUDING UP TO 10 FIXTURES) CLASS 2 TO 9 BUILDINGS (E.G. UNITS, AMENITY BUILDINGS, INDUSTRIAL, COMMERCIAL BUILDING, PROCESSING PLANTS/FACTORIES ETC

Class 2 to 9 building – Septic conversion to Council sewer connection	Plumbing and Drainage Act 2002, Part 4 Compliance Assessment, Division 3 – Assessing Plans, s85 (c)	LGA 2009 s97 2(a)	\$587.00	\$601.70	each
Class 2 to 9 building – Tank / bore conversion to Council water connection	Plumbing and Drainage Act 2002, Part 4 Compliance Assessment, Division 3 – Assessing Plans, s85 (c)	LGA 2009 s97 2(a)	\$420.00	\$431.00	each
Installation of grease trap – Includes 1 inspection only	Plumbing and Drainage Act 2002, Part 4 Compliance Assessment, Division 3 – Assessing Plans, s85 (c)	LGA 2009 s97 2(a)	\$680.00	\$700.00	each

continued on next page ...

Page 19 of 147



APPLICATION FOR ASSESSMENT FOR COMPLIANCE PERMIT FOR PLUMBING AND DRAINAGE FOR PREMISES OTHER THAN A SOLE OCCUPANCY DWELLING (INCLUDING UP TO 10 FIXTURES) CLASS 2 TO 9 BUILDINGS (E.G. UNITS, AMENITY BUILDINGS, INDUSTRIAL, COMMERCIAL BUILDING, PROCESSING PLANTS/FACTORIES ETC [continued]

Plumbing and Drainage Act 2002, Part 4 Compliance Assessment, Division 3 – Assessing Plans, s85 (c)	LGA 2009 s97 2(a)	\$1,030.00	\$1,060.00	each
Plumbing and Drainage Act 2002, Part 4 Compliance Assessment, Division 3 – Assessing Plans, s85 (c)	LGA 2009 s97 2(a)	\$1,335.00	\$1,370.00	each
Plumbing and Drainage Act 2002, Part 4 Compliance Assessment, Division 3 – Assessing Plans, s85 (c)	LGA 2009 s97 2(a)	\$43.00	\$45.00	each
Plumbing and Drainage Act 2002, Part 4 Compliance Assessment, Division 3 – Assessing Plans, s85 (c)	LGA 2009 s97 2(a)	\$54.00	\$56.00	each
Plumbing and Drainage Act 2002, Part 4 Compliance Assessment, Division 3 – Assessing Plans, s85 (c)	LGA 2009 s97 2(a)	\$610.00	\$630.00	each
Plumbing and Drainage Act 2002, Part 4 Compliance Assessment, Division 3 – Assessing Plans, s85 (c)	LGA 2009 s97 2(a)	\$790.00	\$810.00	each
	Drainage Act 2002, Part 4 Compliance Assessment, Division 3 – Assessing Plans, s85 (c) Plumbing and Drainage Act 2002, Part 4 Compliance Assessment, Division 3 – Assessing Plans, s85 (c) Plumbing and Drainage Act 2002, Part 4 Compliance Assessment, Division 3 – Assessing Plans, s85 (c) Plumbing and Drainage Act 2002, Part 4 Compliance Assessment, Division 3 – Assessing Plans, s85 (c) Plumbing and Drainage Act 2002, Part 4 Compliance Assessment, Division 3 – Assessing Plans, s85 (c) Plumbing and Drainage Act 2002, Part 4 Compliance Assessment, Division 3 – Assessing Plans, s85 (c) Plumbing and Drainage Act 2002, Part 4 Compliance Assessment, Division 3 – Assessing Plans, s85 (c)	Drainage Act 2002, Part 4 Compliance Assessment, Division 3 – Assessing Plans, s85 (c) Plumbing and Drainage Act 2002, Part 4 Compliance Assessment, Division 3 – Assessing Plans, s85 (c) Plumbing and Drainage Act 2002, Part 4 Compliance Assessment, Division 3 – Assessing Plans, s85 (c) Plumbing and Drainage Act 2002, Part 4 Compliance Assessment, Division 3 – Assessing Plans, s85 (c) Plumbing and Drainage Act 2002, Part 4 Compliance Assessment, Division 3 – Assessing Plans, s85 (c) Plumbing and Drainage Act 2002, Part 4 Compliance Assessment, Division 3 – Assessing Plans, s85 (c) Plumbing and Drainage Act 2002, Part 4 Compliance Assessment, Division 3 – Assessing Plans, s85 (c)	Drainage Act 2002, Part 4 Compliance Assessment, Division 3 – Assessing Plans, s85 (c) Plumbing and Drainage Act 2002, Part 4 Compliance Assessment, Division 3 – Assessing Plans, s85 (c) Plumbing and Drainage Act 2002, Part 4 Compliance Assessment, Division 3 – Assessing Plans, s85 (c) Plumbing and Drainage Act 2002, Part 4 Compliance Assessment, Division 3 – Assessing Plans, s85 (c) Plumbing and Drainage Act 2002, Part 4 Compliance Assessment, Division 3 – Assessing Plans, s85 (c) Plumbing and Drainage Act 2002, Part 4 Compliance Assessment, Division 3 – Assessing Plans, s85 (c) Plumbing and Drainage Act 2002, Part 4 Compliance Assessment, Division 3 – Assessing Plans, s85 (c) Plumbing and Drainage Act 2002, Part 4 Compliance Assessment, Division 3 – Assessing Plans, s85 (c)	Drainage Act 2002, Part 4 Compliance Assessment, Division 3 – Assessing Plans, s85 (c) LGA 2009 \$1,335.00 \$1,370.00 Plumbing and Drainage Act 2002, Part 4 Compliance Assessment, Division 3 – Assessing Plans, s85 (c) LGA 2009 \$97 2(a) \$43.00 \$45.00 Plumbing and Drainage Act 2002, Part 4 Compliance Assessment, Division 3 – Assessing Plans, s85 (c) LGA 2009 \$97 2(a) \$56.00 Plumbing and Drainage Act 2002, Part 4 Compliance Assessment, Division 3 – Assessing Plans, s85 (c) LGA 2009 \$97 2(a) \$56.00 Plumbing and Drainage Act 2002, Part 4 Compliance Assessment, Division 3 – Assessing Plans, s85 (c) LGA 2009 \$97 2(a) \$610.00 \$630.00 Plumbing and Drainage Act 2002, Part 4 Compliance Assessment, Division 3 – Assessing Plans, s85 (c) LGA 2009 \$97 2(a) \$790.00 \$810.00 Assessing Plans, assessment, Division 3 – Assessing Plans,

CONNECTION OF RAIN WATER TANKS TO PLUMBING FIXTURES OR INTER-CONNECTION OF THE TANK WATER SUPPLY WITH THE WATER SERVICES FROM THE RETICULATED TOWN WATER SUPPLY (EXISTING)

Fee Plumbing and LGA 2009 Drainage Act 2002, s97 2(a) Part 4 Compliance Assessment, Division 3 – Assessing Plans, s85 (c)	\$356.00	\$365.00	each
--	----------	----------	------

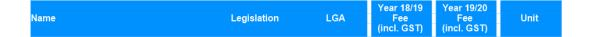
Page 20 of 147



APPLICATION FOR PLUMBING AND DRAINAGE AND THE ON-SITE SEWERAGE FACILITY

APPLICATION FOR ASSESSMENT OF PLANS FOR COMPLIANCE PERMIT, INSPECTIONS FOR DIFFERENT STAGES OF WORK AND COMPLIANCE CERTIFICATE FOR REGULATED PLUMBING, DRAINAGE AND ON-SITE SEWERAGE FACILITY WORK FOR PREMISES IN UNSEWERED AREAS

Installation (minimum of 4 fixtures – maximum of 10 fixtures) to existing on-site sewerage facility	Plumbing and Drainage Act 2002, Part 4 Compliance Assessment, Division 3 – Assessing Plans, s85 (c)	LGA 2009 s97 2(a)	\$915.00	\$940.00	each
Class 1 or 1a dwelling (maximum 10 fixtures) – Includes 5 Inspections only – Normal Priority Fee	Plumbing and Drainage Act 2002, Part 4 Compliance Assessment, Division 3 – Assessing Plans, s85 (c)	LGA 2009 s97 2(a)	\$1,250.00	\$1,285.00	each
Class 1 or 1a dwelling (maximum 10 fixtures) – Includes 5 Inspections only – Fast Track Fee (5 days)	Plumbing and Drainage Act 2002, Part 4 Compliance Assessment, Division 3 – Assessing Plans, s85 (c)	LGA 2009 s97 2(a)	\$1,625.00	\$1,670.00	each
Each additional fixture – Normal Priority Fee	Plumbing and Drainage Act 2002, Part 4 Compliance Assessment, Division 3 – Assessing Plans, s85 (c)	LGA 2009 s97 2(a)	\$43.00	\$45.00	each
Each additional fixture – Fast Track Fee (5 days)	Plumbing and Drainage Act 2002, Part 4 Compliance Assessment, Division 3 – Assessing Plans, s85 (c)	LGA 2009 s97 2(a)	\$54.00	\$56.00	each
Class 1 & 1a dwellings, sheds, ensuites, application for the installation of 1 fixture only or application for one stage of work only (e.g. under slab drainage only, sink, basin) – Normal Priority Fee	Plumbing and Drainage Act 2002, Part 4 Compliance Assessment, Division 3 – Assessing Plans, s85 (c)	LGA 2009 s97 2(a)	\$525.00	\$319.00	each
Class 1 & 1a dwellings, sheds, ensuites, application for the installation of 1 fixture only or application for one stage of work only (e.g. under slab drainage only, sink, basin) – Fast Track Fee (5 days)	Plumbing and Drainage Act 2002, Part 4 Compliance Assessment, Division 3 – Assessing Plans, s85 (c)	LGA 2009 s97 2(a)	\$685.00	\$485.00	each
Small installations (maximum of 3 fixtures) (e.g. ensuites, sheds with shower, toilet, basin) or Class 1a Alterations/Additions and a new or amended on site sewerage facility installation – Includes 5 Inspections only – Normal Priority Fee	Plumbing and Drainage Act 2002, Part 4 Compliance Assessment, Division 3 – Assessing Plans, s85 (c)	LGA 2009 s97 2(a)	\$1,180.00	\$1,210.00	each
Small installations (maximum of 3 fixtures) (e.g. ensuites, sheds with shower, toilet, basin) or Class 1a Alterations/Additions and a new or amended on site sewerage facility installation – Includes 5 Inspections only – Fast Track Fee (5 days)	Plumbing and Drainage Act 2002, Part 4 Compliance Assessment, Division 3 – Assessing Plans, s85 (c)	LGA 2009 s97 2(a)	\$1,535.00	\$1,575.00	each



APPLICATION FOR ASSESSMENT OF PLANS FOR COMPLIANCE PERMIT, INSPECTIONS FOR DIFFERENT STAGES OF WORK AND COMPLIANCE CERTIFICATE FOR REGULATED PLUMBING, DRAINAGE AND ON-SITE SEWERAGE FACILITY WORK FOR PREMISES IN UNSEWERED AREAS [continued]

Installation (maximum of 3 fixtures) (e.g. ensuites, shed with shower, toilet, basin) or Class 1a Alterations, Additions to the existing on site sewerage facility of Class 1a new dwelling – Includes 4 Inspections only – Normal Priority Fee	Plumbing and Drainage Act 2002, Part 4 Compliance Assessment, Division 3 – Assessing Plans, s85 (c)	LGA 2009 s97 2(a)	\$935.00	\$905.00	each
Installation (maximum of 3 fixtures) (e.g. ensuites, shed with shower, toilet, basin) or Class 1a Alterations, Additions to the existing on site sewerage facility of Class 1a new dwelling – Includes 4 Inspections only – Fast Track Fee (5 days)	Plumbing and Drainage Act 2002, Part 4 Compliance Assessment, Division 3 – Assessing Plans, s85 (c)	LGA 2009 s97 2(a)	\$1,215.00	\$1,190.00	each
Application to build, amend, alter or change an on site sewerage facility and includes any alterations to drainage to the on-site sewerage facility – Normal Priority Fee	Plumbing and Drainage Act 2002, Part 4 Compliance Assessment, Division 3 – Assessing Plans, s85 (c)	LGA 2009 s97 2(a)	\$715.00	\$735.00	each
Application to build, amend, alter or change an on site sewerage facility and includes any alterations to drainage to the on-site sewerage facility – Fast Track Fee (5 days)	Plumbing and Drainage Act 2002, Part 4 Compliance Assessment, Division 3 – Assessing Plans, s85 (c)	LGA 2009 s97 2(a)	\$930.00	\$955.00	each
Assessment of amended design for the plumbing, drainage and/or on site sewerage facility for amended compliance permit (note: new installation) – Normal Priority Fee	Plumbing and Drainage Act 2002, Part 4 Compliance Assessment, Division 3 – Assessing Plans, s85 (c)	LGA 2009 s97 2(a)	\$234.00	\$240.00	each
Assessment of amended design for the plumbing, drainage and/or on site sewerage facility for amended compliance permit (note: new installation) – Fast Track Fee (5 days)	Plumbing and Drainage Act 2002, Part 4 Compliance Assessment, Division 3 – Assessing Plans, s85 (c)	LGA 2009 s97 2(a)	\$304.00	\$312.00	each
Application for assessment for a compliance permit to disconnect and remove an on-site sewerage facility – Normal Priority Fee	Plumbing and Drainage Act 2002, Part 4 Compliance Assessment, Division 3 – Assessing Plans, s85 (c)	LGA 2009 s97 2(a)	\$467.00	\$479.00	each
Application for assessment for a compliance permit to disconnect and remove an on-site sewerage facility – Fast Track Fee (5 days)	Plumbing and Drainage Act 2002, Part 4 Compliance Assessment, Division 3 – Assessing Plans, s85 (c)	LGA 2009 s97 2(a)	\$610.00	\$630.00	each
Additional inspection for work associated with plumbing and drainage and on-site sewerage facility installations – Normal Priority	Plumbing and Drainage Act 2002, Part 4 Compliance Assessment, Division 3 – Assessing Plans, s85 (c)	LGA 2009 s97 2(a)	\$246.00	\$253.00	each



APPLICATION FOR ASSESSMENT OF PLANS FOR COMPLIANCE PERMIT, INSPECTIONS FOR DIFFERENT STAGES OF WORK AND COMPLIANCE CERTIFICATE FOR REGULATED PLUMBING, DRAINAGE AND ON-SITE SEWERAGE FACILITY WORK FOR PREMISES IN UNSEWERED AREAS [continued]

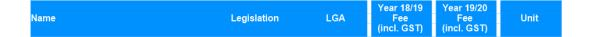
Additional inspection for work associated with plumbing and drainage and on-site sewerage facility installations – Fast Track Fee	Plumbing and Drainage Act 2002, Part 4 Compliance Assessment, Division 3 – Assessing Plans,	LGA 2009 s97 2(a)	\$320.00	\$328.00	each
	s85 (c)				

RE-INSPECTION (AS A RESULT OF NON-COMPLIANCE ON ASSESSABLE WORK)

Fee	Plumbing and Drainage Act 2002, Part 4 Compliance Assessment, Division	LGA 2009 s97 2(a)	\$356.00	\$365.00	each
	3 – Assessing Plans, s85 (c)				

APPLICATION FOR ASSESSMENT FOR COMPLIANCE PERMIT FOR PLUMBING AND DRAINAGE AND THE ON-SITE SEWERAGE FACILITY FOR PREMISES OTHER THAN A SOLE OCCUPANCY DWELLING (INCLUDING UP TO 10 FIXTURES) CLASS 2 TO 9 BUILDINGS (E.G. UNITS, AMENITY BUILDINGS, INDUSTRIAL, COMMERCIAL BUILDINGS, PROCESSING PLANTS/FACTORIES ETC)

Up to 10 fixtures per building or two units – Includes 6 Inspections only – Normal Priority Fee	Plumbing and Drainage Act 2002, Part 4 Compliance Assessment, Division 3 – Assessing Plans, s85 (c)	LGA 2009 s97 2(a)	\$1,170.00	\$1,200.00	each
Up to 10 fixtures per building or two units – Includes 6 Inspections only – Fast Track Fee (5 days)	Plumbing and Drainage Act 2002, Part 4 Compliance Assessment, Division 3 – Assessing Plans, s85 (c)	LGA 2009 s97 2(a)	\$1,515.00	\$1,555.00	each
Over 10 fixtures per building or two units (per each additional fixture) – Normal Priority Fee	Plumbing and Drainage Act 2002, Part 4 Compliance Assessment, Division 3 – Assessing Plans, s85 (c)	LGA 2009 s97 2(a)	\$60.00	\$62.00	each
Over 10 fixtures per building or two units (per each additional fixture) – Fast Track Fee (5 days)	Plumbing and Drainage Act 2002, Part 4 Compliance Assessment, Division 3 – Assessing Plans, s85 (c)	LGA 2009 s97 2(a)	\$77.00	\$79.00	each
Minor installations (Maximum 3 fixtures) – Normal Priority Fee	Plumbing and Drainage Act 2002, Part 4 Compliance Assessment, Division 3 – Assessing Plans, s85 (c)	LGA 2009 s97 2(a)	\$680.00	\$700.00	each



APPLICATION FOR ASSESSMENT FOR COMPLIANCE PERMIT FOR PLUMBING AND DRAINAGE AND THE ON-SITE SEWERAGE FACILITY FOR PREMISES OTHER THAN A SOLE OCCUPANCY DWELLING (INCLUDING UP TO 10 FIXTURES) CLASS 2 TO 9 BUILDINGS (E.G. UNITS, AMENITY BUILDINGS, INDUSTRIAL, COMMERCIAL BUILDINGS, PROCESSING PLANTS/FACTORIES ETC) [continued]

Minor installations (Maximum 3 fixtures) – Fast Track (5 days)	Plumbing and Drainage Act 2002, Part 4 Compliance Assessment, Division 3 – Assessing Plans,	LGA 2009 s97 2(a)	\$880.00	\$905.00	each
	s85 (c)				

ADMINISTRATION FEE FOR FINAL INSPECTION ON APPLICATIONS MORE THAN 2 YEARS OLD WHEN WORK HAS STARTED AND INSPECTIONS RECORDED

Fee	Plumbing and Drainage Act 2002, Part 4 Compliance Assessment, Division 3 – Assessing Plans,	LGA 2009 s97 2(a)	\$95.00	\$98.00	each
	s85 (c)				

REFUND OF FEES FOR APPLICATIONS WITHDRAWN

Refunds will only be considered following the receipt of written advice from the applicant requesting withdrawal of the application and a refund of fees

Council will consider the application and if it decides to make a refund, the maximum refund to be made shall be 50% of the application fee	Plumbing and Drainage Act 2002, Part 4 Compliance Assessment, Division 3 – Assessing Plans,	LGA 2009 s97 2(a)	50%	each
	s85 (c)			

APPLICATION FOR COMPLIANCE ASSESSMENT & INSPECTION OF GROUP PROPERTY MAINS

This fee consists of the "Application for Assessment" fee and the relevant 'Inspection' fee based on the length of each main being installed.

Application for Assessment	Plumbing and Drainage Act 2002, Part 4 Compliance Assessment, Division 3 – Assessing Plans, s85 (c)	LGA 2009 s97 2(a)	\$223.00	\$229.00	each
Inspection of Water/Fire Mains	Plumbing and Drainage Act 2002, Part 4 Compliance Assessment, Division 3 – Assessing Plans, s85 (c)	LGA 2009 s97 2(a)	\$9.60	\$9.90	per metre
Inspection of Sewer Mains	Plumbing and Drainage Act 2002, Part 4 Compliance Assessment, Division 3 – Assessing Plans, s85 (c)	LGA 2009 s97 2(a)	\$16.00	\$17.00	per metre

Page 24 of 147

Name	Legislation	LGA	Year 18/19 Fee (incl. GST)	Year 19/20 Fee (incl. GST)	Unit
GREY WATER REUSE SYSTEMS	IN SEWERED ARE	AS			
Applications to build, amend, alter or change an on-site sewerage facility including any alterations to drainage to on-site sewerage facility in sewered areas (grey water systems)	Plumbing and Drainage Act 2002, Part 4 Compliance Assessment, Division 3 – Assessing Plans, s85 (c)	LGA 2009 s97 2(a)	\$715.00	\$735.00	each

PLANNING & DEVELOPMENT

APPLICATION FOR MATERIAL CHANGE OF USE

Note: Pursuant to section 109(b)of the Planning Act 2016, a fee included in this section can only be reduced in the circumstances prescribed by the Planning Regulation 2016 - see below

RESIDENTIAL ACTIVITIES

CARETAKER'S ACCOMMODATION

		_			
Code Assessment	Planning Act 2016, Chapter 3 Development assessment, Part 2 – Development applications, Division 2 – making or changing applications s51 (1) (b)	LGA 2009 s97 2(a)	\$1,935.00	\$1,985.00	each
Impact Assessment	Planning Act 2016, Chapter 3 Development assessment, Part 2 – Development applications, Division 2 – making or changing applications s51 (1) (b)	LGA 2009 s97 2(a)	\$2,610.00	\$2,680.00	each

COMMUNITY RESIDENCE, DWELLING HOUSE, DWELLING UNIT, SECONDARY DWELLING

Code Assessment	Planning Act 2016, Chapter 3 Development assessment, Part 2 – Development applications, Division 2 – making or changing applications s51 (1) (b) (ii)	LGA 2009 s97 2(a)	\$1,285.00	\$1,320.00	each
Impact Assessment	Planning Act 2016, Chapter 3 Development assessment, Part 2 – Development applications, Division 2 – making or changing applications s51 (1) (b) (ii)	LGA 2009 s97 2(a)	\$1,730.00	\$1,775.00	each

Page 25 of 147

Name	Legislation	LGA	Year 18/19 Fee (incl. GST)	Year 19/20 Fee (incl. GST)	Unit
DUAL OCCUPANCY					
Code Assessment	Planning Act 2016, Chapter 3 Development assessment, Part 2 — Development applications, Division 2 — making or changing applications s51 (1) (b)	LGA 2009 s97 2(a)	\$2,830.00	\$2,905.00	each
Impact Assessment	Planning Act 2016, Chapter 3 Development assessment, Part 2 – Development applications, Division 2 – making or changing applications s51 (1) (b)	LGA 2009 s97 2(a)	\$3,820.00	\$3,920.00	each
HOME BASED BUSINESS					
Code Assessment	Planning Act 2016, Chapter 3 Development assessment, Part 2 – Development applications, Division 2 – making or changing applications s51 (1) (b)	LGA 2009 s97 2(a)	\$2,540.00	\$2,605.00	each
Impact Assessment	Planning Act 2016, Chapter 3 Development assessment, Part 2 — Development applications, Division 2 — making or changing applications s51 (1) (b) (ii)	LGA 2009 s97 2(a)	\$3,430.00	\$3,520.00	each

$\begin{tabular}{ll} \textbf{MULTIPLE DWELLING}, \textbf{RELOCATABLE HOME PARK}, \textbf{RESIDENTIAL CARE FACILITY}, \textbf{RETIREMENT FACILITY} \\ \end{tabular}$

Code Assessment	Planning Act 2016, Chapter 3 Development assessment, Part 2 – Development applications, Division 2 – making or changing applications s51 (1) (b) (ii)	LGA 2009 s97 2(a)	\$6,360.00	\$6,520.00	each
Plus per each dwelling unit, independent living unit and manager's residence	Planning Act 2016, Chapter 3 Development assessment, Part 2 – Development applications, Division 2 – making or changing applications s51 (1) (b) (ii)	LGA 2009 s97 2(a)	\$143.00	\$147.00	each



MULTIPLE DWELLING, RELOCATABLE HOME PARK, RESIDENTIAL CARE FACILITY, RETIREMENT FACILITY [continued]

Impact Assessment	Planning Act 2016, Chapter 3 Development assessment, Part 2 – Development applications, Division 2 – making or changing applications s51 (1) (b) (ii)	LGA 2009 s97 2(a)	\$8,585.00	\$8,800.00	each
Plus per each dwelling unit, independent living unit and manager's residence	Planning Act 2016, Chapter 3 Development assessment, Part 2 – Development applications, Division 2 – making or changing applications s51 (1) (b) (ii)	LGA 2009 s97 2(a)	\$191.00	\$196.00	each

NON-RESIDENT WORKFORCE ACCOMMODATION, ROOMING ACCOMMODATION AND SHORT-TERM ACCOMMODATION

Code Assessment	Planning Act 2016, Chapter 3 Development assessment, Part 2 – Development applications, Division 2 – making or changing applications s51 (1) (b)	LGA 2009 s97 2(a)	\$2,830.00	\$2,905.00	each
Plus per each unit/bed/site	Planning Act 2016, Chapter 3 Development assessment, Part 2 – Development applications, Division 2 – making or changing applications s51 (1) (b)	LGA 2009 s97 2(a)	\$71.00	\$73.00	each
Impact Assessment	Planning Act 2016, Chapter 3 Development assessment, Part 2 — Development applications, Division 2 — making or changing applications s51 (1) (b)	LGA 2009 s97 2(a)	\$3,820.00	\$3,920.00	each
Plus per each unit/bed/site	Planning Act 2016, Chapter 3 Development assessment, Part 2 – Development applications, Division 2 – making or changing applications s51 (1) (b)	LGA 2009 s97 2(a)	\$96.00	\$99.00	each

Page 27 of 147

Name Legislation LGA	Year 18/19	Fee Unit
----------------------	---	----------

RURAL WORKERS ACCOMMODATION

Code Assessment	Planning Act 2016, Chapter 3 Development assessment, Part 2 — Development applications, Division 2 — making or changing applications s51 (1) (b)	LGA 2009 s97 2(a)	\$4,240.00	\$4,350.00	each
Impact Assessment	Planning Act 2016, Chapter 3 Development assessment, Part 2 – Development applications, Division 2 – making or changing applications s51 (1) (b)	LGA 2009 s97 2(a)	\$5,725.00	\$5,870.00	each

NATURE-BASED TOURISM, RESORT COMPLEX

Code Assessment	Planning Act 2016, Chapter 3 Development assessment, Part 2 – Development applications, Division 2 – making or changing applications 551 (1) (b)	LGA 2009 s97 2(a)	\$6,360.00	\$6,520.00	each
Plus per each unit/bed/site	Planning Act 2016, Chapter 3 Development assessment, Part 2 – Development applications, Division 2 – making or changing applications s51 (1) (b)	LGA 2009 s97 2(a)	\$143.00	\$147.00	each
Impact Assessment	Planning Act 2016, Chapter 3 Development assessment, Part 2 – Development applications, Division 2 – making or changing applications s51 (1) (b)	LGA 2009 s97 2(a)	\$8,585.00	\$8,800.00	each
Plus per each unit/bed/site	Planning Act 2016, Chapter 3 Development assessment, Part 2 – Development applications, Division 2 – making or changing applications s51 (1) (b)	LGA 2009 s97 2(a)	\$191.00	\$196.00	each

Page 28 of 147

Name	Legislation	LGA	Year 18/19 Fee (incl. GST)	Year 19/20 Fee (incl. GST)	Unit
TOURIST PARK					
Code Assessment	Planning Act 2016, Chapter 3 Development assessment, Part 2 – Development applications, Division 2 – making or changing applications s51 (1) (b) (ii)	LGA 2009 s97 2(a)	\$6,355.00	\$6,515.00	each
Impact Assessment	Planning Act 2016, Chapter 3 Development assessment, Part 2 – Development applications, Division 2 – making or changing applications s51 (1) (b)	LGA 2009 s97 2(a)	\$8,580.00	\$8,795.00	each

BUSINESS ACTIVITIES

ADULT STORE, BAR, FOOD AND DRINK OUTLET, HARDWARE AND TRADE SUPPLIES, OFFICE, SHOP, SHOPPING CENTRE, SHOWROOM, VETERINARY SERVICES

1M2 TO 500M2 GROSS FLOOR AREA

Code Assessment	Planning Act 2016, Chapter 3 Development assessment, Part 2 – Development applications, Division 2 – making or changing applications s51 (1) (b)	LGA 2009 s97 2(a)	\$6,360.00	\$6,520.00	each
Impact Assessment	Planning Act 2016, Chapter 3 Development assessment, Part 2 – Development applications, Division 2 – making or changing applications s51 (1) (b) (ii)	LGA 2009 s97 2(a)	\$8,585.00	\$8,800.00	each

501M2 TO 1,500M2 GROSS FLOOR AREA

Code Assessment	Planning Act 2016, Chapter 3 Development assessment, Part 2 – Development applications, Division 2 – making or changing applications s51 (1) (b)	LGA 2009 s97 2(a)	\$8,475.00	\$8,690.00	each
-----------------	---	----------------------	------------	------------	------

Name	Legislation	LGA	Year 18/19 Fee (incl. GST)	Year 19/20 Fee (incl. GST)	Unit
501M2 TO 1,500M2 GROSS	S FLOOR AREA [continued]				
Impact Assessment	Planning Act 2016, Chapter 3 Development assessment, Part 2 – Development applications, Division 2 – making or changing applications s51 (1) (b)	LGA 2009 s97 2(a)	\$11,445.00	\$11,735.00	each

1,501M2 TO 3,500M2 GROSS FLOOR AREA

Code Assessment	Planning Act 2016, Chapter 3 Development assessment, Part 2 — Development applications, Division 2 — making or changing applications s51 (1) (b)	LGA 2009 s97 2(a)	\$11,295.00	\$11,580.00	each
Impact Assessment	Planning Act 2016, Chapter 3 Development assessment, Part 2 – Development applications, Division 2 – making or changing applications s51 (1) (b)	LGA 2009 s97 2(a)	\$15,245.00	\$15,630.00	each

3,501M2 TO 10,000M2 GROSS FLOOR AREA

Code Assessment	Planning Act 2016, Chapter 3 Development assessment, Part 2 – Development applications, Division 2 – making or changing applications s51 (1) (b) (ii)	LGA 2009 s97 2(a)	\$16,940.00	\$17,365.00	each
Impact Assessment	Planning Act 2016, Chapter 3 Development assessment, Part 2 — Development applications, Division 2 — making or changing applications s51 (1) (b)	LGA 2009 s97 2(a)	\$22,865.00	\$23,440.00	each

Page 30 of 147

lame Legislation LGA	Year 18/19 Fee (incl. GST)	Fee	Unit	
----------------------	----------------------------------	-----	------	--

10,001M2 OR GREATER GROSS FLOOR AREA

Code Assessment	Planning Act 2016, Chapter 3 Development assessment, Part 2 — Development applications, Division 2 — making or changing applications s51 (1) (b)	LGA 2009 s97 2(a)	\$17,975.00	\$18,425.00	each
Plus per each square metre of gross floor area above 10,000	Planning Act 2016, Chapter 3 Development assessment, Part 2 – Development applications, Division 2 – making or changing applications s51 (1) (b)	LGA 2009 s97 2(a)	\$1.60	\$1.70	each
Impact Assessment	Planning Act 2016, Chapter 3 Development assessment, Part 2 – Development applications, Division 2 – making or changing applications s51 (1) (b)	LGA 2009 s97 2(a)	\$24,265.00	\$24,875.00	each
Plus per each square metre of gross floor area above 10,000	Planning Act 2016, Chapter 3 Development assessment, Part 2 — Development applications, Division 2 — making or changing applications s51 (1) (b)	LGA 2009 s97 2(a)	\$2.10	\$2.20	each

$\begin{array}{lll} \textbf{AGRICULTURAL SUPPLIES STORE, CAR WASH, GARDEN CENTRE, MARKET, OUTDOOR SALES,} \\ \textbf{SERVICE STATION} \end{array}$

Code Assessment	Planning Act 2016, Chapter 3 Development assessment, Part 2 – Development applications, Division 2 – making or changing applications s51 (1) (b) (ii)	LGA 2009 s97 2(a)	\$6,360.00	\$6,520.00	each
Impact Assessment	Planning Act 2016, Chapter 3 Development assessment, Part 2 – Development applications, Division 2 – making or changing applications s51 (1) (b) (ii)	LGA 2009 s97 2(a)	\$8,585.00	\$8,800.00	each

Page 31 of 147

Name	Legislation	LGA	Year 18/19 Fee (incl. GST)	Year 19/20 Fee (incl. GST)	Unit
SALES OFFICE					
Code Assessment	Planning Act 2016, Chapter 3 Development assessment, Part 2 – Development applications, Division 2 – making or changing applications s51 (1) (b)	LGA 2009 s97 2(a)	\$2,540.00	\$2,605.00	each
Impact Assessment	Planning Act 2016, Chapter 3 Development assessment, Part 2 — Development applications, Division 2 — making or changing applications s51 (1) (b)	LGA 2009 s97 2(a)	\$3,430.00	\$3,520.00	each

ENTERTAINMENT ACTIVITIES

CLUB, FUNCTION FACILITY, HOTEL, NIGHTCLUB ENTERTAINMENT FACILITY, THEATRE

1M2 TO 500M2 GROSS FLOOR AREA

Code Assessment	Planning Act 2016, Chapter 3 Development assessment, Part 2 – Development applications, Division 2 – making or changing applications s51 (1) (b) (ii)	LGA 2009 s97 2(a)	\$6,360.00	\$6,520.00	each
Impact Assessment	Planning Act 2016, Chapter 3 Development assessment, Part 2 – Development applications, Division 2 – making or changing applications s51 (1) (b) (ii)	LGA 2009 s97 2(a)	\$8,585.00	\$8,800.00	each

501M2 OR MORE GROSS FLOOR AREA

Name	Legislation	LGA	Year 18/19 Fee (incl. GST)	Year 19/20 Fee (incl. GST)	Unit
501M2 OR MORE GROSS	FLOOR AREA [continued]				
Impact Assessment	Planning Act 2016, Chapter 3 Development assessment, Part 2 – Development applications, Division 2 – making or changing applications s51 (1) (b)	LGA 2009 s97 2(a)	\$11,445.00	\$11,735.00	each

TOURIST ATTRACTION

UP TO 2HA TOTAL SITE AREA

Code Assessment	Planning Act 2016, Chapter 3 Development assessment, Part 2 – Development applications, Division 2 – making or changing applications s51 (1) (b)	LGA 2009 s97 2(a)	\$6,360.00	\$6,520.00	each
Impact Assessment	Planning Act 2016, Chapter 3 Development assessment, Part 2 – Development applications, Division 2 – making or changing applications s51 (1) (b)	LGA 2009 s97 2(a)	\$8,585.00	\$8,800.00	each

GREATER THAN 2HA TOTAL SITE AREA

Code Assessment	Planning Act 2016, Chapter 3 Development assessment, Part 2 — Development applications, Division 2 — making or changing applications s51 (1) (b)	LGA 2009 s97 2(a)	\$11,295.00	\$11,580.00	each
Impact Assessment	Planning Act 2016, Chapter 3 Development assessment, Part 2 – Development applications, Division 2 – making or changing applications s51 (1) (b)	LGA 2009 s97 2(a)	\$15,245.00	\$15,630.00	each

Page 33 of 147

INDUSTRY ACTIVITIES

BULK LANDSCAPE SUPPLIES

Code Assessment	Planning Act 2016, Chapter 3 Development assessment, Part 2 — Development applications, Division 2 — making or changing applications s51 (1) (b) (ii)	LGA 2009 s97 2(a)	\$8,475.00	\$8,690.00	each
Impact Assessment	Planning Act 2016, Chapter 3 Development assessment, Part 2 – Development applications, Division 2 – making or changing applications s51 (1) (b)	LGA 2009 s97 2(a)	\$11,445.00	\$11,735.00	each

EXTRACTIVE INDUSTRY

1 TO 10,000 TONNES OF MATERIAL EXTRACTED PER YEAR

Code Assessment	Planning Act 2016, Chapter 3 Development assessment, Part 2 – Development applications, Division 2 – making or changing applications s51 (1) (b) (ii)	LGA 2009 s97 2(a)	\$7,920.00	\$8,120.00	each
Impact Assessment	Planning Act 2016, Chapter 3 Development assessment, Part 2 – Development applications, Division 2 – making or changing applications s51 (1) (b) (ii)	LGA 2009 s97 2(a)	\$10,690.00	\$10,960.00	each

10,001 TO 100,000 TONNES OF MATERIAL EXTRACTED PER YEAR

Code Assessment	Planning Act 2016, Chapter 3 Development assessment, Part 2 – Development applications, Division 2 – making or changing applications s51 (1) (b) (ii)	LGA 2009 s97 2(a)	\$15,545.00	\$15,935.00	each
-----------------	---	----------------------	-------------	-------------	------

Name Legislation LGA	Year 18/19 Fee (incl. GST)	Fee	Unit
----------------------	----------------------------------	-----	------

10,001 TO 100,000 TONNES OF MATERIAL EXTRACTED PER YEAR [continued]

Impact Assessment Planning Act 2016, Chapter 3 Development assessment, Part 2 – Development applications, Division 2 – making or changing applications s51 (1) (b) (ii)	LGA 2009 s97 2(a)	\$20,980.00	\$21,505.00	each
--	----------------------	-------------	-------------	------

100,001 OR MORE TONNES OF MATERIAL EXTRACTED PER YEAR

Code Assessment	Planning Act 2016, Chapter 3 Development assessment, Part 2 — Development applications, Division 2 — making or changing applications s51 (1) (b)	LGA 2009 s97 2(a)	\$29,650.00	\$30,395.00	each
Impact Assessment	Planning Act 2016, Chapter 3 Development assessment, Part 2 – Development applications, Division 2 – making or changing applications s51 (1) (b)	LGA 2009 s97 2(a)	\$40,025.00	\$41,030.00	each

HIGH IMPACT INDUSTRY, SPECIAL INDUSTRY

1M2 TO 1,000M2 GROSS FLOOR AREA

Code Assessment	Planning Act 2016, Chapter 3 Development assessment, Part 2 – Development applications, Division 2 – making or changing applications s51 (1) (b)	LGA 2009 s97 2(a)	\$15,540.00	\$15,930.00	each
Impact Assessment	Planning Act 2016, Chapter 3 Development assessment, Part 2 — Development applications, Division 2 — making or changing applications s51 (1) (b)	LGA 2009 s97 2(a)	\$20,980.00	\$21,505.00	each

Page 35 of 147

Name Legislation LGA	Fee	Year 19/20 Fee (incl. GST)	Unit
----------------------	-----	----------------------------------	------

1,001M2 OR GREATER GROSS FLOOR AREA

Code Assessment	Planning Act 2016, Chapter 3 Development assessment, Part 2 – Development applications, Division 2 – making or changing applications s51 (1) (b)	LGA 2009 s97 2(a)	\$29,650.00	\$30,395.00	each
Impact Assessment	Planning Act 2016, Chapter 3 Development assessment, Part 2 – Development applications, Division 2 – making or changing applications s51 (1) (b)	LGA 2009 s97 2(a)	\$40,025.00	\$41,030.00	each

$\begin{array}{l} \textbf{MEDIUM IMPACT INDUSTRY, MARINE INDUSTRY, RESEARCH AND TECHNOLOGY INDUSTRY, } \\ \textbf{TRANSPORT DEPOT} \end{array}$

1M2 TO 1,000M2 GROSS FLOOR AREA

Code Assessment	Planning Act 2016, Chapter 3 Development assessment, Part 2 – Development applications, Division 2 – making or changing applications s51 (1) (b)	LGA 2009 s97 2(a)	\$8,475.00	\$8,690.00	each
Impact Assessment	Planning Act 2016, Chapter 3 Development assessment, Part 2 – Development applications, Division 2 – making or changing applications s51 (1) (b)	LGA 2009 s97 2(a)	\$11,445.00	\$11,735.00	each

1,001M2 OR GREATER GROSS FLOOR AREA

Code Assessment	Planning Act 2016, Chapter 3 Development assessment, Part 2 – Development applications, Division 2 – making or changing applications s51 (1) (b)	LGA 2009 s97 2(a)	\$14,775.00	\$15,145.00	each

Name	Legislation	LGA	Year 18/19 Fee (incl. GST)	Year 19/20 Fee (incl. GST)	Unit
1,001M2 OR GREATER GROS	SS FLOOR AREA [continu	ued]			
Impact Assessment	Planning Act 2016, Chapter 3 Development assessment, Part 2 — Development applications, Division 2 — making or changing applications s51 (1) (b) (ii)	LGA 2009 s97 2(a)	\$19,945.00	\$20,445.00	each

LOW IMPACT INDUSTRY, SERVICE INDUSTRY, WAREHOUSE

1M2 TO 1,000M2 GROSS FLOOR AREA

Code Assessment	Planning Act 2016, Chapter 3 Development assessment, Part 2 – Development applications, Division 2 – making or changing applications s51 (1) (b) (ii)	LGA 2009 s97 2(a)	\$7,070.00	\$7,250.00	each
Impact Assessment	Planning Act 2016, Chapter 3 Development assessment, Part 2 – Development applications, Division 2 – making or changing applications s51 (1) (b)	LGA 2009 s97 2(a)	\$9,540.00	\$9,780.00	each

1,001M2 OR GREATER FLOOR AREA

Code Assessment	Planning Act 2016, Chapter 3 Development assessment, Part 2 — Development applications, Division 2 — making or changing applications s51 (1) (b) (ii)	LGA 2009 s97 2(a)	\$12,715.00	\$13,035.00	each
Impact Assessment	Planning Act 2016, Chapter 3 Development assessment, Part 2 — Development applications, Division 2 — making or changing applications s51 (1) (b)	LGA 2009 s97 2(a)	\$17,160.00	\$17,590.00	each

Page 37 of 147

Name	Legislation	Year 18/19 Fee (incl. GST)		
		(IIICI. GG I)	(IIICI. GGT)	

COMMUNITY ACTIVITIES

COMMUNITY CARE CENTRE, COMMUNITY USE, EMERGENCY SERVICES

Code Assessment	Planning Act 2016, Chapter 3 Development assessment, Part 2 – Development applications, Division 2 – making or changing applications s51 (1) (b) (ii)	LGA 2009 s97 2(a)	\$1,285.00	\$1,320.00	each
Impact Assessment	Planning Act 2016, Chapter 3 Development assessment, Part 2 – Development applications, Division 2 – making or changing applications s51 (1) (b) (ii)	LGA 2009 s97 2(a)	\$1,730.00	\$1,775.00	each

CEMETERY, CHILD CARE CENTRE, CREMATORIUM, DETENTION FACILITY, EDUCATION ESTABLISHMENT, FUNERAL PARLOUR, HEALTH CARE SERVICES, HOSPITAL, PLACE OF WORSHIP

Code Assessment	Planning Act 2016, Chapter 3 Development assessment, Part 2 — Development applications, Division 2 — making or changing applications s51 (1) (b) (ii)	LGA 2009 s97 2(a)	\$4,950.00	\$5,075.00	each
Impact Assessment	Planning Act 2016, Chapter 3 Development assessment, Part 2 – Development applications, Division 2 – making or changing applications s51 (1) (b)	LGA 2009 s97 2(a)	\$6,680.00	\$6,850.00	each

RECREATION ACTIVITIES

ENVIRONMENT FACILITY, INDOOR SPORT AND RECREATION, OUTDOOR SPORT AND RECREATION

Code Assessment	Planning Act 2016, Chapter 3 Development assessment, Part 2 – Development applications, Division 2 – making or changing applications s51 (1) (b)	LGA 2009 s97 2(a)	\$4,950.00	\$5,075.00	each
-----------------	---	----------------------	------------	------------	------

ENVIRONMENT FACILITY, INDOOR SPORT AND RECREATION, OUTDOOR SPORT AND RECREATION [continued]

(ii)

MAJOR SPORT, RECREATION AND ENTERTAINMENT FACILITY, MOTOR SPORT FACILITY

Code Assessment	Planning Act 2016, Chapter 3 Development assessment, Part 2 — Development applications, Division 2 — making or changing applications s51 (1) (b)	LGA 2009 s97 2(a)	\$29,650.00	\$30,395.00	each
Impact Assessment	Planning Act 2016, Chapter 3 Development assessment, Part 2 – Development applications, Division 2 – making or changing applications s51 (1) (b)	LGA 2009 s97 2(a)	\$40,025.00	\$41,030.00	each

PARK

Code Assessment	Planning Act 2016, Chapter 3 Development assessment, Part 2 – Development applications, Division 2 – making or changing applications s51 (1) (b) (ii)	LGA 2009 s97 2(a)	\$1,285.00	\$1,320.00	each
Impact Assessment	Planning Act 2016, Chapter 3 Development assessment, Part 2 – Development applications, Division 2 – making or changing applications s51 (1) (b)	LGA 2009 s97 2(a)	\$1,730.00	\$1,775.00	each

Page 39 of 147

Name	Legislation	Year 18/19 Fee (incl. GST)		
		(IIICI. GG I)	(IIICI. GGT)	

RURAL ACTIVITIES

ANIMAL HUSBANDRY, CROPPING, INTENSIVE HORTICULTURE, PERMANENT PLANTATION, RURAL INDUSTRY, WHOLESALE NURSERY, WINERY

Code Assessment	Planning Act 2016, Chapter 3 Development assessment, Part 2 – Development applications, Division 2 – making or changing applications s51 (1) (b) (ii)	LGA 2009 s97 2(a)	\$4,240.00	\$4,350.00	each
Impact Assessment	Planning Act 2016, Chapter 3 Development assessment, Part 2 – Development applications, Division 2 – making or changing applications s51 (1) (b) (ii)	LGA 2009 s97 2(a)	\$5,725.00	\$5,870.00	each

ANIMAL KEEPING, AQUACULTURE (NO GREATER THAN 2HA TOTAL POND AREA) INTENSIVE ANIMAL INDUSTRY $% \left(1,0\right) =0$

Code Assessment	Planning Act 2016, Chapter 3 Development assessment, Part 2 – Development applications, Division 2 – making or changing applications s51 (1) (b)	LGA 2009 s97 2(a)	\$7,780.00	\$7,975.00	each
Impact Assessment	Planning Act 2016, Chapter 3 Development assessment, Part 2 – Development applications, Division 2 – making or changing applications s51 (1) (b)	LGA 2009 s97 2(a)	\$10,500.00	\$10,765.00	each

AQUACULTURE (TOTAL POND AREA GREATER THAN 2HA TOTAL POND AREA)

Code Assessment	Planning Act 2016, Chapter 3 Development assessment, Part 2 – Development applications, Division 2 – making or changing applications s51 (1) (b)	LGA 2009 s97 2(a)	\$9,315.00	\$9,550.00	each
-----------------	---	----------------------	------------	------------	------

Name	Legislation	Year 18/19 Fee (incl. GST)		
		(IIICI. GG I)	(IIICI. GGT)	

AQUACULTURE (TOTAL POND AREA GREATER THAN 2HA TOTAL POND AREA) [continued]

Impact Assessment	Planning Act 2016, Chapter 3 Development assessment, Part 2 — Development applications, Division 2 — making or changing applications s51 (1) (b)	LGA 2009 s97 2(a)	\$12,575.00	\$12,890.00	each
	(ii)				

ROADSIDE STALL

Code Assessment	Planning Act 2016, Chapter 3 Development assessment, Part 2 — Development applications, Division 2 — making or changing applications s51 (1) (b)	LGA 2009 s97 2(a)	\$1,285.00	\$1,320.00	each
Impact Assessment	Planning Act 2016, Chapter 3 Development assessment, Part 2 – Development applications, Division 2 – making or changing applications s51 (1) (b)	LGA 2009 s97 2(a)	\$1,730.00	\$1,775.00	each

OTHER ACTIVITIES

AIR SERVICES, LANDING, MAJOR ELECTRICITY INFRASTRUCTURE, PORT SERVICES, SUBSTATION, RENEWABLE ENERGY FACILITY, UTILITY INSTALLATION (MAJOR – INCLUDES SEWERAGE OR WATER TREATMENT PLANT, MAIL DEPOT)

Code Assessment	Planning Act 2016, Chapter 3 Development assessment, Part 2 — Development applications, Division 2 — making or changing applications s51 (1) (b) (ii)	LGA 2009 s97 2(a)	\$15,540.00	\$15,930.00	each
Impact Assessment	Planning Act 2016, Chapter 3 Development assessment, Part 2 — Development applications, Division 2 — making or changing applications s51 (1) (b)	LGA 2009 s97 2(a)	\$20,980.00	\$21,505.00	each

Page 41 of 147

Name	Legislation	LGA	Fee	Year 19/20 Fee (incl. GST)	Unit	

UTILITY INSTALLATION (MINOR – INCLUDES PUMPING STATIONS)

Code Assessment	Planning Act 2016, Chapter 3 Development assessment, Part 2 — Development applications, Division 2 — making or changing applications s51 (1) (b)	LGA 2009 s97 2(a)	\$1,285.00	\$1,320.00	each
Impact Assessment	Planning Act 2016, Chapter 3 Development assessment, Part 2 – Development applications, Division 2 – making or changing applications s51 (1) (b)	LGA 2009 s97 2(a)	\$1,730.00	\$1,775.00	each

TELECOMMUNICATIONS FACILITY

		_			
Code Assessment	Planning Act 2016, Chapter 3 Development assessment, Part 2 – Development applications, Division 2 – making or changing applications s51 (1) (b)	LGA 2009 s97 2(a)	\$4,115.00	\$4,220.00	each
Impact Assessment	Planning Act 2016, Chapter 3 Development assessment, Part 2 – Development applications, Division 2 – making or changing applications s51 (1) (b) (ii)	LGA 2009 s97 2(a)	\$5,550.00	\$5,690.00	each

BROTHEL, PARKING STATION

Code Assessment	Planning Act 2016, Chapter 3 Development assessment, Part 2 — Development applications, Division 2 — making or changing applications s51 (1) (b) (ii)	LGA 2009 s97 2(a)	\$6,360.00	\$6,520.00	each
Impact Assessment	Planning Act 2016, Chapter 3 Development assessment, Part 2 – Development applications, Division 2 – making or changing applications s51 (1) (b)	LGA 2009 s97 2(a)	\$8,585.00	\$8,800.00	each

Page 42 of 147

Name	Legislation	LGA	Year 18/19 Fee (incl. GST)	Year 19/20 Fee (incl. GST)	Unit
OUTSTATION					
Code Assessment	Planning Act 2016, Chapter 3 Development assessment, Part 2 – Development applications, Division 2 – making or changing applications s51 (1) (b)	LGA 2009 s97 2(a)	\$1,285.00	\$1,320.00	each
Impact Assessment	Planning Act 2016, Chapter 3 Development assessment, Part 2 – Development applications, Division 2 – making or changing applications s51 (1) (b)	LGA 2009 s97 2(a)	\$1,730.00	\$1,775.00	each

OTHER MATERIAL CHANGE OF USE FEE

Note: A maximum of 1 discount applies.

All use types – where the change of use only involves the reuse of an existing building	Planning Act 2016, Chapter 3 Development assessment, Part 2 — Development applications, Division 2 — making or changing applications s51 (1) (b)	LGA 2009 s97 2(a)		able to specific use LESS 25%	each
Code Assessment triggered by an Overlay (except Flood Hazard Overlay or Heritage and Neighbourhood Character Overlay)	Planning Act 2016, Chapter 3 Development assessment, Part 2 – Development applications, Division 2 – making or changing applications s51 (1) (b) (ii)	LGA 2009 s97 2(a)	\$1,285.00	\$1,320.00	each
Code Assessment triggered by either the Flood Hazard Overlay or the Heritage and Neighbourhood Character Overlay (ie not made assessable by any other part of the planning scheme)	Planning Act 2016, Chapter 3 Development assessment, Part 2 — Development applications, Division 2 — making or changing applications s51 (1) (b) (ii)	LGA 2009 s97 2(a)		No Charge	each

Name	Legislation	LGA	Year 18/19 Fee (incl. GST)	Fee	Unit
OTHER MATERIAL CHANCE	05.U05.555 / // / / / / / / / / / / / / / / /				

OTHER MATERIAL CHANGE OF USE FEE [continued]

Undefined Use	Planning Act 2016, Chapter 3 Development assessment, Part 2 – Development applications, Division 2 – making or changing applications s51 (1) (b) (ii)	LGA 2009 s97 2(a)	To be determined	each		
Where an application involves a use not specifically provided for in this fee schedule and cannot be reasonably incl the above Activity Groups, the fee for the application will be set by the General Manager Infrastructure & Planning, Manager Development or Manager Development Assessment having regard to the likely reasonable costs of asses application.						
Risksmart or Low Risk Applications	Planning Act 2016, Chapter 3 Development assessment, Part 2 — Development applications, Division 2 — making or changing applications s51 (1) (b) (ii)	LGA 2009 s97 2(a)	Fee applicable to specific use LESS 25%	each		
Low Risk Applications - applications for d	levelopment that satisfy Co	uncils published	d Low Risk eligibility criteria			

APPLICATIONS FOR RECONFIGURATION OF A LOT

Note: Pursuant to section 109(b)of the Planning Act 2016, a fee included in this section can only reduced in the circumstances prescribed by the Planning Regulation 2016 - see below

CODE ASSESSABLE RECONFIGURATION AND/OR RECONFIGURATION BY LEASE (CREATING 2 OR MORE LOTS) INCLUDING ASSOCIATED ACCESS EASEMENTS

Base Fee	Planning Act 2016, Chapter 3 Development assessment, Part 2 – Development applications, Division 2 – making or changing applications s51 (1) (b) (ii)	LGA 2009 s97 2(a)	\$2,540.00	\$2,605.00	each
Plus fee per additional lot created	Planning Act 2016, Chapter 3 Development assessment, Part 2 – Development applications, Division 2 – making or changing applications s51 (1) (b) (ii)	LGA 2009 s97 2(a)	\$476.00	\$488.00	per lot

Page 44 of 147

Name LGA Legislation LGA	Year 18/19 Year 19/3 Fee Fee (incl. GST) (incl. GS	Unit
--------------------------	--	------

IMPACT ASSESSABLE RECONFIGURATION AND/OR RECONFIGURATION BY LEASE (CREATING 2 OR MORE LOTS)

Fee	Planning Act 2016, Chapter 3 Development assessment, Part 2 – Development applications, Division 2 – making or changing applications s51 (1) (b)	LGA 2009 s97 2(a)	Code Assessable fee + 35%	each
	applications sor (1) (b)			

APPLICATION TO CREATE AN ACCESS EASEMENT

Where the application is only for an assess easement – fee	Planning Act 2016, Chapter 3 Development assessment, Part 2 – Development applications, Division 2 – making or changing applications \$51 (1) (b)	LGA 2009 s97 2(a)	\$2,540.00	\$2,605.00	each
	(ii)				

APPROVAL OF PLANS OF SUBDIVISION AND ASSOCIATED DOCUMENTS

Note: Pursuant to section 109(b)of the Planning Act 2016, a fee included in this section can only be reduced in the circumstances prescribed by the Planning Regulation 2016 - see below

APPROVAL OF SUBDIVISION PLANS (ALL PLAN TYPES)

Where related to Reconfiguring a Lot that is not Assessable Development	Planning Regulation 2017, Schedule 18 (section 69), s1 (2) (b)	LGA 2009 s97 2(a)	\$935.00	\$960.00	each
Where related to Reconfiguring a Lot that is assessable development that has no related Operational Works Approval	Planning Regulation 2017, Schedule 18 (section 69), s1 (2) (b)	LGA 2009 s97 2(a)	\$1,205.00	\$1,240.00	each
Where associated with Reconfiguring a Lot that is assessable development and has a related Operational Works Approval	Planning Regulation 2017, Schedule 18 (section 69), s1 (2) (b)	LGA 2009 s97 2(a)	\$1,745.00	\$1,790.00	each

ENDORSEMENT OF COMMUNITY MANAGEMENT STATEMENT

Fee	Planning Regulation 2017, Schedule 18 (section 69), s1 (2) (b)	LGA 2009 s97 2(a)	\$490.00	\$505.00	per document
-----	--	----------------------	----------	----------	-----------------

ENDORSEMENT OF PLAN OR DOCUMENT RELATING TO A LEASE OR EASEMENT

Where submitted with an Application for Endorsement of Subdivision Plan	Planning Regulation 2017, Schedule 18 (section 69), s1 (2) (b)	LGA 2009 s97 2(a)	\$263.00	\$270.00	per document
All others	Planning Regulation 2017, Schedule 18 (section 69), s1 (2) (b)	LGA 2009 s97 2(a)	\$525.00	\$540.00	each

Page 45 of 147

Name	Legislation	LGA	Year 18/19 Fee (incl. GST)	Fee	Unit
------	-------------	-----	----------------------------------	-----	------

RE-ENDORSEMENT OF PLAN OF SUBDIVISION OR OTHER DOCUMENT

Resealing Fee	Planning Regulation	LGA 2009	\$490.00	\$505.00	each
	2017, Schedule 18	s97 2(a)			
	(section 69), s1 (2) (b)				

BUILDING WORKS ASSESSABLE UNDER THE PLANNING SCHEME

Note: Pursuant to section 109(b)of the Planning Act 2016, a fee included in this section can only be reduced in the circumstances prescribed by the Planning Regulation 2016 - see below

circumstances prescribed by the Flamming Regulation 2010 - see below						
Building works for a Dwelling House not including a Secondary Dwelling	Planning Act 2016, Chapter 3 Development assessment, Part 2 – Development applications, Division 2 – making or changing applications s51 (1) (b)	LGA 2009 s97 2(a)	\$505.00	\$520.00	each	
Building Works for a Secondary Dwelling OR a Detached House with a Secondary Dwelling	Planning Act 2016, Chapter 3 Development assessment, Part 2 — Development applications, Division 2 — making or changing applications s51 (1) (b)	LGA 2009 s97 2(a)	\$1,285.00	\$1,320.00	each	
Building works involving the demolition or removal of a Local Heritage Place	Planning Act 2016, Chapter 3 Development assessment, Part 2 — Development applications, Division 2 — making or changing applications s51 (1) (b) (ii)	LGA 2009 s97 2(a)	\$1,285.00	\$1,320.00	each	
All other Building Works made assessable under the Planning Scheme	Planning Act 2016, Chapter 3 Development assessment, Part 2 — Development applications, Division 2 — making or changing applications s51 (1) (b) (ii)	LGA 2009 s97 2(a)	\$1,285.00	\$1,320.00	each	

APPLICATION FOR OPERATIONAL WORKS

Note: Pursuant to section 109(b)of the Planning Act 2016, a fee included in this section can only be reduced in the circumstances prescribed by the Planning Regulation 2016 - see below

OPERATIONAL WORKS – CIVIL WORKS ASSOCIATED WITH RECONFIGURING A LOT (INCLUDES ALL INSPECTIONS EXCEPT RE-INSPECTION OF NON-COMPLIANT WORKS)

Fee to be calculated on the total estimate value of the works for which approval is being sought. The estimate of works must be approved by the Senior Development Engineer or another Infrastructure & Planning Directorate Manager.

continued on next page ...

Page 46 of 147



OPERATIONAL WORKS – CIVIL WORKS ASSOCIATED WITH RECONFIGURING A LOT (INCLUDES ALL INSPECTIONS EXCEPT RE-INSPECTION OF NON-COMPLIANT WORKS) $[{\tt continued}]$

Minor works (less than \$50,000)	Planning Act 2016, Chapter 3 Development assessment, Part 2 — Development applications, Division 2 — making or changing applications s51 (1) (b) (ii)	LGA 2009 s97 2(a)	\$590.00	\$605.00	each
Other – where in a partially serviced area (no wastewater) up to a maximum of \$30,000 – fee per lot	Planning Act 2016, Chapter 3 Development assessment, Part 2 — Development applications, Division 2 — making or changing applications s51 (1) (b) (ii)	LGA 2009 s97 2(a)	\$1,025.00	\$1,055.00	Per Lot
Other – where in a partially services area (no waste water and no water) up to a maximum of \$20,000 – fee per lot	Planning Act 2016, Chapter 3 Development assessment, Part 2 — Development applications, Division 2 — making or changing applications s51 (1) (b) (ii)	LGA 2009 s97 2(a)	\$770.00	\$790.00	Per Lot
Other – where in a fully serviced area (ie water and waste water available) up to a maximum of \$40,000 – fee per lot	Planning Act 2016, Chapter 3 Development assessment, Part 2 — Development applications, Division 2 — making or changing applications s51 (1) (b) (ii)	LGA 2009 s97 2(a)	\$1,285.00	\$1,320.00	Per Lot

OPERATIONAL WORKS – EXCAVATING OR FILLING OF LAND

Minor Works (up to 500m3)	Planning Act 2016, Chapter 3 Development assessment, Part 2 – Development applications, Division 2 – making or changing applications s51 (1) (b)	LGA 2009 s97 2(a)	\$590.00	\$605.00	each
All other	Planning Act 2016, Chapter 3 Development assessment, Part 2 – Development applications, Division 2 – making or changing applications s51 (1) (b)	LGA 2009 s97 2(a)	\$2,145.00	\$2,200.00	each

Page 47 of 147

Name	Legislation	LGA	Year 18/19 Fee (incl. GST)	Year 19/20 Fee (incl. GST)	Unit	
PRESCRIBED TIDAL WORKS						
Where associated with residential use on adjoining land	Planning Act 2016, Chapter 3 Development assessment, Part 2 – Development applications, Division 2 – making or changing applications s51 (1) (b)	LGA 2009 s97 2(a)	\$1,205.00	\$1,240.00	each	
All other	Planning Act 2016, Chapter 3 Development assessment, Part 2 – Development applications, Division 2 – making or changing applications s51 (1) (b) (ii)	LGA 2009 s97 2(a)	\$2,400.00	\$2,460.00	each	
PLACING AN ADVERTISING DEV	ICE					
Fee	Planning Act 2016, Chapter 3 Development assessment, Part 2 – Development applications, Division 2 – making or changing applications s51 (1) (b)	LGA 2009 s97 2(a)	\$870.00	\$895.00	each	
RE-INSPECTION FEES						
Where a re-inspection of works is required as a result of defects or other non-compliance	Planning Act 2016, Chapter 3 Development assessment, Part 2 – Development applications, Division 2 – making or changing applications s51 (1) (b) (ii)	LGA 2009 s97 2(a)	\$334.00	\$343.00	each	
APPLICATION FOR VEGETATION CLEARING						
Fee	Planning Act 2016, Chapter 3 Development assessment, Part 2 – Development applications, Division 2 – making or changing applications s51 (1) (b) (ii)	LGA 2009 s97 2(a)	\$590.00	\$605.00	each	

Page 48 of 147

ALL OTHER OPERATIONAL WORKS INCLUDING OPERATIONAL WORKS ASSOCIATED WITH A MATERIAL CHANGE OF USE

Minor Works (less than \$50,000)	Planning Act 2016, Chapter 3 Development assessment, Part 2 – Development applications, Division 2 – making or changing applications s51 (1) (b)	LGA 2009 s97 2(a)	\$590.00	\$605.00	each
All other	Planning Act 2016, Chapter 3 Development assessment, Part 2 – Development applications, Division 2 – making or changing applications s51 (1) (b)	LGA 2009 s97 2(a)		2% of the total value of the works - minimum fee \$1,767	

APPLICATIONS FOR PRELIMINARY APPROVAL

Note: Pursuant to section 109(b)of the Planning Act 2016, a fee included in this section can only be reduced in the circumstances prescribed by the Planning Regulation 2016 - see below

APPLICATIONS FOR PRELIMINARY APPROVAL - PLANNING ACT 2016 (SECTION 49)

Code or Impact – % of applicable Development Permit fee	Planning Act 2016, LGA 2009 Chapter 3 s97 2(a) Development assessment. Part 2 –	100%	each
	Development applications, Division 2 — making or changing applications s51 (1) (b) (ii)		

APPLICATION FOR A DEVELOPMENT PERMIT SUBSEQUENT TO A PRELIMINARY APPROVAL

Where consistent with Preliminary Approval – % of applicable Development Permit fee	Planning Act 2016, Chapter 3 Development assessment, Part 2 – Development applications, Division 2 – making or changing applications s51 (1) (b) (ii)	LGA 2009 s97 2(a)	50%	each
Where inconsistent with Preliminary Approval – % of applicable Development Permit fee	Planning Act 2016, Chapter 3 Development assessment, Part 2 – Development applications, Division 2 – making or changing applications s51 (1) (b)	LGA 2009 s97 2(a)	100%	each

Page 49 of 147



WHERE PRELIMINARY APPROVAL INCLUDES A PART THAT IS A VARIATION REQUEST

Fee applicable to application plus additional fee	Planning Act 2016, Chapter 3 Development assessment, Part 2 – Development applications, Division 2 – making or changing applications s51 (1) (b) (ii)	LGA 2009 s97 2(a)	10% of base fee	each
---	---	----------------------	-----------------	------

REVIEW OF TECHNICAL AND OTHER REPORTS

Any application that includes additional technical or other reports that require assessment (including but not limited to reports about Environmental/Social Impacts, Economic Need and/or Impact, Contaminated Land, geotechnical, flood or other hydrological/hydraulic matters, traffic) shall pay the prescribed fee PLUS an additional fee for assessment of the additional reports.

Note: Pursuant to section 109(b)of the Planning Act 2016, a fee included in this section can only reduced in the circumstances prescribed by the Planning Regulation 2016 - see below

Fee – Minor	Planning Act 2016, Chapter 3 Development assessment, Part 2 — Development applications, Division 2 — making or changing applications s51 (1) (b)	LGA 2009 s97 2(a)	\$1,945.00	\$1,995.00	per report
Fee – Major	Planning Act 2016, Chapter 3 Development assessment, Part 2 – Development applications, Division 2 – making or changing applications s51 (1) (b) (ii)	LGA 2009 s97 2(a)	\$7,070.00	\$7,250.00	per report

OTHER DEVELOPMENT ASSESSMENT ITEMS

Note: Pursuant to section 109(b)of the Planning Act 2016, a fee included in this section can only be reduced in the circumstances prescribed by the Planning Regulation 2016 - see below

MAKING CHANGE REPRESENTATION REQUEST (NEGOTIATED DECISION REQUEST)

Fee	Planning Act 2016, Chapter 3 – Development assessment, Part 5 – Development approvals, Division 2 – Changing development approvals, Subdivision 2 – Changes after	LGA 2009 s97 2(a)	\$590.00	\$605.00	each
	appeal period, S79 (1) (b) (i)				

Page 50 of 147



CHANGE APPLICATIONS

WHERE FOR A MINOR CHANGE

Fee for a Minor Change cannot exceed the fee applicable to a new Development Application

Fee	Planning Act 2016, Chapter 3 – Development assessment, Part 5 – Development approvals, Division 2 – Changing development approvals, Subdivision 2 – Changes after appeal period, S79 (1) (b) (i)	LGA 2009 s97 2(a)	\$1,680.00	\$1,725.00	each
Plus for each condition requested to be changed	Planning Act 2016, Chapter 3 – Development assessment, Part 5 – Development approvals, Division 2 – Changing development approvals, Subdivision 2 – Changes after appeal period, S79 (1) (b) (i)	LGA 2009 s97 2(a)	\$216.00	\$222.00	each
Where the change is considered insignificant	Planning Act 2016, Chapter 3 – Development assessment, Part 5 – Development approvals, Division 2 – Changing development approvals, Subdivision 2 – Changes after appeal period, S79 (1) (b) (i)	LGA 2009 s97 2(a)	\$222.00	\$228.00	each

EXTENSION APPLICATION

Fee	Planning Act 2016, Chapter 3 – Development assessment, Part 4 – Development Assessment rules, Division 4 – Lapsing of and extending development	LGA 2009 s97 2(a)	\$860.00	\$885.00	each
	approvals, Extension applications, S86 (2) (b)				

Page 51 of 147

Name	Legislation	LGA	Year 18/19 Fee (incl. GST)	Year 19/20 Fee (incl. GST)	Unit	
REQUEST FOR EXEMPTION CER	TIFICATE UNDER S	SECTION 46	OF THE PLA	NNING ACT		
Fee	Planning Act 2016, Chapter 3 – Development assessment, Part 1 – Types of development and assessment, S46	LGA 2009 s97 2(a)	\$515.00	\$530.00	each	
CANCELLATION APPLICATION						
Fee	Planning Act 2016, Chapter 3 – Development assessment, Part 4 – Development Assessment rules, Division 3 – Cancelling development approvals, S84 (3) (a)	LGA 2009 s97 2(a)	\$715.00	\$735.00	each	
REQUEST FOR APPLICATION OF	SUPERSEDED PLA	ANNING SCI	HEME			
Fee	Planning Act 2016, Chapter 2 Planning, Part 4 – Superseded planning schemes, Division 1, S29 (5),(c)	LGA 2009 s97 2(a)	\$1,125.00	\$1,155.00	each	
APPLICATION FOR RECALCULA	TION OF ESTABLIS	HMENT CO	STS			
Fee	Planning Act 2016, Chapter 4 – Infrastructure, Division 3 – Development approval conditions about trunk infrastructure, Subdivision 3, – Working out costs for required offset or refund, S137 Process	LGA 2009 s97 2(a)	\$1,750.00	\$1,795.00	each	
APPLICATION TO CONVERT NO	N-TRUNK INFRAST	RUCTURE (C	CONVERSION	N APPLICAT	ON)	
Fee	Planning Act 2016, Chapter 4 – Infrastructure, Division 4– Miscelleneous provisions about trunk infrastructure, Subdivision 1, S139	LGA 2009 s97 2(a)	\$1,750.00	\$1,795.00	each	
REFUND OF DEVELOPMENT APP	PLICATION FEES					
REFUND OF DEVELOPMENT APPLICATION FEES Application fees will be refunded if an application is withdrawn prior to a decision being made as follows:						

Page 52 of 147

Name Legislation LGA	Year 18/19 Fee (incl. GST)	Fee	Unit	
----------------------	----------------------------------	-----	------	--

REFUND OF DEVELOPMENT APPLICATION FEES [continued]

Notification stage	Planning Act 2016, Chapter 3 – Development assessment, Part 7– Miscellaneous, S109(a) Refunding or waiving fees	LGA 2009 s97 2(a)	359	6 each
Decision Stage	Planning Act 2016, Chapter 3 – Development assessment, Part 7– Miscellaneous, S109(a) Refunding or waiving fees	LGA 2009 s97 2(a)	159	6 each
Information and referral stage	Planning Act 2016, Chapter 3 – Development assessment, Part 7– Miscellaneous, S109(a) Refunding or waiving fees	LGA 2009 s97 2(a)	509	6 each
Application stage	Planning Act 2016, Chapter 3 – Development assessment, Part 7 – Miscellaneous, S109(a) Refunding or waiving fees	LGA 2009 s97 2(a)	859	6 each

MULTIPLE USES/DEVELOPMENT

REDUCTION OF FEES

MAJOR APPLICATIONS

For Material Change of Use and Reconfiguring a Lot Applications where the applicable fee would be over \$20,000 under this schedule, the General Manager Infrastructure & Planning, Group Manager Development or Manager Development Assessment may apply an alternate fee where the set fee is in their opinion unreasonable. The alternate fee will be calculated using the set rates below based on an estimate of the time required to assess the application.

Base Fee	Planning Act 2016, Chapter 3 Development assessment, Part 2 – Development applications, Division 2 – making or changing applications s51 (1) (b)	LGA 2009 s97 2(a)	\$615.00	\$635.00	each
plus Development Planner assessment time	Planning Act 2016, Chapter 3 Development assessment, Part 2 – Development applications, Division 2 – making or changing applications s51 (1) (b)	LGA 2009 s97 2(a)	\$123.00	\$127.00	per hour

Name	Legislation	LGA	Year 18/19 Fee (incl. GST)	Year 19/20 Fee (incl. GST)	Unit
MAJOR APPLICATIONS [continued	1]				
plus Senior Development Planner assessment time	Planning Act 2016, Chapter 3 Development assessment, Part 2 – Development applications, Division 2 – making or changing applications s51 (1) (b)	LGA 2009 s97 2(a)	\$144.00	\$148.00	per hour
plus Development Engineer assessment time	Planning Act 2016, Chapter 3 Development assessment, Part 2 – Development applications, Division 2 – making or changing applications s51 (1) (b)	LGA 2009 s97 2(a)	\$134.00	\$138.00	per hour
plus Senior Development Engineer assessment time	Planning Act 2016, Chapter 3 Development assessment, Part 2 – Development applications, Division 2 – making or changing applications s51 (1) (b)	LGA 2009 s97 2(a)	\$149.00	\$153.00	per hour
plus Para Planner assessment time	Planning Act 2016, Chapter 3 Development assessment, Part 2 — Development applications, Division 2 — making or changing applications s51 (1) (b) (ii)	LGA 2009 s97 2(a)	\$108.00	\$111.00	per hour

CONCURRENCE AGENCY ASSESSMENTS

Note: Pursuant to section 109(b)of the Planning Act 2016, a fee included in this section can only reduced in the circumstances prescribed by the Planning Regulation 2016 - see below

CONCURRENCE AGENCY REFERRALS (INCLUDING PRE-LODGEMENT RESPONSES) FOR BUILDING RELATED MATTERS INCLUDING AMENITY & AESTHETICS, QDC, BUILDING OVER-SEWERS AND ASSESSMENT AGAINST PLANNING SCHEME PROVISIONS

waiving fees	F	ee Planning Act 2016 Chapter 3 – Development assessment, Part 7 Miscellaneous, S109(a) Refunding	s97 2(a) –	\$490.00	\$505.00	each
--------------	---	--	---------------	----------	----------	------

Page 54 of 147

Veer 18/10 Veer 49/20									
lame	Legislation	LGA	Year 18/19 Fee (incl. GST)	Year 19/20 Fee (incl. GST)	Unit				
ALL OTHER AGENCY CONCURF	RENCE AGENCY REF	ERRALS							
Fee	Planning Act 2016, Part 2 – Development applications, Part 3 – Assessing and deciding development applications, Division 1 – Referral agency' assesment, s54 (1)	LGA 2009 s97 2(a)	\$1,135.00	\$1,165.00	each				
REQUEST TO CHANGE A CONC	URRENCE AGENCY	RESPONSE	į.						
Fee	Planning Act 2016, Chapter 3 – Development assessment, Part 5 – Development approvals, Division 2 – Changing development approvals, Subdivision 2 – Changes after appeal period, S79 (1) (b) (i)	LGA 2009 s97 2(a)	\$223.00	\$229.00	each				
BUILDING REGULATORY FEE		s							
Lodgement of plans by a Private Certifier including all associated documentation	Building Act 1975, Chapter 4 – Building assessment provisions, Part 6 – Regulation of building assessment work, S86	LGA 2009 s97 2(a)	\$151.00	\$155.00	each				
EE FOR ASSESSMENT OF APP	PLICATIONS FOR BU	DGET ACC	OMMODATIO	N BUILDING	s				
To be individually assessed.	Building Act 1975, Chapter 7 – Fire safety for budget accommodation buildings, Part 3 – Budget accommodatioin buildings built, approved or applied, before 1 January 1992, s222 – Advice as to conformity with fire safety standard	LGA 2009 s97 2(a)	\$387.00 ((Minimum Fee)	each				

Page 55 of 147

Name	Legislation	LGA	Year 18/19 Fee (incl. GST)	Year 19/20 Fee (incl. GST)	Unit				
BUILDING COMPLIANCE NOTICE FOR A RESIDENTIAL SERVICE – SECTION 29 OF THE RESIDENTIAL SERVICES (ACCREDITATION) ACT 2002									
Fee	Planning Act 2016, Planning Regulation 2017, Div 5-Fees	LGA 2009 s97 2(a)	\$396.00	\$406.00	each				
SEARCHES, CERTIFICATES A	ND INFORMATION	N REQUES	тѕ						
Plumbing Compliance Search	Planning Regulation 2017, Schedule 22 (s70), Part 1, s1 (1) (zj)	LGA 2009 s97 2(c)	\$148.00	\$151.70	per lot				
LIMITED PLANNING AND DEVEL	OPMENT CERTIFIC	ATE							
Normal – 5 business days	Planning Act 2016, Chapter 7 – Miscellaneous, Part 3 – Public access to documents, s265 (2)	LGA 2009 s97 2(c)	\$356.00	\$365.00	per lot				
Urgent – 2 business days	Planning Act 2016, Chapter 7 – Miscellaneous, Part 3 – Public access to documents, s265 (2)	LGA 2009 s97 2(c)	\$715.00	\$735.00	per lot				
STANDARD PLANNING AND DEV	/ELOPMENT CERTI	FICATE							
Normal – 10 business days	Planning Act 2016, Chapter 7 – Miscellaneous, Part 3 – Public access to documents, s265 (2)	LGA 2009 s97 2(c)	\$1,205.00	\$1,240.00	per lot				
Urgent – 5 business days	Planning Act 2016, Chapter 7 – Miscellaneous, Part 3 – Public access to documents, s265 (2)	LGA 2009 s97 2(c)	\$2,400.00	\$2,460.00	per lot				
FULL PLANNING AND DEVELOPMENT CERTIFICATE									
Normal – 30 business days	Planning Act 2016, Chapter 7 – Miscellaneous, Part 3 – Public access to documents, s265 (2)	LGA 2009 s97 2(c)	\$2,120.00	\$2,175.00	each				
Urgent – 10 business days	Planning Act 2016, Chapter 7 – Miscellaneous, Part 3 – Public access to documents, s265 (2)	LGA 2009 s97 2(c)	\$4,240.00	\$4,350.00	each				

Page 56 of 147

Name	Legislation	LGA	Year 18/19 Fee (incl. GST)	Year 19/20 Fee (incl. GST)	Unit				
FLOOD SEARCH CERTIFICATE									
Provision of a hard copy certificate fee	Planning Regulation 2017, Schedule 22 (section 70), Part 1, s1 (1) (zf)	LGA 2009 s97 2(c)	\$154.00	\$158.00	per lot				
Online Flood Search Certificate	Planning Regulation 2017, Schedule 22 (section 70), Part 1, s1 (1) (zf)	LGA 2009 s97 2(c)		Free	per lot				
BUILDING COMPLIANCE SEARC	н								
Normal – 5 business days	Planning Regulation 2017, Schedule 22 (s70), Part 1, s1 (1) (zj)	LGA 2009 s97 2(c)	\$148.00	\$152.00	per lot				
Urgent – 2 business days	Planning Regulation 2017, Schedule 22 (s70), Part 1, s1 (1) (zj)	LGA 2009 s97 2(c)	\$295.00	\$303.00	per lot				
COPY OF CERTIFICATE OF CLASSIFICATION OR FINAL INSPECTION CERTIFICATE									
Copy of Certificate	Planning Regulation 2017, Schedule 22 (s70), Part 1 (1)	LGA 2009 s97 2(c)	\$148.00	\$152.00	each				
VIEWING OF BUILDING FILES									
All others	Planning Regulation 2017, Schedule 22 (s70), Part 1, s1 (1) (zj)	LGA 2009 s97 2(c)		No charge	only				

FORM 19 INFORMATION REQUEST

Where a file has to be retrieved from archives or off site storage location

Information about previous building inspections can be obtained by ordering a Part C response.

Planning Regulation 2017, Schedule 22 (s70), Part 1, s1 (1) (zj)

Part A	Planning Regulation 2017, Schedule 22 (s70), Part 1, s1 (1) (zj)	LGA 2009 s97 2(c)	\$168.00	\$173.00	each
Part B	Planning Regulation 2017, Schedule 22 (s70), Part 1, s1 (1) (zj)	LGA 2009 s97 2(c)	\$168.00	\$173.00	each
Part C	Planning Regulation 2017, Schedule 22 (s70), Part 1, s1 (1) (zj)	LGA 2009 s97 2(c)	\$168.00	\$173.00	each

LGA 2009 s97 2(c)

\$176.00

\$181.00

Page 57 of 147

only

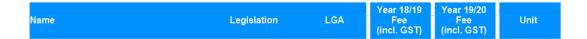
Name	Legislation	LGA	Year 18/19 Fee (incl. GST)	Year 19/20 Fee (incl. GST)	Unit
COPYING OF DOCUMENTS					
A4 black and white	Planning Regulation 2017, Schedule 22 (s70), Part 1 (1)	LGA 2009 s97 2(c)	\$1.00	\$1.10	per page
A3 black and white	Planning Regulation 2017, Schedule 22 (s70), Part 1 (1)	LGA 2009 s97 2(c)	\$1.30	\$1.40	per page
A4 colour	Planning Regulation 2017, Schedule 22 (s70), Part 1 (1)	LGA 2009 s97 2(c)	\$2.90	\$3.00	per page
A3 colour	Planning Regulation 2017, Schedule 22 (s70), Part 1 (1)	LGA 2009 s97 2(c)	\$4.30	\$4.50	per page
Other	Planning Regulation 2017, Schedule 22 (s70), Part 1 (1)	LGA 2009 s97 2(c)	Price	on application	per page
PLANNING DOCUMENTS					
BUNDABERG REGION PLANNIN	G SCHEME				
Hard Copy (excluding zoning, overlay and plans for trunk infrastructure maps)	Planning Regulation 2017, Schedule 22 (s70), Part 1 (1) (c)	LGA 2009 s97 2(c)	\$271.0	0 plus postage	each
Soft copy – on CD/USB/EMAIL including all maps	Planning Regulation 2017, Schedule 22 (s70), Part 1 (1) (c)	LGA 2009 s97 2(c)	\$52.00	\$54.00	each
SUPERSEDED PLANNING SCHE	MES				
Hard copy of former Bundaberg City, Burnett, Kolan or Isis Planning Schemes	Planning Regulation 2017, Schedule 22 (s70), Part 1 (1)(i)	LGA 2009 s97 2(c)	\$211.00	\$217.00	each
Soft copy – on CD/USB/EMAIL	Planning Regulation 2017, Schedule 22 (s70), Part 1 (1)(i)	LGA 2009 s97 2(c)	\$23.00	\$24.00	each

Planning Regulation 2017, Schedule 22 (s70), Part 1 (1)(i) LGA 2009 s97 2(c)

As listed

ALL OTHER DOCUMENTS

At the rates listed under Searches, Certificates and Information Requests



COMMERCIAL FEES & CHARGES

ADMINISTRATION

CHEQUE FEES

Dishonoured Cheque Fee	-	\$44.00	\$46.00	each
Unpresented cheque fee – cheques greater than 6 months old that need to be cancelled and reissued	-	\$70.00	\$72.00	each

PUBLICATIONS AND PHOTOGRAPHS

Provision and use of Council -	\$11.06	\$11.06	each
photographs			

GIS / MAPS / PLANS / DIGITAL DATA

MAPS, PLANS, DESIGNS, ETC.

SERVICE CHARGES

Custom Map Production (Not at standard GTX Print out) per hour but charged in	\$111.00	\$114.00	each
15 minute blocks.			

CADASTRAL MAP (PRINT OUT FROM GTX)

Standard cadastral map includes road casements, property boundaries, street names and house numbering.

A4 Map	-	\$7.20	\$7.40	each
A3 Map	-	\$15.00	\$16.00	each

CITY STREET MAPS

A0 Map – Greyscale	-	\$22.00	\$23.00	each
A0 Map - Colour	-	\$38.00	\$39.00	each
A0 Map – PDF	-	\$22.00	\$23.00	each
Printed Kolan District Road Map 2004 – Colour	-	\$5.20	\$5.40	each
Printed Kolan District Road Map 2007 – Colour	-	\$7.20	\$7.40	each

NON-STANDARD MAPS

Data not contained within GTX or larger map size required (i.e. A2 to A0)

Plus Data Processing & Manipulation Fees

continued on next page ...

Page 59 of 147

Name	Legislation	LGA	Year 18/19 Fee (incl. GST)	Year 19/20 Fee (incl. GST)	Unit
NON-STANDARD MAPS [continued]					
A4 Map (Custom Map Production Fee also applies. Estimate supplied at time of enquiry)			\$7.20	\$7.40	each
A3 Map (Custom Map Production Fee also applies. Estimate supplied at time of enquiry)	-		\$15.00	\$16.00	each
A2 Map (Custom Map Production Fee also applies. Estimate supplied at time of enquiry)	-		\$22.00	\$23.00	each
A1 Map (Custom Map Production Fee also applies. Estimate supplied at time of enquiry)	-		\$31.00	\$32.00	each
A0 Map (Custom Map Production Fee also applies. Estimate supplied at time of enquiry)	-		\$38.00	\$39.00	each

AIRPORT

PASSENGER FACILITATION CHARGE

Regular Public Transport (RPT) Services (Embarking and Disembarking passengers)			valuation and cial agreement	each
Charter or other Aircraft (Embarking and Disembarking passengers) – unless commercial-in-confidence arrangements apply.		\$26.00	\$27.00	each

SECURITY SCREENING

Airport Security – Passenger and - Baggage Screening – RPT Airlines – processing passengers through terminal	Determined by a commerce	valuation and cial agreement	each
Airport Screening – Passenger & - Baggage Screening – Chartered flights – processing passengers through terminal	\$14.00	\$14.50	each

AIRPORT CHARGES - AIRCRAFT LANDING FEES

Landing Charge for aircraft up to 999kg MTOW	-		No charge	each
Landing charge for aircraft 1,000kg to 40,000kg MTOW – pro rata per landing	-	\$13.00	\$13.49	per tonne or part thereof
Note: All non-exempt aircraft with MTOW of great exempt.	ter than 1,000kgs pay landing fees	s per tonne or pa	rt thereof with th	e first 1,000kg
Landing Charge for aircraft 40,001kg MTOW or greater – fixed fee per landing	-	\$490.00	\$500.00	each
Landing Charge for aircraft — touch-and-go, 1500kg or greater — landing fee only applies for a full stop landing	-		No charge	



AIRPORT CHARGES – AIRCRAFT LANDING FEES [continued]

Exempt Aircraft – Child Flight, Angel -	No charge	
Flight, Sunshine Coast Community		
Helicopter Rescue and other special		
events as approved by Council		

RPT APRON PARKING - FACILITIES USE FEES

RPT apron parking, for non-RPT aircraft, with prior notice and approval, daily rate (after first 12 hours)	-	\$0.00	\$150.00	Per day
RPT apron parking, for non-RPT aircraft, with prior notice and approval 0-12 hours free	-	Free	for up to 12 hours	
			Last YR Fee By arrangement	
RPT Apron parking, for non-RPT aircraft, without a prior notice approval	-	\$30.00	\$31.00	per hour
RPT Apron parking, for non-RPT aircraft, without a prior notice approval	-	\$269.00	\$276.00	per day

DEFENCE MOVEMENTS

MTOW of 1500kg or greater		Collected by AAA	per tonne or	
			part thereof	

AIRPORT CHARGES - AIRCRAFT PARKING

GA Area light aircraft parking fees – licence over an allocated parking position for 1 year	\$645.00	\$660.00	per annum
GA and light aircraft parking fees – - monthly rate for random parking on a non-leased site	\$72.00	\$74.00	per month
GA and light aircraft parking fees – - weekly rate for random parking on non-leased site	\$21.00	\$22.00	per week
GA and light aircraft parking fees for parking on a leased/licenced site not being the assigned site for the occupying aircraft (as identified by the registration markings)	\$123.00	\$127.00	per day
GA and light aircraft parking fees – daily - rate for random parking on non-leased site	\$7.00	\$7.00	per day

PUBLIC CAR PARKING

0-1 hours	-		Free	
1-2 hours	-	\$3.00	\$3.00	flat rate
2-3 hours	-	\$4.00	\$4.00	flat rate
3-4 hours	-	\$5.00	\$5.00	flat rate

Page 61 of 147

Name	Legislation	LGA	Year 18/19 Fee (incl. GST)	Year 19/20 Fee (incl. GST)	Unit
PUBLIC CAR PARKING [continued	1]				
4-5 hours	-		\$7.00	\$7.00	flat rate
5-6 hours	-		\$9.00	\$9.00	flat rate
12-24 hours	-		\$14.00	\$14.50	flat rate
6-12 hours	-		\$12.00	\$12.00	flat rate
2 days	-		\$27.00	\$28.00	flat rate
3 days	-		\$40.00	\$41.00	flat rate
4 days	-		\$53.00	\$54.00	flat rate
5 days	-		\$66.00	\$67.00	flat rate
6 days	-		\$79.00	\$80.00	flat rate
7 days	-		\$83.00	\$85.00	flat rate
Pricing is capped per day thereafter	-		\$12.00	\$13.00	per day
Lost ticket in paid parking area	-		\$83.00	\$90.00	each
Rental car allocated parking (terminal car park)	-		\$1,253.00	\$1,280.00	per bay
Rental car remote parking lot – Passenger Vehicle	-		\$686.00	\$700.00	per bay
Rental car remote parking lot – Small Truck or Bus (GVM less than or equal to 4.5 tonnes)			\$860.00	\$880.00	per bay
Rental car remote parking lot – Small Truck or Bus (GVM great than 4.5 tonnes)			E	By arrangement	per bay
OTHER FEES AND CHARGES					
Airside activities charges – airside supervision			\$67.00	\$69.00	per hour
Replacement (front of terminal) access label for authorised vehicles e.g. taxi or shuttle bus			\$31.00	\$32.00	each
AIRPORT COMMERCIAL FEES					
GA Hangars – ground rental of site leases over 600m2	-		\$0.00	\$8.50	per metre
Airline check-in lease – per desk	-			y valuation and cial agreement	per month
Rental car desk lease – per desk	-		\$360.00	\$360.00	per month
Concessionaire leases	-			y valuation and cial agreement	

continued on next page ...

GA Hangars – ground rental of site leases up tp 600m2

Terminal Building occupancy lease

Aviation Industry occupancy lease

Hangar 161 occupancy leases

per metre

\$9.50

Determined by valuation and a commercial agreement

Determined by valuation and a commercial agreement

Determined by valuation and a commercial agreement

\$9.50



AIRPORT COMMERCIAL FEES [continued]

Royal Flying Doctor Service Queensland -	Determined by valuation and	
Ambulance Service	a commercial agreement	

ART GALLERY

COMMISSION

Groups that conduct self-managed selling activities in the Access Studio will be exempt of the commission charge in lieu of providing an agreed service to the Art Gallery

artwork commissi	Continuosion charges on an saids of	25% commission – each
------------------	-------------------------------------	-----------------------------

GENERAL

Hire of Artist in Residence Apartment – - One Off Cleaning Fee	\$22.00	\$23.00	Per Booking
One off cleaning fee to be charged per booking.			
Hire of Artist in Residence Apartment – - Per night	\$51.00	\$53.00	per night
Hire of frames per frame	\$3.10	\$3.20	per day
Hire of easels (each)	\$4.10	\$4.20	per day
Hire of plinths (each)	\$4.10	\$4.20	per day

HIRE OF GALLERY ONE

BRAG Hire is either for the Ground Floor or Level One, not both.

Weekday evening hire is available between the hours of 5:00pm - 9:30pm (Setup may commence from 4:00pm, pack-up must be completed by 9:30pm)

Weekend evening hire is available between the hours of 1:00pm - 9:30pm (setup may commence from 12:00pm, pack-up must be completed by 9:30pm)

Requests to hire whole of building must be submitted in writing to the gallery for consideration.

Hire of Gallery One for weekday evening function for functions with 30 guests or less	-	\$106.00	\$109.00	per hour
Hire of Gallery One for weekday evening function for 30-100 guests	-	\$211.00	\$217.00	per hour
Hire of Gallery One for weekday evening function for 100-300 guests	-	\$327.00	\$336.00	per hour
Hire of Gallery One for weekend evening function for up to 30 guests	-	\$141.00	\$145.00	per hour
Hire of Gallery One for weekend evening function for 30 – 100 guests	-	\$280.00	\$287.00	per hour
Hire of Gallery One for weekend evening function up to 100 – 300 guests	-	\$420.00	\$431.00	per hour

Page 63 of 147



HIRE OF CHILDERS ART SPACE

GALLERY

Weekday evening hire is available between the hours of 4:30pm - 9:00pm (Setup may commence from 4:00pm, pack-up must be completed by 9:00pm)

Weekend evening hire is available between the hours of 3:30pm - 9:00pm (setup may commence from 3:00pm, pack-up must be completed by 9:00pm)

Monday to Friday evening up to 30 guests	-	\$73.00	\$75.00	per hour
Monday to Friday evening 30-100 guests	-	\$146.00	\$150.00	per hour
Monday to Friday evening 100-200 guests	-	\$219.00	\$225.00	per hour
Saturday & Sunday evening up to 30 guests	-	\$146.00	\$150.00	per hour
Saturday & Sunday evening 30-100 guests	-	\$219.00	\$225.00	per hour
Saturday & Sunday evening 100-200 guests	-	\$292.00	\$300.00	per hour

BRAG MEETING ROOM

Fee is for any hire between 0 Hours to 8 Hours

Hire of BRAG Meeting Room - \$11.00 \$12.00 per day

BUILDING

COMPETITIVE BUILDING FEES - PART A

These fees are confidential and are not to be released because of competitive nature.

- (a) To enable Councils Building Certification Group to complete with Private Certifiers and to provide for great flexibility in the pricing of fees for Developments, Council acknowledges the following fees as a general basis of charging and authorises Council Building Certifiers to price application fees on merit. The pricing structure is to be based upon floor area, number of storeys, assessment time, travel distance and inspections required for individual applications in a manner similar to that used in development the base charges outlined hereafter.
- (b) For the purpose of calculating the fee chargeable for a Building Approval for the erection of new structure, the area shall be the gross area of the structure measure outside the external walls and including the area of any veranda, pergola or roofed terrace.
- (c) For the purpose of calculating the fee chargeable for a Building Approval for alterations and/or additions to an existing structure, the gross area shall be deemed to be the area of all room, compartments, or verandas, proposed to be altered or added, measured outside the external walls, if any, including soffits.
- (d) When, in the opinion of the Building Certifier, a building is such that the measurements of its floor area do not provide an equitable basis of assessment of building fees, the Council may assess special building fees of such amount as are considered reasonable.
- (e) For the purpose of calculating fees, a car parking area under a multi-unit building shall be considered a storey.
- (f) The following fees are inclusive of GST (Note: The Lodgement Fee is not included but is to be added to fee calculated).

continued on next page ... Page 64 of 147



COMPETITIVE BUILDING FEES – PART A [continued]

Registered Non-profit Organistions -	The applicable assessment fee for development applications, referrals, requests or other applications under Chapter 3 of the Planning Act 2016, for Registered Non-profit Organisations, will be subject to the provisions of Section 38 and 40 of the Planning Regulation 2017.
	Last YR Fee The applicable assessment fee for development applications, referrals, requests or other applications under Chapter 3 of the Planning Act 2016, for Registered Non-profit Organisations, will be subject to the provisions of Section 38
	and 40 of the Planning Regulation 2017.

CLASS 1A (DWELLING, DUPLEX, TOWNHOUSE)

First 100m2	-	\$2,843.75	\$2,914.85	each
For a house up to 100m2 (includes 4 insp	ections)			
101m2 to 200m2	-	\$3,490.00	\$3,580.00	each
For a house between 101m2 - 200m2 (inc	cludes 4 inspections)			
For each m2 over 201m2	-	\$3,880.00	\$3,980.00	each
For a house over 201m2 (includes 4 inspe	ections)			

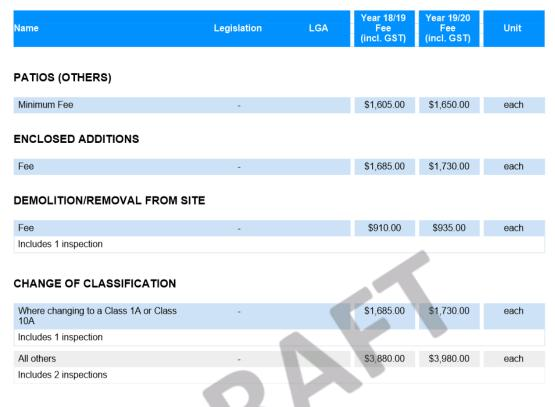
CLASS 1A (ADDITIONS)

Fee	-	\$1,815.00	\$1,865.00	each
Includes 2 inspections				

PATIOS (ENGINEERED)

Minimum Fee -	\$1,360.00	\$1,395.00	each
Includes 2 inspections			

Page 65 of 147



CLASS 10A BUILDINGS

NEW BUILDINGS/ADDITIONS- WITH ENGINEERING CERTIFICATES

Fee		\$1,35	5.00 \$1,390.00	each
Includes 2 inspections				

NEW BUILDINGS/ADDITIONS - WITHOUT ENGINEERING CERTIFICATES

Fee	-	\$1,605.00	\$1,650.00	each
Includes 2 inspections				

LAWNLOCKERS & FERNERIES

Lawnlocker Fee only applies where an application is required by the Building Act.

Currently, where a lawnlocker is located in a Wind Region C (tropical cyclone area) mentioned in AS 1170.2 SAA Wind Loading Code or a lawnlocker is located outside of Wind Region C and is larger than 10 square metres or has a height of more than 2.4 metre or has a mean height of more than 2.1m or has any side is longer than 5m - Building Regulation 2006, Schedule 1.

Fee	-	\$780.00	\$800.00	each
Includes 1 inspection				

Page 66 of 147



These fees are not subject to an additional lodgement fee.

BUILDING INSPECTION FEE

Additional Inspection Fee (e.g. follow-up inspection, additional inspection stage)	\$494.00	\$510.00	each
At request of Private Certifier -	\$494.00	\$510.00	each

Page 67 of 147



Note: This is NOT a Pool Safety Inspection fee. However, at the discretion of the Development Assessment Manager this fee may be used in conjunction with other Pool Safety Inspection Fees.

Fee - \$1,295.00 \$1,330.00 each

POOL SAFETY INSPECTION

Note: The cost of the State Government's Pool Safety Certificate Number must be added to the cost of the Pool Safety Inspection

Fee	-	\$780.00	\$800.00	each
Re-inspection (follow-up after issue of Nonconformity Notice)	-	\$390.00	\$400.00	each

EXTENSION TO CURRENCY PERIO (PERCENTAGE OF CURRENT FEE)

CLASS 1A (NEW - DETACHED DWELLING, DUPLEX, TOWNHOUSES)

Fee	\$520.00	\$535.00	each
-----	----------	----------	------

CLASS 1-9 BUILDINGS (NEW & ADDITIONS – EXCLUDING DETACHED DWELLINGS, DUPLEX, TOWNHOUSES)

Fee -	\$520.00	\$535.00	each
CLASS 1A (ADDITIONS - DETACHED DWELLII	NG, DUPLEX, TOWNHOUSES)		
Fee -	\$520.00	\$535.00	each
CLASS 10 BUILDINGS OR STRUCTURES			

\$520.00

\$535.00

ONSITE ASSESSMENTS

Fee

Determination of Bushfire Attack Level - (including issue of Form 15)	\$1,425.00	\$1,465.00	each

LODGEMENT OF AMENDED PLAN (MINIMUM FEE)

CLASS 1A AND 10

Fee	-	\$390.00	\$400.00	each

Page 68 of 147



CERTIFICATE OF CLASSIFICATION FOR A CLASS 2 TO CLASS 9 BUILDING ERECTED PRIOR TO THE COMMENCEMENT OF THE BUILDING ACT 1975

Fee	-	\$1,235.00	\$1,270.00	each
Includes 1 inspection				

CEMETERIES

If a provision is not listed a fee will be determined by Council at that time

NOTE 1: If additional equipment and manpower is required to prepare a grave - costs will apply on an hourly basis determined at the time of requirement.

NOTE 2: Monumental Fee and/or Conversion Fee to be added if not paid previously.

NOTE 3: No reserving Plots in RSL Lawn.

NOTE 4: Funeral Directors are to phone Cemetery Administration for confirmation of time availability prior to completing the funeral arrangements. Application for Interment/Placement (IMS Doc: FM-7-073) are to be sent to the Cemetery Office for acknowledgement & confirmation of arrangements.

NOTE 5

- (a) For all new graves 6 working hours notice is to be given.
- (b) For reopening of grave in Lawn Sections 6 working hours notice is to be given.
- (c) For opening or reopening of grave in General Sections 18 working hours notice is to be given.
- (d) For ashes interment in Lawn Sections 4 working hours notice is to be given.
- (e) For ashes interment in all other Sections 12 working hours notice is to be given.
- NOTE 6: Reserves in Rock Gardens do not have a reserve plaque.
- NOTE 7: Headstone Inspections fee is included in all new lawn prices.
- NOTE 8: Funeral Directors are to ensure that the mourners leave the gravesite area without delay to enable the backfill to be completed.

Page 69 of 147

Name Legislation LGA	Year 18/19 Fee (incl. GST)	Fee	Unit	
----------------------	----------------------------------	-----	------	--

ALL CEMETERIES

GENERAL CEMETERY GRAVE RESERVATIONS

Reserve Single Plot – 2.7 metres x 1.2 - metres	\$1,030.00	\$1,060.00	each
Reserve Double Plot – 2.7 metres x 2.4 - metres	\$1,870.00	\$1,920.00	each

GENERAL CEMETERY SECTIONS – PRIVATE & PUBLIC (SEE NOTE 1, 2, 4 & 5)

Single New Grave – 1 Burial only (depth - 1.5 metres) (paupers)	\$1,520.00	\$1,560.00	each
Single New Grave – 1st Burial only – up to two Burials	\$1,965.00	\$2,015.00	each
Double New Grave – 1st Burial – Up to four Burials	\$2,260.00	\$2,320.00	each
Private Opening – 1st Burial – Single & - Double (See Note 1 & 2)	\$1,870.00	\$1,920.00	each
Private Opening with Ledger – 1st Burial	\$2,065.00	\$2,120.00	each
Private Opening with Concrete – 1st Burial – Single & Double (See Note 1)	\$2,305.00	\$2,365.00	each
Private Re-open – Single & Double (See - Note 2)	\$1,520.00	\$1,560.00	each
Private Re-open with Ledger – Single & - Double	\$1,735.00	\$1,780.00	each
Private Re-open with Concrete – Single - & Double	\$1,940.00	\$1,990.00	each
Public Re-open converted to Private – - 2nd Burial	\$1,635.00	\$1,680.00	each
Interment in Vault (Not applicable - Childers & Gin Gin)	\$220.00	\$226.00	each

CHILDREN'S (SEE NOTE 4 & 5)

Children's Burial to 5 year – 1st Burial – - Purchased Private	\$723.00	\$745.00	each
Re-open Children's Burial to 5 years – - Public to Private (See Note 2)	\$683.00	\$705.00	each
Re-open Children's Burial to 5 years – - Private	\$504.00	\$520.00	each

RESERVES (VAULTS BUNDABERG ONLY)

Reserve Vault Ground – Single – 2.7	\$1,250.00	\$1,285.00	each
Reserve Vault Ground – Double – 2.7 enetres x 3 metres	\$2,180.00	\$2,235.00	each

Page 70 of 147

Name	Legislation	Year 18/19 Fee (incl. GST)		
		(IIICI. GG I)	(IIICI. GGT)	

LAWN CEMETERY SECTION – HEADSTONES ARE TO BE ERECTED WITHIN $6\ \mathrm{MONTHS}$ OF INTERMENT

LAWN (SEE NOTE 4 & 5)

New Lawn Grave – 1st Burial (Up to 2 burials) – including vases	-	\$2,225.00	\$2,285.00	each
New Lawn Grave selected for Burial – 1st Burial – Machine dug at time selected	-	\$2,475.00	\$2,540.00	each
Open Reserve Plot for 1st Burial	-	\$1,520.00	\$1,560.00	each
Re-Open for 2nd Burial	-	\$1,520.00	\$1,560.00	each
Reservation of Plot – Up to two Burials (See Note 3) Machine dug at time of reservation	-	\$1,520.00	\$1,560.00	each

CHILDREN'S – HEADSTONES ARE TO BE ERECTED WITHIN 6 MONTHS OF INTERMENT (SEE NOTE 4 & 5)

New Children's Lawn to 5 years – 1st Burial – Up to two Burials – including vases	-	\$977.00	\$1,005.00	each
Re-open children's Lawn to 5 years	-	\$504.00	\$520.00	each
Remembrance Plaque (100mm x 100mm)		\$385.00	\$395.00	each

ASHES SECTIONS

BUNDABERG COLUMBARIUM - ALL INCLUDE COST OF PLAQUE (SEE NOTE 4 & 5)

Single Niche – Includes cost of plaque & - key	\$1,245.00	\$1,280.00	each
Double Niche – Includes cost of plaque & - key	\$1,380.00	\$1,415.00	each
Dual Placement in Double Niche – - Includes cost of plaque & key	\$1,485.00	\$1,525.00	each
2nd Placement – Includes cost of plaque -	\$870.00	\$895.00	each
Placement in Single Reserve – Includes - cost of plaque	\$870.00	\$895.00	each
Placement in Double Reserve – Includes - cost of plaque	\$1,020.00	\$1,050.00	each
Removal & Transfer – Ashes	\$265.00	\$272.00	each
Reservation – Single Niche	\$580.00	\$595.00	each
Reservation – Double Niche	\$680.00	\$700.00	each
Key to Columbarium -	\$20.00	\$21.00	each
Photos – Ceramic -	\$145.00	\$149.00	each
Photos – Plaque overlay	\$145.00	\$149.00	each

MEMORIAL WALLS - ALL INCLUDE COST OF PLAQUE (SEE NOTE 4 & 5)

Single Niche – Includes cost of plaque -	\$1,245.00	\$1,280.00	each	

Name	Legislation	LGA	Year 18/19 Fee (incl. GST)	Fee	Unit
			(IIICI. GS I)	(IIICI. GST)	

MEMORIAL WALLS - ALL INCLUDE COST OF PLAQUE (SEE NOTE 4 & 5) [continued]

Double Niche – Includes cost of plaque		\$1,380.00	\$1,415.00	each
Single/double Niche granite back plate – includes cost of plaque	-	\$1,965.00	\$2,015.00	each
Family Niche granite back plate – includes cost of plaque	-	\$3,140.00	\$3,220.00	each
Reservation – Single Niche	-	\$580.00	\$595.00	each
Reservation – Double Niche	-	\$680.00	\$700.00	each
Reservation – Single/Double Niche granite back plate	-	\$910.00	\$935.00	each
Reservation – Family Niche granite back plate	-	\$1,820.00	\$1,870.00	each
Placement in Reserve – Includes cost of plaque	-	\$870.00	\$895.00	each
Placement in Reserve – Single/Double Niche granite back plate – includes cost of plaque	-	\$1,255.00	\$1,290.00	each
Placement in Reserve – Family Niche granite back plate – includes cost of plaque		\$1,435.00	\$1,475.00	each
Second, third and fourth placement Double/Family Niche granite back plate – includes cost of plaque		\$965.00	\$990.00	each
Removal & Transfer – Ashes all Memorial Walls		\$265.00	\$272.00	each
Remembrance Plaque (150mm x 100mm)		\$520.00	\$535.00	each
Photos – Ceramic		\$145.00	\$149.00	each
Photos – Plaque overlay		\$145.00	\$149.00	each

ROCK GARDENS - INCLUDES COST OF PLAQUE (SEE NOTE 4, 5 & 6)

P1	-	\$1,610.00	\$1,655.00	each
P1 – 2nd Placement	-	\$1,215.00	\$1,250.00	each
P1 – Reserve	-	\$860.00	\$885.00	each
P2	-	\$1,995.00	\$2,045.00	each
P2 – 2nd Placement	-	\$1,215.00	\$1,250.00	each
P2 – Reserve	-	\$990.00	\$1,015.00	each
P3	-	\$2,360.00	\$2,420.00	each
P3 – 2nd Placement	-	\$1,245.00	\$1,280.00	each
P3 – Reserve	-	\$1,160.00	\$1,190.00	each
P4	-	\$2,845.00	\$2,920.00	each
P4 – up to 4 placements	-	\$1,285.00	\$1,320.00	each
P4 – Reserve	-	\$1,680.00	\$1,725.00	each
P5	-	\$4,645.00	\$4,765.00	each
P5 – 4 or more placements	-	\$2,340.00	\$2,400.00	each
P5 – Reserve	-	\$2,080.00	\$2,135.00	each
P5 – Feature Position	-	\$5,240.00	\$5,375.00	each

Name	Legislation	LGA	Year 18/19 Fee (incl. GST)	Fee	Unit
			(IIICI. GS I)	(IIICI. GST)	

ROCK GARDENS – INCLUDES COST OF PLAQUE (SEE NOTE 4, 5 & 6) [continued]

P5 – Feature Position Reserve	-	\$3,410.00	\$3,500.00	each
Main Feature Rock	-	\$6,585.00	\$6,750.00	each
Main Feature Rock – 4 or more placements	-	\$2,335.00	\$2,395.00	each
Main Feature Rock Reserve	-	\$5,195.00	\$5,325.00	each
Dual Placement of Ashes	-	\$110.00	\$113.00	each
Removal & Transfer – Ashes	-	\$289.00	\$297.00	each
Photos – Ceramic	-	\$145.00	\$149.00	each
Photos – Plaque overlay	-	\$145.00	\$149.00	each

ROSE GARDENS & OTHER PLAQUES ARE TO BE ERECTED WITHIN 6 MONTHS OF INTERMENT (SEE NOTE 4 & 5) (EXCLUDES 3.1.1.4.3)

Ashes Interment – Plus cost of granite plaque	-	\$720.00	\$740.00	each
2nd Interment – Plus cost of granite plaque		\$350.00	\$359.00	each
Dual Interment – Plus cost of granite plaque		\$840.00	\$865.00	each
Interment in Reserve – Plus cost of granite plaque		\$350.00	\$359.00	each
Removal & Transfer – Ashes		\$290.00	\$298.00	each
Reservation – All are doubles		\$375.00	\$385.00	each

ASHES - OTHER (SEE NOTE 4 & 5)

Ashes Interment – in Lawn	\$290.00	\$298.00	each
Ashes Interment – in General (soil only) - (See Note 2)	\$290.00	\$298.00	each
Ashes Interment – Breaking Concrete - pathways (See Note 1 & 2)	\$475.00	\$487.00	each
Ashes Interment – Under Concrete emonuments (See Note 1 & 2)	\$445.00	\$457.00	each
Ashes Interment – Breaking Concrete - monuments (See Note 1 & 2)	\$470.00	\$482.00	each
Removal & Transfer – Lawn & General (soil only)	\$289.00	\$297.00	each
Removal & Transfer – in General Section -		determined by hat time (\$342 minimum)	each

ASHES INTERNMENT – IN COFFIN AT THE TIME OF A BURIAL (FM-7-074 CEMETERY DECEASED INFORMATION FORM REQUIRED)

Discretionary Scattering	-	\$140.00	\$144.00	each
Discretionary Scattering & Remembrance Plaque (150mm x 100mm)	-	\$645.00	\$665.00	each
Dual Placement of Ashes	-	\$115.00	\$118.00	each

Page 73 of 147

Name	Legislation	LGA	Year 18/19 Fee (incl. GST)	Year 19/20 Fee (incl. GST)	Unit
MEMORIALS - FORESHORE & OTH	IER AREAS				
Bench Seat with plaque (standard size of plaque 180mm x 180mm)	-		\$2,475.00	\$2,540.00	each
Table with bench seats and plaque (standard size of plaque 180mm x 180mm)	-		\$4,120.00	\$4,225.00	each

RETURN SERVICES SECTION – OFFICIAL AUSTRALIAN WAR GRAVE PLAQUES SUPPLIED BY VETERAN AFFAIRS

RETURN SERVICE SECTION – GENERAL

Photos – Plaque overlay

New Grave – Up to 2 Burials	-	\$1,935.00	\$1,985.00	each
Re-Open	-	\$1,481.00	\$1,520.00	each
Re-Open with Ledger	-	\$1,688.01	\$1,735.00	each
Re-open with Concrete	-	\$1,891.00	\$1,940.00	each

RETURN SERVICE SECTION – LAWN

Lawn Grave – Up to two Burials – Includes 2 vases in beam	\$2,168.	00 \$2,225.00	each
Re-Open	\$1,481.	00 \$1,520.00	each

RETURN SERVICE SECTION - ASHES - ALL ARE SINGLE PLACEMENTS

Memorial Wall – single niche – OAWG plaque supplied by Veteran Affairs (refer to 3.1.1.3.2 for non OAWG)	\$804.00	\$825.00	each
Rock Garden – OAWG plaque supplied - by Veteran Affairs (refer to 3.1.1.3.3 for non OAWG)	\$804.00	\$825.00	each
Rose Garden – OAWG plaque supplied - by Veteran Affairs (refer to 3.1.1.3.4 for non OAWG)	\$701.00	\$720.00	each
Ashes Interment – in RSS Lawn -	\$281.00	\$289.00	each
Ashes Interment – in RSS General (soil - only) (See Note 2)	\$281.00	\$288.00	each

EXHUMATIONS (DOES NOT INCLUDE GOVERNMENT FEES)

Lawn Sections	-	Fee to be determined by Council at that time (\$3797 minimum)	each
General Sections	-	Fee to be determined by Council at that time (\$3797 minimum)	each

Page 74 of 147

\$149.00

\$145.00

lame	Legislation	LGA	Year 18/19 Fee	Year 19/20 Fee	Unit
			(incl. GST)	(incl. GST)	
PERMISSION TO ERECT - MONUM	ENT – HEADSTO	NES – ENCI	LOSE PRIVAT	TE GRAVES	
General Grave	-		\$256.00	\$263.00	each
Vault	-		\$469.00	\$481.00	each
Lawn Headstone Inspection Fee	-		\$82.00	\$85.00	each
CONVERSION, TENDING GRAVES,	OVERSIZE GRA	VES & SHO	RT NOTICE		
Convert Grave from Public to Private	-		\$212.00	\$218.00	each
American Type Casket and extra width Coffin	-		\$249.00	\$256.00	each
Sinking Graves over 1.8 metres (Maximum 2.43 metres)	-		\$249.00	\$256.00	each
Tending Graves per annum 2.7 metres x 1.2 metres	-		\$147.00	\$151.00	each
Tending Graves per annum 2.7 metres x 2.4 metres	-		\$212.00	\$218.00	each
Tending Graves per annum 2.7 metres x 3.6 metres	-		\$234.00	\$240.00	each
Short Notice for Burials			\$227.00	\$233.00	each
Interment After Hours After Hours Burial Confirmations			\$227.00 \$249.00	\$233.00 \$256.00	each each
ASHES			\$245.00	\$250,00	Gacii
Saturday			\$308.00	\$316.00	each
Sunday and All Public Holidays			\$439.00	\$450.00	each
Suriday and Air Fubile Holidays	-		Ψ433.00	Ψ430.00	Gacii
BURIAL					
BURIAL					
	_		\$760.00	\$780.00	each
Saturday	- -		\$760.00 \$1,372.00	\$780.00 \$1,410.00	each
Saturday	-		,		
Saturday Sunday and All Public Holidays	-		,		
Saturday Sunday and All Public Holidays	-		,		
Saturday Sunday and All Public Holidays SEARCH & OTHER FEES Inspection or extracts from Burial Register Copy	- - -		\$1,372.00	\$1,410.00	each
Saturday Sunday and All Public Holidays SEARCH & OTHER FEES Inspection or extracts from Burial Register Copy	- - - -		\$1,372.00 \$54.00	\$1,410.00 \$56.00	each each
Saturday Sunday and All Public Holidays SEARCH & OTHER FEES Inspection or extracts from Burial Register Copy Inspection of Plans Copy of Plans (Where available)	- - - -		\$1,372.00 \$54.00 \$38.00	\$1,410.00 \$56.00 \$39.00	each each
Saturday Sunday and All Public Holidays SEARCH & OTHER FEES Inspection or extracts from Burial Register Copy Inspection of Plans	- - - - -		\$1,372.00 \$54.00 \$38.00 \$54.00	\$1,410.00 \$56.00 \$39.00 \$56.00	each each per copy
Saturday Sunday and All Public Holidays SEARCH & OTHER FEES Inspection or extracts from Burial Register Copy Inspection of Plans Copy of Plans (Where available) Certificate of Right of Burial Search Fee – walk in	- - - - - -		\$1,372.00 \$54.00 \$38.00 \$54.00 \$54.00	\$1,410.00 \$56.00 \$39.00 \$56.00	each each per copy each
Saturday Sunday and All Public Holidays SEARCH & OTHER FEES Inspection or extracts from Burial Register Copy Inspection of Plans Copy of Plans (Where available) Certificate of Right of Burial	- - - - - - -		\$1,372.00 \$54.00 \$38.00 \$54.00 \$17.00	\$1,410.00 \$56.00 \$39.00 \$56.00 \$18.00	each each per copy each each
Saturday Sunday and All Public Holidays SEARCH & OTHER FEES Inspection or extracts from Burial Register Copy Inspection of Plans Copy of Plans (Where available) Certificate of Right of Burial Search Fee – walk in Search Fee – printout			\$1,372.00 \$54.00 \$38.00 \$54.00 \$17.00 \$12.00	\$1,410.00 \$56.00 \$39.00 \$56.00 \$18.00 \$13.00	each each per copy each each

Name	Legislation	LGA	Year 18/19 Fee (incl. GST)	Year 19/20 Fee (incl. GST)	Unit
SEARCH & OTHER FEES [continued]				
Extra Images	-		\$2.40	\$2.50	each
Monumental Assistance i.e. backhoe			\$118.00	\$121.00	each

COMMUNITY CARE

SENIORS HOUSING UNITS AND RESIDENTIAL AGED CARE

Rental for Seniors Village Housing in accordance with Department of Housing Queensland and Social Housing Rent Policy. Rent is calculated from income assessment and market value whichever is cheaper.

MARGARET OLSEN PLACE

Units 1/65 to 12/65 and 1/31 to 17/31 – per State Government Community Housing Rent Policy (Single tenant)	Dependent upon income test	per unit, per week
Units 1/28 to 8/28 – per State Government Community Housing Rent Policy (Couple)	Dependent upon income test	per unit, per week
Units 18/31 to 29/31 – per State Government Community Housing Rent Policy (Single Tenant)	Dependent upon income test	per unit, per week
Units 18/31 to 29/31 (Tenant Couple)	Dependent upon income test	per unit, per week
Units 1/65 to 12/65 and Units 1/31 to 17/31 per State Government Community Housing Rent Policy (Tenant Couple)	Dependent upon income test	per unit, per week
Units 1/28 to 8/28 per State Government Community Housing Rent Policy (Single Tenant)	Dependent upon income test	per unit, per week

KOLAN CENTENARY SENIORS VILLAGE

Unit 17/3 to 20/3 (Tenant Couple)		Dependent upon income test	per unit, per week
Units 7/3 to 16/3 (Single Tenant)	-	Dependent upon income test	per unit, per week
Unit 1/3 to 6/3 (Tenant Couple)	-	Dependent upon income test	per unit, per week
Unit 7/3 to 16/3 (Tenant Couple)	-	Dependent upon income test	per unit, per week
Unit 1/3 to 6/3 (Single Tenant)		Dependent upon income test	per unit, per week
Unit 17/3 to 20/3 (Single Tenant)	-	Dependent upon income test	per unit, per week

KOLAN GARDENS AGED CARE FACILITY

continued on next page ...

Page 76 of 147



KOLAN GARDENS AGED CARE FACILITY [continued]

Daily Care fees per Federal Government - Policy	As per policy
Concessional fees per Federal Government Policy and Asset Testing	
Funded Respite Room per Government Policy	
Non Funded respite room fees determined and retained by Facility Managers per L	ease Agreement
Accommodation Bonds per Federal Policy	

COMMUNITY CARE SERVICES – HOME AND COMMUNITY CARE (HACC) AND DISABILITY SERVICES QUEENSLAND (DSQ) CLIENT TRANSPORT AND HINTERLAND DAY RESPITE

Client Transport – over 15km	-	\$17.00	\$17.00	per occasion
Client Transport – additional trips exceeding 2 locations	-	\$2.50	\$3.00	per occasion
Day Program Childers & Gin Gin with transport within 5km		\$17.00	\$17.50	per occasion
Day Program Childers and Gin Gin with transport within 15km		\$20.00	\$20.50	per occasion
Day Program Childers and Gin Gin with transport over 15km		\$24.00	\$24.50	per occasion
Client Transport – up to 5km		\$6.50	\$6.50	per occasion
Client Transport 5km to 15km		\$13.00	\$13.00	per occasion

HACC AND DSQ SERVICES

HACC and DSQ Service fees are negotiated with clients in accordance with User Rights Principles, ability of clients to pay and as services are predominantly Government subsidised.

The listed fees are a guide for clients and are generally maximum fees possible. Fees may vary depending on transport needs (distance), if meals are provided at day respite and if contractors are used at cost for home maintenance etc.

Client Service – Personal Care	-	\$6.50	\$7.00	per occasion
Client Service – Social Support	-	\$9.50	\$10.00	per hour
Client Service – Domestic Assistance		\$9.50	\$10.00	per hour
Client Service - In Home Respite	-	\$9.50	\$10.00	per hour

GRACIE DIXON RESPITE CENTRE

Daily Fee for Gracie Dixon Day Program -	\$17.00	\$17.50	per occasion
Gracie Dixon Day Program Outing no - lunch provided -	\$14.00	\$14.50	per occasion
Bargara Day Program Sessions -	\$9.50	\$10.00	per occasion
Gracie Dixon Day Program Transport - within 5km radius	\$3.00	\$3.00	per occasion
Senior Citizens Room up to 4 hours hire - of Hall and Kitchen -	\$73.00	\$73.00	per half day or night

Name Legislation LG/	Fee	Year 19/20 Fee (incl. GST)	Unit
----------------------	-----	----------------------------------	------

GRACIE DIXON RESPITE CENTRE [continued]

Senior Citizens Room up to 8 hours hire - of Hall and Kitchen – Community Group	\$77.00	\$77.00	per half day or night
Community Group is 50% of Total Hire Fee - excludes Bonds			
Senior Citizens Room Up to 8 hours hire - of Hall and Kitchen -	\$153.00	\$153.00	per half day or night
Senior Citizens Room up to 4 hours hire - of Hall and Kitchen – Community Group	\$37.00	\$37.00	per half day or night
Community Group is 50% of Total Hire Fee - excludes Bonds			

NEIGHBOURHOOD CENTRE (NHC) SERVICES

Not-for-Profit is 50% of Total Hire Fee - excludes Bonds.

Schools - 25% off Total Hire Fees - excludes Bonds.

Gin Gin NHC – Child & Family Space Zone 1 & 2	-	\$0.00	\$113.00	per day
Gin Gin NHC – Child & Family Space Zone 1 & 2 half day		\$0.00	\$72.00	per half day
Gin Gin NHC – Child & Family Space Zone 1 (carpet area)		\$0.00	\$72.00	per day
Gin Gin NHC – Child & Family Space Zone 1 (carpet area) half day		\$0.00	\$41.00	per half day
Gin Gin NHC – Child & Family Space Zone 2 (vinyl space)		\$0.00	\$72.00	per day
Gin Gin NHC -Child & Family Space Zone 2 (vinyl space) half day		\$0.00	\$41.00	per half day
Gin Gin NHC – General Room Hire (Funded Providers & Commercial)		\$50.00	\$52.00	per occasion
Gin Gin NHC – General Room Hire half day	-	\$30.00	\$31.00	per half day
Gin Gin NHC – H H Innes Room Hire	-	\$70.00	\$72.00	per occasion
Gin Gin NHC – H H Innes Room Hire half day	-	\$40.00	\$41.00	per half day
Gin Gin NHC – SH Flanders Room	-	\$70.00	\$72.00	per day
Gin Gin NHC – SH Flanders Room Half Day	-	\$40.00	\$41.00	per half day
Childers NHC – General Room Hire – Commercial rooms 12 Office; and Foyer Office	-	\$50.00	\$52.00	per day
Childers NHC – General Room Hire – Commercial rooms 12 Office; and Foyer Office half day	-	\$30.00	\$31.00	per half day
Childers NHC – General Room Hire – Commercial Meeting Room; and Respite Room	-	\$70.00	\$72.00	per day
Childers NHC – General Room Hire – Commercial Meeting Room; and Respite Room	-	\$40.00	\$41.00	per half day
Neighbourhood Centre – Photocopy service – single copy A3 colour	-	\$0.80	\$0.80	per page

continued on next page ...

Page 78 of 147

Name	Legislation	LGA	Year 18/19 Fee (incl. GST)	Year 19/20 Fee (incl. GST)	Unit
NEIGHBOURHOOD CENTRE (NHC)	SERVICES [cont	inued]			
Neighbourhood Centre – Photocopy Charges single copy A3 black and white	-		\$0.40	\$0.40	per page
Neighbourhood Centre – Photocopy Charges – single copy A4 black and white	-		\$0.20	\$0.20	per page
Neighbourhood Centre – Photocopy charges – Colour A4 single copy	-		\$0.40	\$0.40	per page
Neighbourhood Centre – Assistance with Resume's	-		\$5.00	\$5.00	each
Neighbourhood Centres – Facsimile transaction for community	-		\$3.50	\$3.50	per transactio
Neighbourhood Centre – Laminating A3	-		\$2.00	\$2.00	each
Neighbourhood Centre – Laminating A4	-		\$1.00	\$1.00	each
Neighbourhood Centre – Binding	-		\$2.00	\$2.00	each
GIN GIN YOUTH CENTRE Commercial Hire – Gin Gin Youth Centre – full day or night	. (\$93.00	\$96.00	per day o night
Gin Gin Youth Centre – up to 4 hours			\$57.00	\$59.00	per half da or night
				407.00	
			\$26.00	\$27.00	per hour
Gin Gin Youth Centre – hourly hire charge Gin Gin Youth Centre office space	12		\$26.00 \$52.00	\$27.00 \$54.00	per hour
charge	R				·
charge Gin Gin Youth Centre office space Gin Gin Youth Centre Office Space half	R		\$52.00	\$54.00	per day
charge Gin Gin Youth Centre office space Gin Gin Youth Centre Office Space half day out by 12 noon	R		\$52.00 \$31.00	\$54.00 \$32.00	per day

DESTINATION AND COMMUNITY EVENTS

CHILDERS' FESTIVAL STALL HOLDERS

Stallholder Fees for Childers Festival (Blue) per 3 x 3 metre site	-	\$289.00	\$289.00	per event
Stallholder Fees for Childers Festival (Pink) per 3 x 3 metre site	-	\$232.00	\$232.00	per event
Stallholder Electricity Charges for Childers Festival	-	\$20.00	\$20.00	per 15amp supply

EVENTS STALL HOLDERS

tallholder Fees for all events –	\$26.00	\$27.00	per event
ot-for-Profit Community Groups per 3x3			
netre site			

Name Legislation I	GA Fee	Year 19/20 Fee (incl. GST)	Unit
--------------------	--------	----------------------------------	------

EVENTS STALL HOLDERS [continued]

Stallholder Fees for all events – Not-for-profit Community Groups per 6x3 metre site	-	\$52.00	\$54.00	per event
Stallholder Fees for all events – Standard site (approx 3 x 3 metre)	-	\$42.00	\$44.00	per event
Stallholder Fees for all events – Large Site (6 x 3 metre)	-	\$82.00	\$88.00	per event
Stallholder Fees for all events – Large Van or Vehicle site	-		As assessed	per event
Stallholder Electricity Charges for all events	-	\$10.00	\$11.00	per 15amp supply

COMMUNITY SERVICES

Stall Holder Fees for all Community	-		poa	
Development Activities		1		

DOG & ANIMAL CONTROL

DAMAGE CAUSED BY ANIMALS TRESPASSING ON PROPERTY

For every head of horses, cattle, sheep, goats or swine.

Charges payable for driving any animals to the pound shall be for every head of animal.

Advertising of impounded animals.

Enclosed property	-	\$23.00	\$24.00	each
Enclosed cultivated property		\$72.00	\$74.00	each
Animal delivery Charges		\$7.60	\$7.80	

HIRE OF ANIMAL CONTROL TRAPS

Cat Trap (maximum of 14 days)	-	\$31.00	\$32.00	only
Dog Trap (maximum of 14 days)	-	\$60.00	\$62.00	only

HALLS & OTHER FACILITIES

BARGARA CULTURAL & COMMUNITY CENTRE

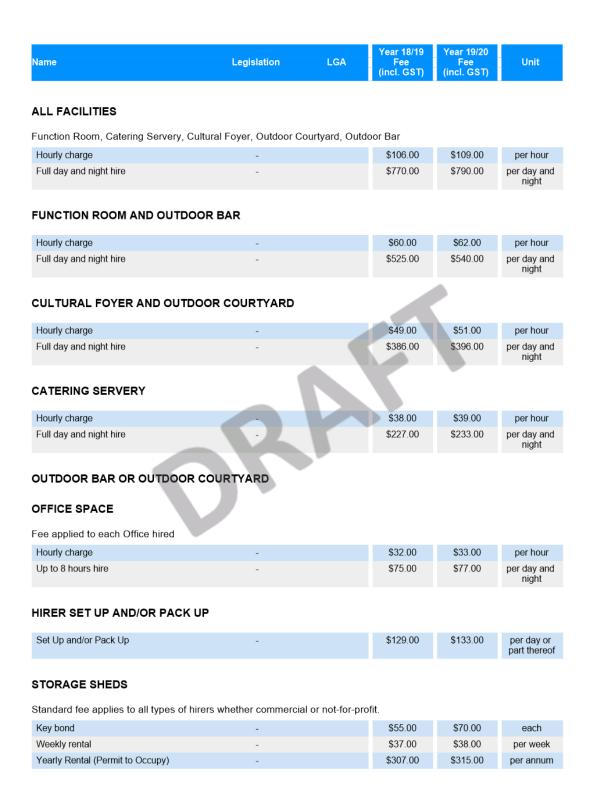
BONDS

Not-for-Profit is 50% of Total Hire Fee - excludes Bonds.

Schools - 25% off Total Hire Fees - excludes Bonds.

Key Bond	-	\$0.00	\$70.00	only
Facility Bond Payable (refund of bond in full is subject to satisfactory condition facility)	-	\$400.00	\$400.00	only

Page 80 of 147



Page 81 of 147



BUXTON HALL

BONDS

Not-for-Profit is 50% of Total Hire Fee - excludes Bonds

Key Bond	-	\$0.00	\$70.00	only
Facility Bond Payable (Refund of bond in full is subject to satisfactory condition of hall)	-	\$300.00	\$300.00	only

HIRER SET UP AND/OR PACK UP

Hire for Set Up and/or Pack Up -	50% of hire fee	per day or part thereof

HIRE

Up to 8 hours hire of Hall & Kitchen	-	\$154.00	\$154.00	per day or night
Up to 8 hours hire of Hall only	-	\$106.00	\$106.00	per day or night
Hire charge for Hall & Kitchen		\$41.00	\$41.00	per hour
Hire charge for Hall only		\$32.00	\$32.00	per hour

CIVIC CENTRE BUNDABERG

BONDS

Not-for-Profit is 50% of Total Hire Fee - excludes Bonds. Schools - 25% off Total Hire Fees - excludes Bonds.

Key Bond	-	\$0.00	\$70.00	only
Facility Bond Payable (Refund of bond full is subject to satisfactory condition (hall)	-	\$400.00	\$400.00	only

ALL FACILITIES

Auditorium, Supper Room, Kitchen and Bar

Up to 8 hours hire	-	\$1,050.00	\$1,080.00	per day or night
Full day and night hire	-	\$1,295.00	\$1,330.00	per day and night

AUDITORIUM

Up to 8 hours hire	-	\$479.00	\$491.00	per day or night
Full day and night hire	-	\$750.00	\$770.00	per day and night

Page 82 of 147

Name	Legislation	LGA	Year 18/19 Fee (incl. GST)	Year 19/20 Fee (incl. GST)	Unit
SUPPER ROOM					
Up to 4 hours hire	-		\$112.00	\$115.00	per half day or night
Up to 8 hours hire	-		\$340.00	\$349.00	per day or night
Full day and night hire	-		\$620.00	\$640.00	per day and night
KITCHEN OR BAR					
Up to 8 hours hire – applied to each area	-		\$294.00	\$302.00	per day or night
HIRER SET UP AND/OR PACK UP					
Hire for Set Up and/or Pack Up	-			50% of hire fee	per day or part thereof
OTHER CHARGES No Discount or Reduction Applies - Waive	ers Not Permitted				
Council Staff fee to set up (Hirer to pack up and re-stack chairs)			\$229.00	\$235.00	each
Council Staff fee to pack up equipment and re-stack chairs			\$123.00	\$127.00	each
Council operated Elevator Platform charge each occasion (Council Staff operation only)			\$123.00	\$127.00	each
Use of 3 phase power outlets	-		\$77.00	\$79.00	each
Beer or wine glasses – must be cleaned and dry after use. Any breakages will be charged at replacement cost.			\$0.70	\$0.80	each
Beer jugs – must be cleaned and dry after use. Any breakages will be charged at replacement cost.	-		\$1.90	\$2.00	each
Hire of drop leads – up to 4 available to hire	-		\$123.00	\$127.00	flat rate
Toilet cleaning – weekend	-		\$168.00	\$173.00	flat rate
EMERGENCY CALL OUTS					
Call out fee if Council Staff are called out to assist hirer for any reason at the Centre			\$106.00	\$109.00	each

CORONATION HALL

No 'Celebratory' Functions Permitted

Page 83 of 147

Name	Legislation	LGA	Year 18/19 Fee (incl. GST)	Year 19/20 Fee (incl. GST)	Unit
BONDS					
Not-for-Profit is 50% of Total Hire Fee - 6	excludes Bonds				
Key Bond	-		\$0.00	\$70.00	only
Facility Bond Payable	-		\$300.00	\$300.00	each
ALL AREAS					
Hire charge per hour for all areas	-		\$36.00	\$37.00	per hour
Up to 4 hours hire of all areas	-		\$65.00	\$67.00	per half day or night
Full day and night hire of all areas	-		\$180.00	\$185.00	per day or night
HIRER SET UP AND/OR PACK UP					
Hire for Set Up and/or Pack Up	-			50% of hire fee	per day or part thereof
ELLIOTT HEADS HALL					
BONDS					
Not-for-Profit is 50% of Total Hire Fee - 6	excludes Bonds				
Key Bond			\$0.00	\$70.00	only
Facility Bond Payable (Refund of bond in full is subject to satisfactory condition of hall)			\$300.00	\$300.00	each
ALL AREAS					
Hourly hire charge for all areas	-		\$26.00	\$27.00	per hour
Up to 4 hours hire of all areas	-		\$57.00	\$59.00	per half day or night
Full day and night hire of all areas	-		\$93.00	\$96.00	per day or night
HIRER SET UP AND/OR PACK UP					
Hire for set up and/or pack up	-			50% of hire fee	per day or part thereof
GIN GIN RSL HALL					
BONDS					
Not-for-Profit is 50% of Total Hire Fee - e	excludes Bonds				
Key Bond	-		\$0.00	\$70.00	only

Page 84 of 147

Name	Legislation	LGA	Year 18/19 Fee (incl. GST)	Year 19/20 Fee (incl. GST)	Unit
BONDS [continued]					
Facility Bond Payable (Refund of bond in full is subject to satisfactory condition of hall)	-		\$300.00	\$300.00	each
ALL AREAS (INCLUSIVE OF BAR)					
Hire charge for all areas per hour	-		\$39.00	\$40.00	per hour
Full day and night hire of all areas	-		\$228.00	\$234.00	per day or night
HALL AND KITCHEN					
Hire charge for Hall & Kitchen	-		\$32.00	\$33.00	per hour
Full day and night Hall & Kitchen	-		\$153.00	\$157.00	per day or night
HIRER SET UP/CLEAN UP					
Hire for set up and/or pack up				50% of hire fee	per day or part thereof

ISIS CULTURAL CENTRE – BOOKINGS AND HIRE FEES PAYABLE ARE TO BE DIRECTED TO CHILDERS KARATE CLUB – WWW.ISISCULTURALCENTRE.COM

BONDS

Not-for-Profit is 50% of Total Hire Fee - excludes Bonds

Schools is 25% off total hire fees - excludes bonds

Key Bond	-	\$0.00	\$70.00	only
Facility Bond Payable (Refund of bond in full is subject to satisfactory condition of hall)	-	\$400.00	\$400.00	each event

CENTRE

Auditorium - Supper Room (includes Kitchen and Bar)

Hourly charge per area	-	\$35.00	\$36.00	per hour
Hourly rate all areas	-	\$50.00	\$52.00	each event
Up to 4 hours hire all areas		\$182.00	\$187.00	each event
Up to 8 hours hire all areas	-	\$332.00	\$341.00	per day or night
Full day and night hire all areas	-	\$429.00	\$440.00	each event
Up to 4 hours hire Supper Room & Kitchen	-	\$135.00	\$139.00	each event
Up to 8 hours hire of Supper Room & Kitchen	-	\$244.00	\$251.00	per day or night

continued on next page ...

Page 85 of 147

Name	Legislation	LGA	Year 18/19 Fee (incl. GST)	Year 19/20 Fee (incl. GST)	Unit
CENTRE [continued]					
Up to 8 hours hire of Auditorium or Supper Room – applied per area	-		\$161.00	\$166.00	per day or night
Up to 4 hours hire of Auditorium or Supper Room – applied per area	-		\$87.00	\$90.00	per half day or night
MEETING ROOM					
Hourly charge	-		\$32.00	\$33.00	per hour
Up to 4 hours hire	-		\$55.00	\$57.00	per half day
Up to 8 hours hire	-		\$81.00	\$84.00	per day or night
Full day and night hire	-		\$153.00	\$157.00	per day and night
HIRER SET UP AND/OR PACK UP					
Hire for set up and/or pack up	-			50% of hire fee	per day or part thereof
EMERGENCY CALL OUTS					
Call out fee if Staff are called out to assist hirer for any reason at the Centre	1		\$101.00	\$104.00	each
AIR-CONDITIONING USE					
Use of air-conditioning all areas	-		\$50.00	\$52.00	per day

MULTIPLEX CONVENTION CENTRE HIRE

- Not-for-Profit is 50% of Total Venue Hire Fee excludes Bonds.
- Schools 25% off Total Venue Hire Fees excludes Bonds

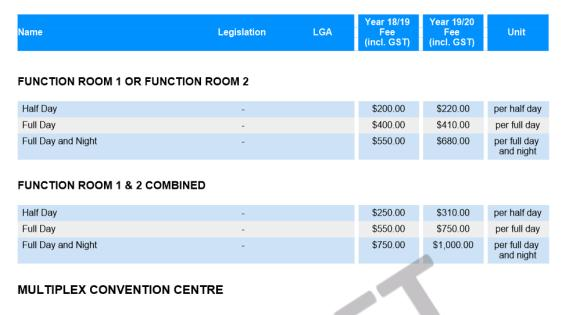
EXHIBITION HALL, SERVERY AND FUNCTION ROOMS

Half Day		\$540.00	\$555.00	Per half day
Full Day	-	\$1,120.00	\$1,155.00	per full day
Full Day and Night	-	\$1,500.00	\$1,540.00	per full day and night

EXHIBITION HALL AND SERVERY

Half Day		\$300.00	\$310.00	per half day
Full Day	-	\$600.00	\$850.00	per full day
Full Day and Night	-	\$800.00	\$1,150.00	per full day and night

Page 86 of 147



OTHER CHARGES



ST GEORGE HALL, SOUTH KOLAN (KOLAN SOUTH STATE SCHOOL IS AGENT FOR BOOKINGS – PHONE 07 4157 7361)

BONDS

Not-for-Profit is 50% of Total Hire Fee - excludes Bonds

Key Bond	-	\$0.00	\$70.00	only
Facility Bond Payable (Refund of bond in full is subject to satisfactory condition of hall)	-	\$300.00	\$300.00	each

ALL AREAS

Hourly charge		\$42.00	\$42.00	per hour
Up to 4 hours hire	-	\$74.00	\$74.00	per half day
Full day and night hire	-	\$150.00	\$150.00	per day or part thereof

HIRER SET UP AND/OR PACK UP

Hire for set up and/or pack up -	50% of hire fee	per day or part thereof

Page 87 of 147

ame Legislation LGA	Year 18/19 Fee (incl. GST)	Fee	Unit	
---------------------	----------------------------------	-----	------	--

BUNDABERG RECREATIONAL PRECINCT

BONDS

No waiver or reduction for Bonds

Key Bond	-	\$0.00	\$70.00	only
Bond – Special Event (high risk activities)		\$10,000.00	\$10,000.00	each
All Grounds & Facilities	-	\$5,500.00	\$5,500.00	each
Individual Facilities	-	\$500.00	\$500.00	each
Individual Areas	-	\$1,000.00	\$1,000.00	each

ALL FACILITIES / GROUNDS

All Grounds and Facilities	-	\$2,220.00	\$2,280.00	per day
Hirer Set Up and/or Pack up (limited to 7 days either side of event)	-		50% of hire fee	per day

GROUNDS / TOILETS ONLY

Cleaning of Toilets & Showers during event	AV		POA	per day
All Grounds & Toilets		\$725.00	\$400.00	per day
North Open Use Area Grounds & Toilets		\$162.00	\$167.00	per day
South Open Use Area Grounds & Toilets		\$162.00	\$167.00	per day
Central Precinct Grounds & Toilets		\$81.00	\$84.00	per day
Canine Group Area Grounds & Toilets		\$81.00	\$84.00	per day

BUILDINGS

Main Pavilion	-	\$430.00	\$441.00	per day
Col McLellan Pavilion	-	\$308.00	\$316.00	per day
Ashmont Building	-	\$148.00	\$152.00	per day
Northern Area Canteen	-	\$148.00	\$152.00	per day
Main Canteen	-	\$186.00	\$191.00	per day
Small Canteen	-	\$148.00	\$152.00	per day
Bar	-	\$147.00	\$151.00	per day
Southern Area Canteen	-	\$148.00	\$152.00	per day
Centre Show Ring Building	-	\$186.00	\$191.00	per day
Cold Rooms	-	\$76.00	\$78.00	per day
Department of Primary Industries Building	-	\$123.00	\$127.00	per day
Open Shelter Shed	-	\$52.00	\$54.00	per day

MEETINGS – ASHMONT BUILDING OR CENTRE SHOW RING MEETING ROOM

Up to 4 hours hire -	\$53.00	\$55.00	per day

continued on next page ... Page 88 of 147



EQUESTRIAN & CATTLE EVENTS

All fees must be read in conjunction with the Bundaberg Recreational Precinct Equestrian Fees Information Sheet. No Fee Reductions Apply to Arena Hire

ARENA HIRE

Additional Drag of Arena surface (No fee reduction or waiver applicable) Business Hours	-	\$0.00	\$100.00	per occasion
Additional Preparation of Arena surface (no fee reduction or waiver applicable) Outside of Business Hours	-		POA	
Additional Preparation of Arena surface (No fee reduction or waiver applicable) Business Hours		\$155.00	\$200.00	per occasion
Hourly rate (min 3 hours, includes day stalls – Private Hirers Only)		\$10.00	\$11.00	per hour (min 3 hrs)
Clinic/daily hire rate (includes day stalls)		\$115.00	\$117.90	per day
Equine event/show or competition rate (includes stables)	0	\$300.00	\$308.00	per day
Non equine event		\$412.00	\$422.30	per day
Set up or pack up		\$50.00	\$52.00	per day

CENTRE SHOW RING HIRE

Centre Show Ring No Fee reduction or Waiver applicable.

Hourly rate (min 3 hrs includes day stalls - - Private Hirers Only)	\$10.00	\$11.00	per hour
Clinic/daily rate (includes day stalls)	\$115.00	\$117.90	per day
Equine event/show or competition - (includes stables)	\$270.00	\$277.00	per day
Non equine event -	\$210.00	\$216.00	per day
Set up or pack up -	\$50.00	\$52.00	per day

EVENTS, SHOWS AND COMPETITIONS - 2 AREAS

Includes Arena & Central Show Ring - includes use of area plus toilets and stables

Equine Event/show or competition -	\$541.00	\$554.50	per day
------------------------------------	----------	----------	---------

CAMPING

ONLY in association with an Event. No Discounts or Fee Reductions Apply.

Any camping that is undertaken which is not as part of an event will require a written application to Council and will be charged at the same rates as applicable to Council Holiday Parks.

continued on next page ... Page 89 of 147

lame	Legislation	LGA	Year 18/19 Fee (incl. GST)	Year 19/20 Fee (incl. GST)	Unit
CAMPING [continued]					
Camping is prohibited in Stables, Day Stal	ls & Cattle Stalls.				
Powered Site	-		\$23.00	\$24.00	per day
Unpowered Site	-		\$17.00	\$18.00	per day
STABLES & STALLS					
Stable or Stall per animal (excluding cleaning)	-		\$9.30	\$9.60	per day
Stable or Stall per animal (includes cleaning)	-		\$20.00	\$21.00	per day o night
Cleaning fee – applied if stables left dirty after hire	-		\$150.00	\$150.00	each ever
Hire of Council owned storage shed	-	NIAL AGILE		\$317.00	per annu
EES ASSOCIATED WITH PERMIT	TO OCCUPY/RE	NTAL AGRE	EMENTS		
under Rental Agreement Hire of Council owned double bay shed under Rental Agreement	-	NIAL ASIL	\$307.00 \$625.00	\$317.00 \$646.01	per annu
under Rental Agreement Hire of Council owned double bay shed under Rental Agreement Annual Permit to Occupy fee – Council supply land for storage purposes only (ie the organisation owns and maintains the shed/building/storage facility not Council). To be calculated based on building footprint in square metres (ie 1.60 x 28 sq metre building footprint =	R	I A A A A A A A A A A A A A A A A A A A	\$307,00		per annu
Hire of Council owned storage shed under Rental Agreement Hire of Council owned double bay shed under Rental Agreement Annual Permit to Occupy fee – Council supply land for storage purposes only (ie the organisation owns and maintains the shed/building/storage facility not Council). To be calculated based on building footprint in square metres (ie 1.60 x 28 sq metre building footprint = total fee) Annual Permit to Occupy fee for Clubhouse – Council supply land, power and water. To be calculated based on building footprint in square metres (ie 6 x 28 sq metre building footprint = total fee)	3		\$307.00 \$625.00	\$646.01	per annur per squar metre
under Rental Agreement Hire of Council owned double bay shed under Rental Agreement Annual Permit to Occupy fee – Council supply land for storage purposes only (ie the organisation owns and maintains the shed/building/storage facility not Council). To be calculated based on building footprint in square metres (ie 1.60 x 28 sq metre building footprint = total fee) Annual Permit to Occupy fee for Clubhouse – Council supply land, power and water. To be calculated based on building footprint in square metres (ie 6 x	3		\$307.00 \$625.00 \$1.70	\$646.01 \$1.80	per square
under Rental Agreement Hire of Council owned double bay shed under Rental Agreement Annual Permit to Occupy fee – Council supply land for storage purposes only (ie the organisation owns and maintains the shed/building/storage facility not Council). To be calculated based on building footprint in square metres (ie 1.60 x 28 sq metre building footprint = total fee) Annual Permit to Occupy fee for Clubhouse – Council supply land, power and water. To be calculated based on building footprint in square metres (ie 6 x 28 sq metre building footprint = total fee)			\$307.00 \$625.00 \$1.70	\$646.01 \$1.80	per annur per squar metre

Hire for charity groups/community - service		No charge	
Hire charge for centre -	\$18.00	\$19.00	per hour

APPLE TREE CREEK SPORTSGROUND - EFFECTIVE FROM 1 JANUARY 2018

All fees are per day (24 hour) or part thereof. Key Bond \$70.00 only

Page 90 of 147

Name	Legislation	LGA	Year 18/19 Fee (incl. GST)	Year 19/20 Fee (incl. GST)	Unit
COMMERCIAL FEES					
All buildings	-		\$116.00	\$119.00	per day or part thereof
All grounds and buildings	-		\$143.00	\$147.00	per day or part thereof
Bump in – bump out per day – limited to 7 days either side of event	-		ŧ.	50% of hire fees	per day
All grounds for use by markets	-		\$50.00	\$52.00	per event
NOT FOR PROFIT FEES All buildings	-		\$58.00	\$60.00	per day or part thereof
All grounds and buildings			\$71.50	\$73.50	
3					part thereof
Bump in – bump out per day – limited to 7 days either side of event	-			50% of hire fees	per day
All grounds for use by markets	-		\$25.00	\$26.00	per event
OTHER FACILITIES / SERVICES					
RACECOURSE					
Bookings at Racecourse Secretary's Office					
Hire charge for Race Club Rental			\$655.00	\$675.00	per meeting

SCHOOL OF ARTS BUILDING MEETING ROOM – GALLERY – RECEPTION ROOM

No facility bond (however damage repairs or additional cleaning costs may apply)

ROOM 1M

Not-for-Profit is 50% of Total Hire Fee

Hire charge for stables – per horse (less 50% commission paid)

Hire charge for stables - per horse (less

50% commission paid)

Up to 4 hours hire	-	\$54.00	\$56.00	per half day
Up to 8 hours hire	-	\$103.00	\$106.00	per day

\$32.00

\$93.00

\$33.00

\$96.00

per week

per month

GALLERY GROUND FLOOR 1G (COMMUNITY EXHIBITIONS)

Up to 4 hours hire	\$0.00	\$25.00	per half day
Up to 8 hours hire	\$0.00	\$50.00	per day
Hire charge for community hire – weekly	\$222.00	\$230.00	per week

Page 91 of 147

Name	Legislation	LGA	Year 18/19 Fee (incl. GST)	Year 19/20 Fee (incl. GST)	Unit
ROOM 2R					
Up to 4 hours hire	-		\$65.00	\$67.00	per half day
Up to 8 hours hire	-		\$130.00	\$134.00	per half day
ROOM 1A					
Up to 4 hours hire	-		\$31.00	\$32.00	per half day
Up to 8 hours hire	-		\$57.00	\$59.00	per day
KEY BOND					
No Facility Bond					
Key Bond	-		\$0.00	\$70.00	only
DAPH GEDDES PARK Split into 5 zones. Zone 1 is the shared toilet and shower block which is available to all hirer's at no cost. ZONES GENERAL					
Fee applicable per zone - includes use of	of Zone 1. Not for Pro	ofit is 50% of to	tal hire fee		
Key Bond			\$0.00	\$70.00	only
Full day and night hire applicable for each zone – private use			\$75.00	\$77.00	per day and night
Full day and night hire applicable per zone – commercial use			\$191.00	\$196.00	per day and night
HIRER SET UP AND/OR PACK UP					
Set up and/or pack up	-			50% of hire fee	per day or part thereof
PERMIT TO OCCUPY FEES					
Annual Permit to Occupy Fee (applicable per zone used)	-		\$337.00	\$346.00	per annum
COMMERCIAL PONTOON – QUAY	STREET				
Annual licence fee for non-exclusive right to moor vessels at Commercial Pontoon for embarking and disembarking passengers	-		\$910.00	\$935.00	per annum

Page 92 of 147

Name	Legislation	Year 18/19 Fee (incl. GST)		
		(IIICI. GG I)	(IIICI. GGT)	

GOODNIGHT SCRUB HALL (BOOKINGS AND HIRE FEES PAYABLE ARE TO BE DIRECTED TO GOODNIGHT SCRUB HALL COMMITTEE 4157 6393 / 0429 650 857)

Facility Bond Payable (Refund of bond in full is subject to satisfactory condition of hall)		\$0.00	\$150.00	each event
Full Day & Night	-	\$0.00	\$30.00	per day and night

WALLAVILLE HALL (BOOKINGS AND HIRE FEES PAYABLE ARE TO BE DIRECTED TO WALLAVILLE HALL COMMITTEE, BOOKING CONVENOR LINDA HITE 0413 284 419)

Day Hire	-	\$0.00	\$40.00	per day
Facility Bond Payable (Refund of bond in full is subject to satisfactory condition of hall)		\$0.00	\$100.00	each event
Night Hire	-	\$0.00	\$80.00	per night

BOOLBOONDA HALL (BOOKINGS AND HIRE FEES PAYABLE ARE TO BE DIRECTED TO BOOLBOONDA HALL COMMITTEE, TREASURER PENE MAHONEY 4178 5903)

Caravan Groups		\$0.00	\$5.00	per person per day
Celebratory Functions		\$0.00	\$80.00	per event
Regular Hirer		\$0.00	\$5.00	per day

WOODGATE HALL

COMMUNITY GROUPS INCLUDING NOT FOR PROFIT AND SCHOOLS (BOOKINGS AND HIRE FEES PAYABLE ARE TO BE DIRECTED TO WOODGATE & DISTRICT RESIDENTS ASSOCIATION INC BOOKINGS.HALL@WOODGATEBEACH.ORG.AU 4126 8504)

Approved charity organisations raising funds for recognised charities or Community Service organisations providing essential services to public or the Bundaberg Regional Council are exempt from hire charges or bonds but not from damage, repairs or cleaning charges.

Day before / Day after set up or clean	-	\$0.00	\$30.00	per day		
Facility Bond Payable	-	\$0.00	\$300.00	each event		
Approved charity organisations raising funds for recognised charities or Community Service organisations providing essential services to public or the Bundaberg Regional Council are exempt from hire charges or bonds but not from damage, repairs or cleaning charges.						
Hire of Hall	-	\$0.00	\$60.00	per day or night		
Hire of Kitchen (no charge for regular hirers for serving refreshments)	-	\$0.00	\$27.50	per day or night		
Hourly rate	-	\$0.00	\$17.00	per hour (day or night)		
Morning / Afternoon tea	-	\$0.00	\$17.00	each day or night		
Regular Hirers	-	\$0.00	\$25.00	per day or night		

continued on next page ...

Page 93 of 147

COMMUNITY GROUPS INCLUDING NOT FOR PROFIT AND SCHOOLS (BOOKINGS AND HIRE FEES PAYABLE ARE TO BE DIRECTED TO WOODGATE & DISTRICT RESIDENTS ASSOCIATION INC BOOKINGS.HALL@WOODGATEBEACH.ORG.AU 4126 8504) [continued]

Regular hirers hourly rate	-	\$0.00	\$15.00	per hour (day or night)
Up to 4 hours hire	-	\$0.00	\$30.00	per half day or night

CORPORATE AND PRIVATE HIRE (BOOKINGS AND HIRE FEES PAYABLE ARE TO BE DIRECTED TO WOODGATE & DISTRICT RESIDENTS ASSOCIATION INC BOOKINGS.HALL@WOODGATEBEACH.ORG.AU 4126 8504)

			-	
Day before / Day after set up or clean	-	\$0.00	\$60.00	each day or night
Facility Bond Payable (refund of bond in full is subject to satisfactory condition facility)	-		min fee \$300	each event
Hire of Hall		\$0.00	\$80.00	per day or night
Hire of Hall and Kitchen	-	\$0.00	\$200.00	per day or night
Hire of Hall and Kitchen hourly rate	0	\$0.00	\$40.00	per hour (day or night)
Hire of Hall hourly rate		\$0.00	\$30.00	per hour (day or night)
Hire of Kitchen hourly rate		\$0.00	\$30.00	per hour (day or night)
Morning / Afternoon Tea (No Bond)	-	\$0.00	\$30.00	each

HEALTH & ENVIRONMENTAL HEALTH SERVICES

COMMERCIAL USE OF PARKS & RESERVES

Note: Pro-rata calculations can apply to part year, however, a minimum fee of \$30.00 plus application fee will apply.

Not-for-profit organisations can apply to have fees waived.

Application for the establishment of temporary commercial (carrying on the supply of goods and services for profit) activities, in park vending and stalls	Local Law No. 4 – Local Government Controlled Areas Facilities & Roads	\$205.00	\$211.00	per application
Application for the establishment of display of goods in parks, busking, and animal grazing	Local Law No. 4 – Local Government Controlled Areas Facilities & Roads	\$50.00	\$52.00	per application
Permit fee for temporary commercial activities, in park vending and stalls	Local Law No. 4 – Local Government Controlled Areas Facilities & Roads	\$750.00	\$770.00	per annum

Name	Legislation	LGA	Year 18/19 Fee (incl. GST)	Year 19/20 Fee (incl. GST)	Unit
COMMERCIAL USE OF PARKS	& RESERVES [continued]			
Small Events – Permit fee for temporary commercial activities, in park vending and stalls	Local Law No. 4 – Local Government Controlled Areas Facilities & Roads		\$76.00	\$78.00	per day
Permit fee for animal grazing on a park or reserve where Council can issue a trustee permit for such use	Local Law No. 4 – Local Government Controlled Areas Facilities & Roads		\$274.00	\$281.00	per annum
Permit fee for temporary commercial sport, clubs, fitness and recreation activities utilising reserves for limited time duration and limited days – may include multiple reserves – 8 month or season permit	Local Law No. 4 – Local Government Controlled Areas Facilities & Roads		\$205.00	\$211.00	per application
Large Events – Such as circus, amusement rides, rodeo, major concerts etc – up to 10 days	Local Law No. 4 – Local Government Controlled Areas Facilities & Roads		\$1,690.00	\$1,735.00	per event
Large Events – Such as Circus, amusement rides, rodeo, major concert	Local Law No. 4 – Local Government Controlled Areas Facilities & Roads		\$585.00	\$600.00	per day and night
DISPLAY OF BANNERS					
Erection of Salter Oval Banner			\$164.00	\$169.00	each

		_	_			
Erection of Salter Oval Banner	v			\$164.00	\$169.00	each

LAND PROTECTION SERVICES

DECLARED PEST ANIMAL BAITS

Pigout Pig Bait		\$4.00	\$4.10	each
Doggone Dog Bait	-	\$2.70	\$2.80	each
Foxoff Fox Bait		\$2.00	\$2.10	each
Tray Doggone Dog Bait (pack of 12)	-	\$33.00	\$34.00	each
Tray Foxoff Baits (pack of 30)	-	\$61.00	\$63.00	each

SPRAY EQUIPMENT HIRE

Spray equipment made available to Landholder's and Community Groups at a nominal cost (also applies to other Council Sections internally).

LANDHOLDERS

Splatter Gun Hire – 1 Cylinder -	\$20.00	\$21.00	per day or part thereof
Splatter Gun Hire – 2 Cylinders -	\$27.00	\$28.00	per day or part thereof
Trailer-Mounted Quikspray Unit -	\$38.00	\$39.00	per day or part thereof

Page 95 of 147

Name	Legislation	LGA	Year 18/19 Fee (incl. GST)	Year 19/20 Fee (incl. GST)	Unit
COMMUNITY GROUPS					
Splatter Gun Hire – 1 Cylinder	-		\$14.00	\$15.00	per day or part thereof
Splatter Gun Hire – 2 Cylinders	-		\$20.00	\$21.00	per day or part thereof
Trailer-Mounted Quikspray Unit	-		\$17.00	\$18.00	per day or part thereof
raskforce					
1 litre	-		\$47.00	\$49.00	per container
5 litres	-		\$135.00	\$139.00	per container
20 litres	-		\$380.00	\$390.00	per container
Hire of Wheelie Bin for Events Bond Charge if bin or bins are damaged or stolen	NO.		\$18.00 \$98.00	\$19.00 \$101.00	per bin per bin
Billboards on Land at South Isis (rental issued for 1 year period) – per face		KO & DEOE	\$1,050.00	\$1,080.00	per annum
WEDDINGS, CEREMONIES & PA Weddings, Ceremonies And Parties In	ARTIES IN PARI	NS & RESE	\$194.00	\$199.00	per day
Parks And Reserves			\$73.00		
For Functions of less than 30 people	-		\$13.00	\$75.00	per day
MISCELLANEOUS FEES					
MISCELLANEOUS FEES Commercial Hire of Council Off-street Car Parking Bays in Bundaberg CBD			\$1,285.00	\$1,320.00	per annum
Commercial Hire of Council Off-street	•		\$1,285.00 \$12.00	\$1,320.00 \$13.00	per annum per square metre

HOLIDAY PARKS

For dates of Peak/High Season for Holiday Parks visit www.bundabergholidayparks.com.au

Page 96 of 147

Name	Legislation	Year 18/19 Fee (incl. GST)		

BURNETT HEADS 'LIGHTHOUSE' HOLIDAY PARK

NIGHTLY RATES

Non-powered site	-	\$27.00	\$28.00	per night
Powered site	-	\$31.00	\$32.00	per night
Extra adult	-	\$9.00	\$10.00	per night
Extra child	-	\$6.00	\$6.00	per night
Cabin	-	\$105.00	\$110.00	per night
Extra adult cabin	-	\$11.00	\$12.00	per night
Extra child cabin	-	\$8.00	\$9.00	per night

NIGHTLY RATES - PEAK SEASON

Non-powered site	-	\$30.00	\$31.00	per night
Powered site	-	\$35.00	\$37.00	per night
Extra adult	-	\$10.00	\$11.00	per night
Extra child	-	\$7.00	\$7.00	per night
Cabin	-	\$120.00	\$126.00	per night
Extra adult cabin		\$13.00	\$14.00	per night
Extra child cabin		\$11.00	\$12.00	per night

WEEKLY RATES

Non-powered site		\$162.00	\$168.00	per week
Powered site	-	\$186.00	\$192.00	per week
Permanent site	-	\$132.00	\$138.00	per week
Extra adult	-	\$54.00	\$60.00	per week
Extra child	-	\$36.00	\$36.00	per week
Cabin	-	\$630.00	\$660.00	per week
Extra adult cabin	-	\$66.00	\$72.00	per week
Extra child cabin	-	\$48.00	\$54.00	per week
Linen (additional set)	-	\$21.00	\$21.00	per week

WEEKLY RATES - PEAK SEASON

Non-powered site	-	\$180.00	\$186.00	per week
Powered site	-	\$210.00	\$222.00	per week
Extra adult	-	\$60.00	\$66.00	per week
Extra child		\$42.00	\$42.00	per week
Cabin		\$720.00	\$756.00	per week
Extra adult cabin	-	\$78.00	\$84.00	per week
Linen (additional set)	-	\$21.00	\$21.00	per week
Extra child cabin		\$66.00	\$72.00	per week

Page 97 of 147



Page 98 of 147

per week

per week

per week

per week

per week

\$66.00

\$48.00

\$96.00

\$78.00

\$21.00

\$72.00

\$54.00

\$102.00

\$84.00

\$21.00

Extra adult site

Extra child site

Extra adult cabin

Extra child cabin

Linen (additional set)

lame	Legislation	LGA	Year 18/19 Fee (incl. GST)	Year 19/20 Fee (incl. GST)	Unit
MARA CARAVAN PARK					
			\$260.00	\$260.00	aash
Transfer of Ownership – LTHS Residents only	-		\$200.00	\$200.00	each
IIGHTLY RATES					
Non-powered site	-		\$26.00	\$27.00	per night
Powered site – Park	-		\$29.00	\$30.00	per night
Powered site – Beachfront	-		\$31.00	\$32.00	per night
Extra adult	-		\$8.00	\$9.00	per night
Extra child	-		\$5.00	\$6.00	per night
Shower – Non-Resident	-		\$5.00	\$5.00	per night
Power Use	-		\$5.00	\$5.00	per night
IIGHTLY RATES – PEAK SEASON					
Non-powered site	- ,		\$31.00	\$32.00	per nigh
Powered site – Park			\$33.00	\$34.00	per nigh
Powered site – Beachfront			\$35.00	\$37.00	per nigh
Extra adult			\$9.00	\$10.00	per nigh
Extra child			\$6.00	\$7.00	per nigh
Shower – Non-Resident			\$6.00	\$6.00	per nigh
Power Use			\$6.00	\$6.00	per nigh
VEEKLY RATES					
LTHS (Standard) – non-powered – oversize structure			\$0.00	\$78.00	per week
LTHS (Standard) – powered – oversize	_				
	_		\$0.00	\$111.00	per weel
structure	-		\$0.00 \$156.00	\$111.00 \$162.00	·
structure Non-powered site	-			*******	per weel
structure Non-powered site Powered site – Park			\$156.00	\$162.00	per weel
structure Non-powered site Powered site – Park Powered site – Beachfront	-		\$156.00 \$174.00	\$162.00 \$180.00	per weel
structure Non-powered site Powered site – Park Powered site – Beachfront _THS (Standard) – non-powered	- - - -		\$156.00 \$174.00 \$186.00	\$162.00 \$180.00 \$192.00	per weel
Structure Non-powered site Powered site — Park Powered site — Beachfront LTHS (Standard) — non-powered LTHS (Standard) — powered	-		\$156.00 \$174.00 \$186.00 \$52.00	\$162.00 \$180.00 \$192.00 \$54.00	per weel per weel per weel
Non-powered site Powered site — Park Powered site — Beachfront LTHS (Standard) — non-powered LTHS (Standard) — powered LTHS (Large) — non-powered	-		\$156.00 \$174.00 \$186.00 \$52.00 \$84.00	\$162.00 \$180.00 \$192.00 \$54.00 \$88.00	per weel per weel per weel per weel
structure Non-powered site Powered site – Park Powered site – Beachfront LTHS (Standard) – non-powered LTHS (Standard) – powered LTHS (Large) – non-powered Permanent – non-powered	-		\$156.00 \$174.00 \$186.00 \$52.00 \$84.00 \$75.00	\$162.00 \$180.00 \$192.00 \$54.00 \$88.00 \$78.00	per weel per weel per weel per weel per weel per weel
structure Non-powered site Powered site – Park Powered site – Beachfront LTHS (Standard) – non-powered LTHS (Standard) – powered LTHS (Large) – non-powered Permanent – non-powered Permanent – powered Permanent – powered Permanent site (House) – Non powered	-		\$156.00 \$174.00 \$186.00 \$52.00 \$84.00 \$75.00 \$93.00	\$162.00 \$180.00 \$192.00 \$54.00 \$88.00 \$78.00	per weel per weel per weel per weel per weel per weel
structure Non-powered site Powered site – Park Powered site – Beachfront LTHS (Standard) – non-powered LTHS (Standard) – powered LTHS (Large) – non-powered Permanent – non-powered Permanent – powered	-		\$156.00 \$174.00 \$186.00 \$52.00 \$84.00 \$75.00 \$93.00 \$132.00	\$162.00 \$180.00 \$192.00 \$54.00 \$88.00 \$78.00 \$97.00 \$138.00	per weel
structure Non-powered site Powered site — Park Powered site — Beachfront LTHS (Standard) — non-powered LTHS (Standard) — powered LTHS (Large) — non-powered Permanent — non-powered Permanent — powered Permanent site (House) — Non powered	-		\$156.00 \$174.00 \$186.00 \$52.00 \$84.00 \$75.00 \$93.00 \$132.00 \$135.00	\$162.00 \$180.00 \$192.00 \$54.00 \$88.00 \$78.00 \$97.00 \$138.00 \$142.00	per weel
Non-powered site Powered site — Park Powered site — Beachfront LTHS (Standard) — non-powered LTHS (Standard) — powered LTHS (Large) — non-powered Permanent — non-powered Permanent site (House) — Non powered Extra adult			\$156.00 \$174.00 \$186.00 \$52.00 \$84.00 \$75.00 \$93.00 \$132.00 \$135.00 \$48.00	\$162.00 \$180.00 \$192.00 \$54.00 \$88.00 \$78.00 \$97.00 \$138.00 \$142.00 \$54.00	per weel

Page 99 of 147

Name	Legislation	LGA	Year 18/19 Fee (incl. GST)	Year 19/20 Fee (incl. GST)	Unit
WEEKLY RATES – PEAK SEASO	ON .				
Non-powered site	-		\$186.00	\$192.00	per week
Powered site – Park	-		\$198.00	\$204.00	per week
Powered site – Beachfront	-		\$210.00	\$222.00	per week
Extra adult	-		\$54.00	\$60.00	per week
Extra child	-		\$36.00	\$42.00	per week
Shower – Non-Resident	-		\$36.00	\$36.00	per week
Power use	-		\$36.00	\$36.00	per week

MOORE PARK BEACH HOLIDAY PARK

NIGHTLY RATES

Waterfront powered site	-	\$35.00	\$37.00	per night
Powered site	- (\$31.00	\$32.00	per night
Non-powered site		\$27.00	\$28.00	per night
Extra adult site		\$9.00	\$10.00	per night
Extra child site		\$6.00	\$6.00	per night
Cabin		\$105.00	\$105.00	per night
Extra adult cabin		\$11.00	\$11.00	per night
Extra child cabin		\$8.00	\$8.00	per night

NIGHTLY RATES - PEAK SEASON

	W-			
Waterfront powered site	-	\$38.00	\$40.00	per night
Powered site	-	\$35.00	\$37.00	per night
Non-powered site	-	\$31.00	\$32.00	per night
Extra adult site	-	\$9.00	\$11.00	per night
Extra child site		\$6.00	\$7.00	per night
Cabin	-	\$121.00	\$121.00	per night
Extra adult cabin	-	\$15.00	\$15.00	per night
Extra child cabin	-	\$12.00	\$12.00	per night

WEEKLY RATES

Waterfront powered site	-	\$210.00	\$222.00	per week
Powered site	-	\$186.00	\$192.00	per week
Non-powered site	-	\$162.00	\$168.00	per week
Extra adult site	-	\$54.00	\$60.00	per week
Extra child site	-	\$36.00	\$36.00	per week
Cabin	-	\$630.00	\$630.00	per week
Extra adult cabin	-	\$66.00	\$66.00	per week
Extra child cabin	-	\$48.00	\$48.00	per week
Linen (additional set)	-	\$21.00	\$21.00	per stay

continued on next page ...

Page 100 of 147

Name	Legislation	LGA	Year 18/19 Fee (incl. GST)	Year 19/20 Fee (incl. GST)	Unit
WEEKLY RATES [continued]					
Permanent site	-		\$132.00	\$138.00	per week
Permanent waterfront site	-		\$155.00	\$163.00	per week
WEEKLY RATES – PEAK SEASON Waterfront powered site	-		\$228.00	\$240.00	per week
Waterfront powered site	-		\$228.00	\$240.00	per week
Powered site	-		\$210.00	\$222.00	per week
Non-powered site	-		\$186.00	\$192.00	per week
Extra adult site	-		\$54.00	\$66.00	per week
Extra child site	-		\$36.00	\$42.00	per week
Cabin	-		\$726.00	\$726.00	per week
Extra adult cabin	-		\$90.00	\$90.00	per week
Extra child cabin	-		\$72.00	\$72.00	per week
Linen (additional set)	-		\$21.00	\$21.00	per week

NORVAL PARK CAMPING GROUND

Bookings made via Bundaberg Visitor Information Centre - 1300 722 099

Camping – per person		\$6.20 \$6.35	per night
Children under 5 years		No charg	е
Camping – per family (1 or 2 adults and accompanying children under 18 years – maximum number of 8 people)	S	\$25.00 \$25.65	per night

INFRASTRUCTURE SERVICES

PRIVATE WORKS - WATER

Works carried out as private works will - be individually priced	By quotation	each
Private plant hire rates and labor on costs are to be used. It is preferred that prices	changed for private works be on t	the basis of a

Private plant hire rates and labor on costs are to be used. It is preferred that prices changed for private works be on the basis of a fixed price given prior to commencement of work but may be on an actual cost basis following provision of an estimated cost. Unless authorized by the General Manager of the Department pre-payment is required for all private works. (As Assessed)

PRIVATE WORKS - SEWERAGE

Works carried out as private works will - be individually priced	By quotation	each
Private plant hire rates and labour on costs are to be used. It is preferred that price a fixed price given prior to commencement of work but may be on an actual cost be Unless authorized by the General Manager of the Department pre-payment is required.	asis following provision of an estin	nated cost.

Page 101 of 147



PRIVATE WORKS

Works carried out as private works will -	By quotation	each
be individually priced		

Private plant hire rates and labour on costs are to be used. It is preferred that prices changed for private works be on the basis of a fixed price given prior to commencement of work but may be on an actual cost basis following provision of an estimated cost. Unless authorized by the General Manager of the Department pre-payment is required for all private works. (As Assessed)

ROADS / STREETS

CONSTRUCTION, REHABILITATION, ROAD REINSTATEMENT WORK

CONGINGE HON, REHADILHA HON, ROAD REING IA ILIN	LITT WORK		
To be assessed under Private Works -		As Assessed	
PROPERTY ACCESS			
Charges apply even if Council is installing kerb and channelling at the crossing place (per 3 metre crossing)	ne time unless there is	an existing ap	proved
Cost of concrete invert crossing only - (domestic non-rural)	\$1,855.00	\$1,905.00	each
Cost of bridge crossing (domestic - non-rural)	\$1,705.00	\$1,750.00	per 3 metres of crossing
Construction of extra concrete slab (0.6 - metres wide)	\$545.00	\$560.00	each
RURAL NUMBERING			
Supply and installation of a new rural - numbering post with numbers	\$69.00	\$71.00	each
Supply of a replacement rural number - unit (per unit, pickup from depot)	\$37.00	\$38.00	per unit
Supply of a replacement rural numbering - post (pickup from depot) -	\$27.00	\$28.00	each
USE OF ROADS			
Fee to use part of a road reserve to - deposit materials associated with	\$18.00	\$19.00	per square metre

FEE TO USE OF PART OF A ROAD RESERVE TO DEPOSIT MATERIALS ASSOCIATED WITH ADJACENT CONSTRUCTION WORKS WHERE SUCH USE IS GREATER THAN THREE MONTHS OR THE CONSTRUCTION IS NOT ASSOCIATED WITH A SINGLE DOMESTIC DWELLING

Note: Pro Rata Calculations can apply to part period, however a minimum fee of \$30.00 plus application fee will apply. Not-for-profit organisations can have the fees waived on application.

Where the use is any part of a road - carriageway or footpath up to a period of 12 months (Price per m2)	\$63.00	\$65.00	per square metre
--	---------	---------	---------------------

continued on next page ...

adjacent construction works where approved for a three month period and the works are associated with a single domestic dwelling (Price per m2).

Page 102 of 147



FEE TO USE OF PART OF A ROAD RESERVE TO DEPOSIT MATERIALS ASSOCIATED WITH ADJACENT CONSTRUCTION WORKS WHERE SUCH USE IS GREATER THAN THREE MONTHS OR THE CONSTRUCTION IS NOT ASSOCIATED WITH A SINGLE DOMESTIC DWELLING [continued]

Where the use is part of the road reserve	\$855.00	\$880.00	per annum
which does not restrict pedestrian or			
vehicle movements for a twelve month			
period.			

TRAFFIC COUNT DATA

Supply of traffic count data	\$33.00	\$34.00	per count
Processing and special reports (charged - at 15 minute increments)	\$125.00	\$129.00	per hour

LABORATORY

ADMINISTRATION COSTS

Batch Handling & Report generation	-	\$39.00	\$40.00	each
Sample bottle preparation	-	\$60.00	\$62.00	per batch

SAMPLING AND IN-SITU ANALYSIS

Sample collection per hour	\$112.00	\$115.00	per hour
Field Chlorine – Total	\$14.00	\$14.00	each
Field Chlorine – Free	\$14.00	\$14.00	each
Field Conductivity -	\$11.00	\$12.00	each
Field Oxygen Dissolved (DO) by Meter -	\$15.00	\$15.00	each
Field pH -	\$11.00	\$12.00	each
Field Salinity -	\$11.00	\$12.00	each
Groundwater Standing Water level -	\$5.00	\$5.20	

GENERAL CHEMISTRY

Absorbance @ 254 mm		\$16.00	\$17.00	each
Alkalinity	-	\$19.00	\$20.00	each
Anion Suite (Chlorate, Chloride, Fluoride, Nitrite, Nitrate, Sulphate) by Ion Chromatography (IC)	-	\$84.00	\$87.00	each
Cation Suite (Ammonium, Calcium, Magnesium, Potassium, Sodium) by Ion Chromatography	-	\$84.00	\$87.00	each
Chlorine – Total		\$14.00	\$14.00	each
Chlorine – Free		\$14.00	\$14.00	each
Chlorine – Combined by calculation derived from Free & Toal Chlorine. Must select these tests as well	-	\$2.70	\$2.80	each
Chlorate by Ion Chromatography (IC)	-	\$40.00	\$41.00	each



Page 104 of 147

each

each

each

each

each

\$26.00

\$26.00

\$26.00

\$2.70

\$14.00

\$26.00

\$26.00

\$26.00

\$2.80

\$14.00

Solids - Total

Turbidity

Solids - Volatile Suspended

Saturation Index (SI) by calculation

derived from pH, Alkalitnity and Calcium. Must select these tests as well

Solids - Volatile Total

lame	Legislation	LGA	Year 18/19 Fee (incl. GST)	Year 19/20 Fee (incl. GST)	Unit
NUTRIENT ANALYSIS					
Ammonia Nitrogen by colorimetric analysis	-		\$27.00	\$28.00	each
Ammonia Nitrogen by calculation derived from Ammonium by IC. Must select this test as well	-		\$2.70	\$2.80	each
NOx by calculation derived from Nitrate and Nitrite by IC. Must select these tests as well	-		\$2.70	\$2.80	each
Oil & Grease	-		\$95.00	\$95.00	each
Phosphorus, orthophosphate by calculation derived from phosphate by IC. Must select this test as well.	-		\$27.00	\$2.80	each
Total Kjeldahl Nitrogen (TKN) by calculation derived from Total Nitrogen , nitrate and Nitrite. Must select these tests as well	-		\$2.70	\$2.80	each
Total Nitrogen by Ion Chromatography (IC)	-		\$40.00	\$41.00	each
Total Phosphorus by Ion Chromatography (IC)	-		\$40.00	\$41.00	each
Heterotrophic Plate count Escherichia coli (MPN) Escherichia coli (MF)			\$38.00 \$34.00 \$38.00	\$39.00 \$35.00 \$39.00	each each each
Escherichia coli (MF) Enterococci sp.			\$38.00	\$39.00	each
Faecal Coliform			\$39.00	\$40.00	each
Pseudomonas aeruginosa	-		\$38.00	\$39.00	each
WASTEWATER PROCESS ANAL	LYSIS				
Non Volatile Solids	-		\$27.00	\$28.00	each
Mixed Liquor Suspended Solids	-		\$27.00	\$28.00	each
Settleable Matter	-		\$23.00	\$24.00	each
Settleable Volume	-		\$23.00	\$24.00	each
Sludge Volume Index	-		\$27.00	\$28.00	each
Total Alkalinity	-		\$27.00	\$28.00	each
Volatile Acids	-		\$27.00	\$28.00	each
Volatile Solids	-		\$35.00	\$36.00	each
LIBRARIES					
GENERAL FEES					
3-D Print (Printing)	-		\$3.00	\$3.00	per hour

Name Legislation LGA	Year 18/19 Fee (incl. GST)			
----------------------	----------------------------------	--	--	--

GENERAL FEES [continued]

Colour Photocopying and Printing		\$1.00	\$1.00	per page
Photocopying and Printing	-	\$0.20	\$0.20	per page
Microfilm – A4 page		\$0.20	\$0.20	per page
Microfilm – A3 page	-	\$0.50	\$0.50	per page
Replacement Library Card	-	\$2.50	\$2.50	each
Replacement Library Books	-		As assessed	per book
Visitor Membership fee		\$20.00	\$20.00	

PICTURE BUNDABERG FEES

*Urgent requests that are required within 5 business days.

A4 print on photographic/gloss paper	-	\$7.00	\$7.00	each
High resolution copies on USB	-	\$19.00	\$19.00	each

PICTURE BUNDABERG POSTAGE FEES (WITHIN AUSTRALIA ONLY)

*Urgent requests that are required within 5 business days.

1-10 photos (prints on A4)	\$7.00	\$7.00	each
10+ photos (prints on A4)	\$14.00	\$14.00	each
USB (per USB)	\$7.00	\$10.00	each

MONCRIEFF ENTERTAINMENT CENTRE

New rates fully inclusive of credit card charges, cleaning (except for excess cleaning charge), electricity (except for back up generator if required), event creation fees, equipment usage.

Venue Hire charges include up to 8 hours (bump in, rehearsal/sound check, event, bump out). Then hourly charges apply.

Labour, box office and advertising charges are not included in hire fees.

VENUE HIRE CHANGE

Change Fee	-	\$0.00	\$250.00	per change to contracted services after signing
Commercial hire	-	\$2,040.00	+ 12% of gross box office	per event
Commercial hire – subsequent events on same day	-	12% of gross box office		per event
Commercial hourly charge – beyond 8 hours	-	\$262.00	\$270.00	per hour
Conventions, Conferences etc	-	\$2,040.00	\$2,040.00	per event
Conventions, Conferences etc – half day rate	-	\$1,050.00	\$1,050.00	per half day
Community hire (excludes Sunday)	-	\$1,275.00 c	or 10% of gross box office	per event

continued on next page ...

Page 106 of 147

Name Legislation LGA	Year 18/19 Fee (incl. GST)	Fee	Unit	
----------------------	----------------------------------	-----	------	--

VENUE HIRE CHANGE [continued]

Community hire – subsequent events on same day (excludes Sunday)	-	10% of g	ross box office	per event
Community hire – rehearsal (excludes Sunday)	-	\$1,050.00	\$1,050.00	per day
Community hire – rehearsal (up to 4 hours – excludes Sunday)	-	\$525.00	\$525.00	per half day or part thereof
Schools – full day and night (8 hours split shift – excludes Sunday)	-	\$1,275.00	\$1,275.00	per day and night
Schools – full day or part thereof up to 8 hours, then hourly rate (excludes Sunday)	-	\$1,050.00	\$1,050.00	per day or part thereof
Community/ school/ university hourly charge – beyond 8 hours	-	\$175.00	\$180.00	per hour
Merchandise Fee		o merc which	num guarantee r 10% of gross chandise sales, ever is greater . Fee: \$100.00	per event
	0	o merc	Last YR Fee num guarantee r 10% of gross handise sales, ever is greater	

EQUIPMENT HIRE/OTHER FEES

Grand piano – Commercial -	\$350.00	\$350.00	per move/tune
Grand piano – Community -	\$250.00	\$250.00	per move/tune
Grand piano – Community use (not - tuned)	I	ncluded in hire	per event
Orchestra Pit Cover -	\$1,120.00	\$1,120.00	per event
Catering service fee -	\$123.00	\$130.00	per event
Smoke Haze service fee	\$52.00	\$55.00	per event
Excess cleaning fee (i.e. confetti, ticker tape or associated effects are used or if cleaning is 3+ hours)	\$253.00	\$260.00	per event
Back up electricity service fee -	\$130.00 + ge	enerator hire at cost	per event
	\$120.00 + ge	Last YR Fee \$120.00 + generator hire at cost	

BOOKING FEE (BOX OFFICE CHARGES TO HIRERS)

Commercial hirer	-	\$5.10	\$5.20	per ticket
Community hirer	-	\$3.20	\$3.30	per ticket
Complimentary tickets (all hirers)	-	\$1.60	\$1.70	per ticket

Page 107 of 147

Name	Legislation	LGA	Year 18/19 Fee (incl. GST)	Year 19/20 Fee (incl. GST)	Unit
BOX OFFICE CHARGES TO CUS	TOMERS				
Transaction fee (applies to all events tickets, not to cinema admissions)	-		\$2.10	\$2.20	per transaction
STAFF CHARGE-OUT					
FRONT OF HOUSE DUTY OFFICER	– MINIMUM 3 HO	OUR CALL			
1st 8 hours Monday-Saturday (excluding Public Holidays)	-		\$65.00	\$65.00	per hour
Next 3 hours/Time and a half	-		\$97.50	\$97.50	per hour
Penalty Double Time (includes Sunday)	-		\$130.00	\$130.00	per hour
Public Holidays/Penalty Double Time and a Half	-		\$162.50	\$162.50	per hour
FRONT OF HOUSE STAFF – MINIMU 1st 8 hours Monday-Saturday (excluding Public Holidays)	JM 3 HOUR CAL	L	\$50.00	\$50.00	per hour
Next 3 hours/Time and a Half	-		\$75.00	\$75.00	per hour
Penalty Double Time (includes Sunday)			\$100.00	\$100.00	per hour
Public Holidays/Penalty Double Time and a Half	7.		\$125.00	\$125.00	per hour
THEATRE TECHNICAL STAFF (STA	GE HANDS) MIN	IIMUM 3 HOL	JR CALL		
Monday - Saturday (excluding Public Holi					
1st 8 hours Monday-Saturday (excluding Public Holidays)	-		\$50.00	\$50.00	per hour
Next 3 hours/Time and a Half	-		\$75.00	\$75.00	per hour
Penalty Double Time (includes Sunday)	-		\$100.00	\$100.00	per hour
Public Holidays/Penalty Double Time and a Half	-		\$125.00	\$125.00	per hour
THEATRE TECHNICAL STAFF (SEN	IIOR TECHNICIA	N) – MINIMU	M 3 HOUR C	ALL	
1st 8 hours Monday-Saturday (excluding Public Holidays)	-		\$65.00	\$65.00	per hour
Next 3 hours/Time and a Half	-		\$97.50	\$97.50	per hour
Penalty Double Time (includes Sunday)	-		\$130.00	\$130.00	per hour

Page 108 of 147

per hour

each

\$162.50

\$10.00

\$162.50

\$10.00

Public Holidays/Penalty Double Time and a Half

Standard Cinema Session Ticket Price

CINEMA ADMISSIONS



FILM FUNDRAISING EVENTS

Minimum guarantees plus surcharges (if applicable) are to be paid 100% up front as a deposit.

Special film screenings (one off films)	-	guarante	\$1,250.00 minimum guarantee or \$8.00 per ticket, whichever is greater		
		Last YR Fee \$1,200.00 minimum guarantee or \$8.00 per ticket, whichever is greater			
Candy Bar Surcharge – hirer requires candy bar to be closed for a film fundraising event.	-	\$110.00	\$120.00	per event	

ADVERTISING

External Door Decal Sign -	\$0.00	\$440.00	per month
External Feature Decal Sign -	\$0.00	\$770.00	
\$770 for four weeks, then \$110 per week thereafter depending on availability.			
Internal Feature Poster Frame -	\$0.00	\$330.00	per month
Internal Poster Frame (Bar)	\$0.00	\$165.00	
Internal Poster Frame (Candy Bar)	\$0.00	\$220.00	per month
Pre-Cinema Promotion Package -	\$0.00	\$165.00	each
Letterbox flyer distribution (500 to 1000)	\$130.00	\$135.00	only
Poster distribution (maximum of 20)	\$2.70	\$2.80	each
Email distribution -	\$130.00	\$135.00	only
Facebook posts – after first 4 posts	\$33.00	\$35.00	only

SEWERAGE

CHARGES

Low pressure sewer – Installation of boundary kit	-	\$300.00	\$308.00	each
Low pressure sewer – Installation of sewer service POC & boundary kit	-	\$1,225.00	\$1,260.00	each
Sewerage Connection	-		By quotation	each
Relocation of Sewerage Connection	-		By quotation	each
Decommissioning of sewer point of connection (includes sealing, raising to surface and AM inspection)	-	\$835.00	\$860.00	each
Disposal of septic waste (Cost covers access during business hours. Additional costs to apply if disposal is requested A/H – Conditions Apply)	-	\$46.00	\$48.00	per kilolitre

SERVICE CHARGES

Service locations -	By quotation	each
Correct locations	D) quotation	oden

continued on next page ...

Page 109 of 147

Name Legislation I	GA Fee	Year 19/20 Fee (incl. GST)	Unit
--------------------	--------	----------------------------------	------

SERVICE CHARGES [continued]

Network analysis	-		By quotation	each
Repairs to service (refers to infrastructure damaged by an external party i.e. contractor)	-		Actual cost	each
CCTV Sewer Inspections (for CCTV inspections triggered by BOSP and external parties, includes travel)	-	\$200.00	\$205.00	per hour
Cleaning of sewer mains (for CCTV inspection triggered by BOSP & external parties, includes travel)	-	\$227.00	\$233.00	per hour
Report on CCTV Works	-	\$39.00	\$40.00	each

CLEARANCE OF PRIVATE SANITARY DRAINS

The owner of any property at which a sewerage and/or drainage blockage occurs, be charged for the clearance of such blockage.

The owner be required to pay the Actual Costs incurred in any necessary breaking and subsequent replacement of any surface (concrete, etc) in relation to the aforesaid Sewerage and/or Drainage Blockage.

DOMESTIC & COMMERCIAL

CALLS RECEIVED BETWEEN 7.00AM & 3.30PM MONDAY-FRIDAY

		_			
Charge per 30 minutes on site			\$188.00	\$193.00	per half hour

CALLS RECEIVED OUTSIDE THE HOURS OF 7.00AM & 3.30PM MONDAY-FRIDAY

Callout Fee (includes first 30 minutes on - site)	\$374.00	\$384.00	each
Additional Fee (each half hour thereafter) -	\$188.00	\$193.00	per half hour

SHOWGROUNDS & SPORTING FACILITIES

CHILDERS SHOWGROUNDS

Not for Profit is 50% of total hire fees - excludes bonds.

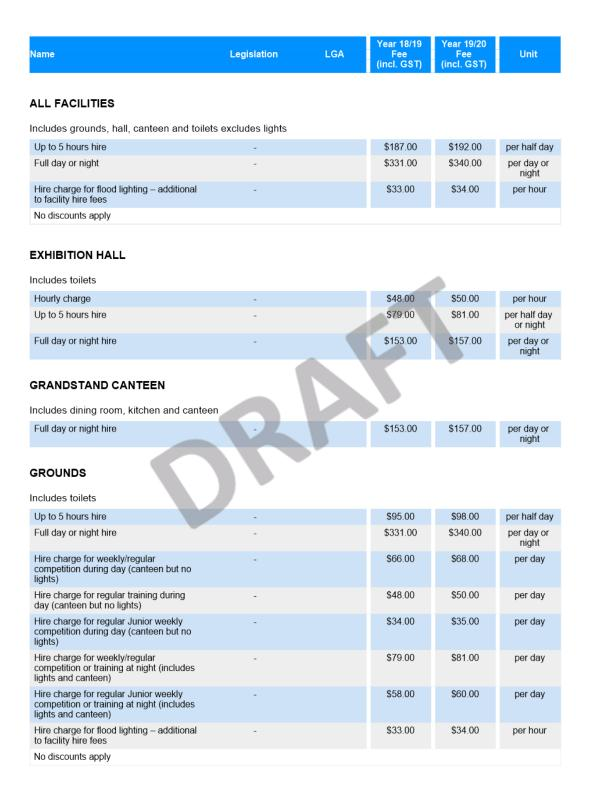
Set up and/or pack up is 50% of hire fees - excluding bonds.

BONDS

Refund of bond in full is subject to suitable condition of facility

Key Bond	-	\$0.00	\$70.00	only
Facility Bond Payable – Large events	-	\$5,000.00	\$5,000.00	each
General Facility Bond Payable	-	\$1,000.00	\$1,000.00	each

Page 110 of 147



Page 111 of 147

Name	Legislation	LGA	Year 18/19 Fee (incl. GST)	Year 19/20 Fee (incl. GST)	Unit
BAR ONLY					
Hire charge	-		\$138.00	\$142.00	per day or night
CAMPING					
In association with event only					

\$16.00

\$22.00

\$17.00

\$23.00

per day

per day

TENNIS COURTS

CHILDERS TENNIS COURTS

Hire charge for camping per unpowered site

Hire charge for camping per powered

Bookings and hire fees payable are to be directed to Isis Tennis Club Inc 07 4126 6357

Permanent key bond	-	\$64.00	\$70.00	each
Hire charge for courts – no lights, per court	-	\$6.00	\$6.00	per hour
Hire charge for courts – with lights, per court		\$14.00	\$14.00	per hour
Daily - 1 Court (until 6.00pm)		\$33.50	\$33.50	per day
Daily - 2 Courts (until 6.00pm)		\$54.00	\$54.00	per day
Daily – 4 Courts (until 6.00pm)		\$101.50	\$101.50	per day
Night - 1 Court (6.00pm - 11.00pm)	-	\$47.50	\$47.50	per night
Night – 2 Courts (6.00pm – 11.00pm)		\$68.00	\$68.00	per night
Night – 4 Courts (6.00pm – 11.00pm)	-	\$122.00	\$122.00	per night

GIN GIN TENNIS COURTS

Bookings and hire fees payable are to be directed to Council's Gin Gin Service Centre, Dear Street, Gin Gin

Day time hire of courts – per court -	\$5.20	\$5.20	per hour
Night time hire of courts (commencing - from 6pm) – per court	\$6.20	\$6.20	per hour

BURNETT HEADS TENNIS COURTS

Day time hire of courts	-	\$0.00	\$4.00	per court per hour
Night time hire of courts	-	\$0.00	\$6.00	per court per hour

BARGARA TENNIS COURTS

Bookings and hire fees payable are to be directed to the Bargara Beach Caravan Park

Hire of courts - \$0.00 \$3.00 per court	- \$0.00 \$3.00	Hire of courts	per court
--	-----------------	----------------	-----------

continued on next page ...

Page 112 of 147

Name	Legislation	LGA	Year 18/19 Fee (incl. GST)	Year 19/20 Fee (incl. GST)	Unit
BARGARA TENNIS COURTS	3 [continued]				
Tennis balls hire	-		\$0.00	\$1.00	per tube
Tennis racket hire	-		\$0.00	\$1.00	per tennis racket

SWIMMING POOLS

All bookings, passes and payments to be made at the pool complex.

ANZAC PARK SWIMMING POOL

ADMISSION FEES

Adults	-	\$4.00	\$4.50	each
Child (over 3) / Student (to Year 12)	-	\$3.00	\$3.50	each
Pensioner & Concessions	-	\$3.00	\$3.50	each
Primary & Secondary School Student when attending as part of a school booking only	-	\$2.00	\$2.50	each
Spectator – Non swimming adult	-	\$1.00	\$1.50	each
Spectator – Non swimming child		\$0.50	\$0.50	each

SESSION PASSES

Pre Purchase 10 Passes (11 Swims)

Adult		\$0.00	\$45.00	each
Pre Purchase 10 Passes (11 Swims)				
Child (over 3) / Student (to Year 12) Pre Purchase 10 Passes (11 Swims)		\$0.00	\$35.00	each
, ,		40.00	405.00	
Pensioner & Concessions	•	\$0.00	\$35.00	each
Pre Purchase 10 Passes (11 Swims)				

SEASON PASS (SEPTEMBER – APRIL)

Adult	-	\$200.00	\$205.00	each
Child (over 3) / Student (to Year 12)	-	\$100.00	\$103.00	each
Family pass (2 parents 2 children) + \$20.00 additional child	-	\$500.00	\$550.00	each

POOL HIRE

50 metre pool hire (Exclusive Use of Pool)	\$70.00	\$72.00	per hour
25 metre pool (Exclusive Use of Pool)	\$35.00	\$36.00	per hour
Entire Complex (Exclusive Use of - Complex)	\$100.00	\$103.00	per hour

Page 113 of 147

Name Legislation	LGA	Year 18/19 Fee (incl. GST)	Year 19/20 Fee (incl. GST)	Unit
------------------	-----	----------------------------------	----------------------------------	------

NORVILLE PARK SWIMMING POOL

ADMISSION FEES

Adult	-	\$4.00	\$4.50	each
Pensioner & Concessions	-	\$3.00	\$3.50	each
Child (over 3) / Student (to Year 12)		\$3.00	\$3.50	each
Primary & Secondary School Student when attending as part of a school booking only	-	\$2.00	\$2.50	each
Spectator - Non Swimming Adult		\$1.00	\$1.50	each
Spectator - Non Swimming Child	-	\$0.50	\$0.50	each

SESSION PASSES

Pre Purchase 10 Passes (11 Swims)

Adult	-		\$0.00	\$45.00	each
Pre Purchase 10 Passes (11 Swims)					
Child (over 3) / Student (to Year 12)	-		\$0.00	\$35.00	each
Pre Purchase 10 Passes (11 Swims)					
Pensioner & Concessions		7	\$0.00	\$35.00	each
Pre Purchase 10 Passes (11 Swims)					

SEASON PASS (SEPTEMBER - APRIL)

Adult -	\$200.00	\$205.00	each
Child (over 3) / Student (to Year 12)	\$100.00	\$103.00	each
Family pass (2 parents 2 children) + - \$20.00 additional child	\$500.00	\$550.00	each

POOL HIRE

Admission charges still apply, Available outside normal operating hours or by arrangement with pool lessee.

50 metre pool (Exclusive Use of Pool)	\$70.00	\$72.00	per hour
25 metre pool (Exclusive Use of Pool)	\$35.00	\$36.00	per hour
Entire Complex (Exclusive Use of - Complex)	\$100.00	\$103.00	per hour

ISIS DISTRICT WAR MEMORIAL SWIMMING POOL

ADMISSION FEES

Adult	-	\$2.50	\$3.50	each
Pensioner & Concessions	-	\$1.50	\$2.50	each
Child (over 3) / Student (to Year 12)	-	\$1.50	\$2.50	each
Spectator – Non Swimming adult	-	\$1.00	\$1.50	each

continued on next page ...

Page 114 of 147

Name	Legislation	LGA	Year 18/19 Fee (incl. GST)	Year 19/20 Fee (incl. GST)	Unit
ADMISSION FEES [continued]					
Spectator – Non-Swimming child	-		\$0.50	\$0.50	each
SEASON PASS (SEPTEMBER – AF	PRIL)				
Family pass (2 parents 2 children) + \$20.00 additional child	-		\$253.00	\$260.00	each
Adult	-		\$150.00	\$154.00	each
Child (over 3) / Student (to Year 12)	-		\$90.00	\$93.00	each

POOL HIRE

Admission charges still apply, Available outside normal operating hours or by arrangement with pool lessee.

Pool hire – Minimum 2 hours	\$50.00	\$52.00	per hour
-----------------------------	---------	---------	----------

GIN GIN SWIMMING POOL

ADMISSION FEES

Pensioner and Concessions	\$0.	00 \$2.50	
Adult	\$3.	00 \$3.50	each
Child (over 3) / Student (to Year 12)	\$2.	00 \$2.50	each
Spectator – Non-Swimming Adult	\$1.	00 \$1.50	each
Spectator – Non-Swimming Child	\$0.	50 \$0.50	each

SEASON PASS (SEPTEMBER - APRIL)

Family pass (2 parents 2 children) + - \$20.00 additional child	\$0.00	\$260.00	each
Children (over 3) / Student (to Year 12)	\$70.00	\$93.00	each
Adult -	\$130.00	\$154.00	each

POOL HIRE

Admission charges still apply, Available outside normal operating hours or by arrangement with pool lessee.

Pool hire – Minimum 2 hours -	\$0.00	\$52.00	per hour
By arrangement			

ATHLETICS FACILITY

Includes all equipment.

Key Bond	-	\$0.00	\$70.00	only
Competitions – half day up to 4 hours	-	\$466.00	\$478.00	per half day
Competitions – full day	-	\$765.00	\$785.00	per day
Lighting – training	-	\$49.00	\$51.00	per hour

Name Legislation LGA	Year 18/19 Fee (incl. GST)	Fee	Unit
----------------------	----------------------------------	-----	------

ATHLETICS FACILITY [continued]

Lighting – competitions	-	\$70.00	\$72.00	per hour
Casual training – Members	-	\$3.20	\$3.30	per occasion
Casual training – Non Members		\$4.30	\$4.50	per occasion
Season Pass Training – Members (September to April)	-	\$170.00	\$175.00	each
Season Pass Training – Non Members (September to April)	-	\$275.00	\$282.00	each
Yearly Pass Training – Members Only		\$223.00	\$229.00	per annum
Clubhouse Meeting – Half day up to 4 hours	-	\$34.00	\$35.00	per occasion
Clubhouse Meeting – Full Day		\$57.00	\$59.00	per occasion

WOODGATE SPORTS OVAL

Bookings at Childers Service Centre

No facility bond however damage repairs or additional cleaning costs may apply

Key Bond	-	\$0.00	\$70.00	only
Hire charge for non powered camping per site		\$17.00	\$18.00	per day

TOURISM

FAIRYMEAD HOUSE

GROUNDS HIRE CHARGES

No bond, however damage repairs or additional cleaning costs may apply. Extra fees are applicable if access is required for function preparation and clean up outside of the hire period.

Rotunda and Grass area	-	\$315.00	\$323.00	per occasion
Rotunda	-	\$190.00	\$195.00	per occasion
Front Gardens	-	\$190.00	\$195.00	per occasion
Rear Gardens	-	\$190.00	\$195.00	per occasion
Japanese Gardens	-	\$190.00	\$195.00	per occasion

FAIRYMEAD HOUSE & SUGAR MUSEUM ENTRY FEE

Bookings at Hinkler Hall of Aviation

Adult (over 17 years)	-	\$7.00	\$7.00	each
Senior Card Holder	-	\$5.00	\$5.00	each
Children (age 4-16)	-	\$3.00	\$3.00	each
Infant (age 0-3)	-		No charge	each
Family A (2 Adults, 2 Children)	-	\$15.00	\$16.00	each
Family B (1 Adult, 2 Children)	-	\$10.00	\$11.00	each

Page 116 of 147

FUNCTION ROOM HIRE GROUP ONE: COMMUNITY ORGANISATIONS

No bond, however damage repairs or additional cleaning costs may apply.

Extra fees are applicable if access is required for function preparation and clean up outside of the hire period.

Facility Bond Payable (Refund of bond in full is subject to satisfactory condition of Fairymead House)	-	\$600.00	\$600.00	only
Hire for Set Up and/or Pack up	-	5	0% of Hire Fee	
Hire for up to 4 hours	-	\$65.00	\$110.00	per half day
Hire for up to 8 hours	-	\$100.00	\$220.00	per day or night

FUNCTION ROOM HIRE GROUP TWO: CORPORATE ORGANISATIONS, WEDDINGS, PRIVATE FUNCTIONS

Bond may be applied. Any damage, repairs or additional cleaning costs may apply. Extra fees are applicable if access is required for function preparation and clean up outside of the hire period.

Facility Bond Payable (Refund of bond in full is subject to satisfactory condition of Fairymead House)	-	\$600.00	\$600.00	only
Hire for Set Up and/or Pack up	-	509	% of Hire Fees	
Hire for up to 4 hours	-	\$115.00	\$220.00	per half day
Hire for up to 8 hours		\$185.00	\$440.00	per day or night

HINKLER HALL OF AVIATION

ADMISSION PRICES - LOCAL RESIDENT RATE (PROOF OF POST CODE REQUIRED)

Adult (over 17 years)	-	\$10.00	\$11.00	each
Senior Card Holder	-	\$7.00	\$7.00	each
Child (age 4-17 years)	-	\$5.00	\$5.00	each
Infant (under 4 years)	-		No charge	
Family A (2 Adults, 2 Children)	-	\$25.00	\$26.00	each
Family B (1 Adult, 2 Children)	-	\$15.00	\$16.00	each
Tour Group Member	-		y valuation and cial agreement	each
School Group Member	-	\$4.40	\$4.60	each

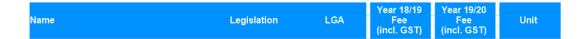
ADMISSION PRICES - FULL RACK RATE

Adult (over 17 years)	-	\$18.00	\$19.00	each
Senior Card Holder	-	\$12.00	\$13.00	each
Child (4-17 years)	-	\$10.00	\$11.00	each
Infant (under 4 years)	-		No charge	
Family A (2 Adults, 2 Children)	-	\$40.00	\$41.00	each
Family B (1 Adult, 2 Children)	-	\$25.00	\$26.00	each
Tour Group Member	•	Determined by valuation and a commercial agreement		each

ame	Legislation	LGA	Year 18/19 Fee (incl. GST)	Year 19/20 Fee (incl. GST)	Unit
DMISSION PRICES – FULL RACK	RATE [continued]				
School Group Member	-		\$8.10	\$8.40	each
IISCELLANEOUS					
Combined Attractions Ticket (Botanic Gardens Attractions ONLY) Adults	-		\$24.00	\$25.00	each
Combined Attractions Ticket (Botanic Gardens Attractions ONLY) Seniors	-		\$17.00	\$18.00	each
ASTE MANAGEMENT					
UNABA WASTE FACILITY					
OMESTIC					
Domestic Minimum (240 litres or less)	-		\$0.00	\$7.50	each
Oomestic vehicle over 4.5 tonne vm/gcm (minimum charge \$22)	- 1		\$0.00	\$165.00	each
Mattress – larger than single bed size			\$0.00	\$10.00	each
Nattress – up to single bed size			\$0.00	\$5.00	each
edan/Station Wagon			\$0.00	\$12.00	each
sedan/Station Wagon/Utility/Trailer – Clean Green Waste			\$0.00	\$7.50	each
Jtility/Trailer (=< 4.5tonne gvm) – All ther waste			\$0.00	\$16.00	each
OMMERCIAL					
Agricultural Plastic (Mulch Plastic) from within Bundaberg Regional Council boundaries – All Facilities (Minimum 525.00)	-		\$0.00	\$135.00	per tonr
Asbestos and material containing asbestos (non-friable)	-			Not accepted	per tonr
Sheeting, pipes etc.					
Asbestos Contaminated Soil	-			Not accepted	per tonr
flust be wet					
	-			Free	per tonr
Asphalt and Road Scrapings	-			Free	per tonn
Aust be wet Asphalt and Road Scrapings Clean for recycling Cardboard or Co-mingled Recyclables maximum 1 cubic metre)	-		\$0.00	Free \$5.00	per tonn

continued on next page ...

Page 118 of 147



COMMERCIAL [continued]

Clean Fill (earthen material)			Free	per tonne
Natural earth material no greater than 100mm.	No waste, concrete or other contain	minates	1100	portonno
_	No waste, concrete or other contain			
Concrete (RRA) – clean concrete loads from within Bundaberg Regional Council boundaries (minimum \$25.00)	-	\$0.00	\$165.00	per tonne
Concrete Washout and Brick	-	\$0.00	\$40.00	per tonne
Construction & Demolition Waste from within Bundaberg Regional Council boundaries – All Facilities (Minimum \$25.00)	-	\$0.00	\$195.00	per tonne
Controlled Authorised Material – Wet	-		Not accepted	per tonne
Controlled authorised material that has been w	et down such as foundry sand and	dusty loads		
Dirty Fill (earthen material containing less than 50% contaminates)	-	\$0.00	\$150.00	per tonne
Minimum 50% earthen material plus other was	te such as concrete, steel, plastic o	r other contamina	ates.	
Expanded Polystyrene		\$0.00	\$950.00	per tonne
Garden Bag Green Waste – standard size approximately 1 cubic metre containing lawns clippings and small branches only – All Facilities	-0	\$0.00	\$5.00	each
General Waste from OUTSIDE of Bundaberg Regional Council Boundaries – All Facilities			Not accepted	per tonne
General Waste from within Bundaberg Regional Council boundaries – All Facilities (Minimum \$25.00)		\$0.00	\$260.00	per tonne
No compactor waste trucks accepted.				
Green Waste – clean loads from within Bundaberg Regional Council boundaries (minimum charge \$20)		\$0.00	\$65.00	per tonne
Hazardous/Regulated Waste (including Asbestos) from OUTSIDE of Bundaberg Regional Council boundaries – All Facilities	-		Not accepted	per tonne
Mattress – larger than single bed size		\$0.00	\$10.00	each
Mattress – up to single bed size	-	\$0.00	\$5.00	each
Mower Clippings – clean loads from within Bundaberg Regional Council boundaries – All Facilities except Qunaba (Minimum \$20.00)	-		Not accepted	per tonne
Mower Clippings – from within Bundaberg Regional Council boundaries – Qunaba Facility (Minimum \$10.00)	-	\$0.00	\$65.00	per tonne
Oversized sticks, mulch and other contaminants from composting activities	-		Not accepted	per tonne
Regulated Waste – Category 1	-		Not accepted	per tonne
Heavily regulated waste such as solid waste the Amendment Regulation 2018 Sec. 64A	nat doesn't have test results as per	the Environmenta	l Protection (Reg	ulated Waste)
Regulated Waste – Category 2	-		Not accepted	per tonne

continued on next page ...

Page 119 of 147

Name	Legislation	LGA	Year 18/19 Fee (incl. GST)	Year 19/20 Fee (incl. GST)	Unit
COMMERCIAL [continued]					
Regulated Waste other than category 1 regu	lation waste such as t	piosolids, fish pi	ocessing waste e	etc	
Trickle Tape (Clean)	-			Not accepted	per tonne
TYRES (DOMESTIC AND COMMER	CIAL)				
Bobcat			\$0.00	\$13.00	each
Four Wheel Drive	-		\$0.00	\$8.50	each
Larger tyres			\$0.00	\$100.00	each
Motorbike/car/light utility			\$0.00	\$7.00	each
Tractor			\$0.00	\$68.00	each
Truck			\$0.00	\$24.00	each
Truck			Ψ0.00	\$24.00	oden
OTHER CHARGEABLE ITEMS					
Administration Fee	-		\$0.00	\$25.00	each
Authorised Disposal Application Fee (waste disposals requiring approval prior to disposal)	- 1		\$0.00	\$150.00	each
Event Bins – Servicing Fee			\$0.00	\$13.00	each
Event Bins (6-24 bins – delivery and collection within the Bundaberg Regional Council boundaries)			\$0.00	\$76.00	each
Special Burials (per 3 hours or part thereof) – in addition to applicable tonnage weight			\$0.00	\$150.00	each
TV's & Monitors			\$0.00	\$0.00	each
Un-scheduled Waste Collection Fee			\$0.00	\$28.00	each
Waste Contamination Fee	-		\$0.00	\$350.00	each
SALES					
Mulch – Commercial (loads greater than 3 tonnes) tonnes	-		\$0.00	\$20.00	per tonn
Mulch – Domestic M3	-		\$0.00	\$13.00	per cubic metre
BUNDABERG WASTE FACILITY	(
DOMESTIC					
Domestic Minimum (240 litres or less)	-		\$0.00	\$7.50	each
Domestic vehicle over 4.5 tonne gvm/gcm (minimum charge \$22)	-		\$0.00	\$165.00	each
			#0.00	040.00	

Sedan/Station Wagon continued on next page ...

Mattress - larger than single bed size

Mattress – up to single bed size

each

each

\$0.00

\$0.00

\$0.00

\$10.00

\$5.00

\$12.00

Name	Legislation	LGA	Year 18/19 Fee (incl. GST)	Year 19/20 Fee (incl. GST)	Unit
DOMESTIC [continued]					
[continued]					
Sedan/Station Wagon/Utility/Trailer – Clean Green Waste	-		\$0.00	\$7.50	each
Utility/Trailer (=< 4.5tonne gvm) – All other waste	-		\$0.00	\$16.00	each
COMMERCIAL					
Agricultural Plastic (Mulch Plastic) from within Bundaberg Regional Council boundaries – All Facilities (Minimum \$25.00)	-			Not Accepted	per tonne
Asbestos and material containing asbestos (non-friable)	-		\$0.00	\$136.00	per tonne
Asbestos Contaminated Soil	-		\$0.00	\$150.00	per tonne
Must be wet					
Asphalt and Road Scrapings	-			Free	per tonne
Clean for recycling					
Cardboard or Co-mingled Recyclables (maximum 1 cubic metre)	-		\$0.00	\$5.00	per cubic meter
Clean Course Fill (contains natural material larger than 100mm diameter)			\$0.00	\$130.00	per tonne
Natural earth material greater than 100mm.	No waste, concrete, st	eel, plastic or otl	ner contaminate:	S.	
Clean Fill (earthen material)				Free	per tonne
Natural earth material no greater than 100n	nm. No waste, concrete	or other contam	ninates.		
Concrete (RRA) – clean concrete loads from within Bundaberg Regional Council boundaries (minimum \$25.00)				Not Accepted	per tonne
Concrete Washout and Brick	-		\$0.00	\$40.00	per tonne
Construction & Demolition Waste from within Bundaberg Regional Council boundaries – All Facilities (Minimum \$25.00)	-		\$0.00	\$265.00	per tonne
Controlled Authorised Material – Wet	-		\$0.00	\$150.00	per tonne
Controlled authorised material that has bee	n wet down such as fou	indry sand and o	dusty loads		
Dirty Fill (earthen material containing ess than 50% contaminates)	-		\$0.00	\$180.00	per tonne
Minimum 50% earthen material plus other v	vaste such as concrete,	steel, plastic or	other.		
Expanded Polystyrene	-		\$0.00	\$450.00	per tonne
Garden Bag Green Waste – standard size approximately 1 cubic metre containing lawns clippings and small branches only – All Facilities	-		\$0.00	\$5.00	each
General Waste from OUTSIDE of Bundaberg Regional Council Boundaries – All Facilities	-		\$0.00	\$350.00	per tonne
General Waste from within Bundaberg Regional Council boundaries – All Facilities (Minimum \$25.00)	-		\$0.00	\$240.00	per tonne

Name	Legislation	LGA	Year 18/19 Fee (incl. GST)	Year 19/20 Fee (incl. GST)	Unit
COMMERCIAL [continued]					
Green Waste – clean loads from within Bundaberg Regional Council boundaries (minimum charge \$20)	-		\$0.00	\$95.00	per tonne
Hazardous/Regulated Waste (including Asbestos) from OUTSIDE of Bundaberg Regional Council boundaries – All Facilities	-		\$0.00	\$350.00	per tonne
Mattress – larger than single bed size	-		\$0.00	\$10.00	each
Mattress – up to single bed size	-		\$0.00	\$5.00	each
Mower Clippings – clean loads from within Bundaberg Regional Council boundaries – All Facilities except Qunaba (Minimum \$20.00)	-		\$0.00	\$75.00	per tonne
Mower Clippings – from within Bundaberg Regional Council boundaries – Qunaba Facility (Minimum \$10.00)	-		\$0.00	\$0.00	per tonne
Oversized sticks, mulch and other contaminants from composting activities	-			Not Accepted	
Regulated Waste – Category 1	-		\$0.00	\$325.50	per tonne
Heavily regulated waste such as solid waste Amendment Regulation 2018 Sec. 64A	that doesn't have tes	t results as per th	e Environmenta	Protection (Reg	ulated Waste)
Regulated Waste – Category 2			\$0.00	\$270.00	per tonne
Regulated Waste other than category 1 regu	lation waste such as t	oiosolids, fish pro	cessing waste e	tc	
Trickle Tape (Clean)				Free	per tonne

TYRES (DOMESTIC AND COMMERCIAL)

Bobcat	-	\$0.00	\$13.00	each
Four Wheel Drive	-	\$0.00	\$8.50	each
Larger tyres		\$0.00	\$100.00	each
Motorbike/car/light utility	-	\$0.00	\$7.00	each
Tractor	-	\$0.00	\$68.00	each
Truck	-	\$0.00	\$24.00	each

OTHER CHARGEABLE ITEMS

Administration Fee	-	\$0.00	\$25.00	each
Authorised Disposal Application Fee (waste disposals requiring approval prior to disposal)	-	\$0.00	\$150.00	each
Event Bins – Servicing Fee	-	\$0.00	\$13.00	each
Event Bins (6-24 bins – delivery and collection within the Bundaberg Regional Council boundaries)	-	\$0.00	\$76.00	each
Special Burials (per 3 hours or part thereof) – in addition to applicable tonnage weight		\$0.00	\$150.00	each
TV's & Monitors	-	\$0.00	\$0.00	each
Un-scheduled Waste Collection Fee	-	\$0.00	\$28.00	each

Name	Legislation	LGA	Year 18/19 Fee (incl. GST)	Year 19/20 Fee (incl. GST)	Unit
OTHER CHARGEABLE ITEMS [cont	inued]				
Waste Contamination Fee	-		\$0.00	\$350.00	each
SALES					
Mulch – Commercial (loads greater than 3 tonnes) tonnes	-		\$0.00	\$20.00	per tonne
Mulch – Domestic M3	-		\$0.00	\$13.00	per cubic metre
CHILDERS WASTE FACILITY					
Domestic Minimum (240 litres or less)	-		\$0.00	\$7.50	each
Domestic vehicle over 4.5 tonne gvm/gcm (minimum charge \$22)	-		\$0.00	\$165.00	each
Mattress – larger than single bed size			\$0.00	\$10.00	each
Mattress – up to single bed size	-		\$0.00	\$5.00	each
Sedan/Station Wagon			\$0.00	\$12.00	each
Sedan/Station Wagon/Utility/Trailer – Clean Green Waste			\$0.00	\$7.50	each
Utility/Trailer (=< 4.5tonne gvm) – All other waste			\$0.00	\$16.00	each
COMMERCIAL					
Agricultural Plastic (Mulch Plastic) from within Bundaberg Regional Council boundaries – All Facilities (Minimum \$25.00)	-		\$0.00	\$135.00	per tonne
Asbestos and material containing asbestos (non-friable)	-			Not accepted	per tonne
Sheeting, pipes etc.					
Asbestos Contaminated Soil	-			Not accepted	per tonne
Must be wet					
Asphalt and Road Scrapings	-			Free	per tonne
Clean for recycling					
Cardboard or Co-mingled Recyclables (maximum 1 cubic metre)	-		\$0.00	\$5.00	per cubic metre
Clean Course Fill (contains natural material larger than 100mm diameter)	-		\$0.00	\$100.00	
Natural earth material greater than 100mm.	lo waste, concrete, s	teel, plastic or oth	ner contaminates	S.	
Clean Fill (earthen material)	-			Free	per tonne
Natural earth material no greater than 100mn	n No waste concrete	or other contam	inates		1

continued on next page ...

Page 123 of 147

lame	Legislation	LGA	Year 18/19 Fee (incl. GST)	Year 19/20 Fee (incl. GST)	Unit
OMMERCIAL [continued]					
Concrete (RRA) – clean concrete loads from within Bundaberg Regional Council ooundaries (minimum \$25.00)	-		\$0.00	\$150.00	per tonne
Concrete Washout and Brick	-		\$0.00	\$40.00	per tonne
Construction & Demolition Waste from vithin Bundaberg Regional Council coundaries – All Facilities (Minimum 625.00)	-		\$0.00	\$170.00	per tonne
Controlled Authorised Material – Wet	-			Not accepted	per tonne
Controlled authorised material that has been	wet down such as for	undry sand and o	dusty loads		
Dirty Fill (earthen material containing ess than 50% contaminates)	-		\$0.00	\$110.00	per tonne
Minimum 50% earthen material plus other wa	aste such as concrete	, steel, plastic or	other contamina	ites.	
Expanded Polystyrene	-			Not accepted	per tonne
Garden Bag Green Waste – standard size approximately 1 cubic metre containing lawns clippings and small	-		\$0.00	\$5.00	each
oranches only – All Facilities General Waste from OUTSIDE of Bundaberg Regional Council Boundaries - All Facilities	. (Not accepted	per tonne
General Waste from within Bundaberg Regional Council boundaries – All Facilities (Minimum \$25.00)			\$0.00	\$260.00	per tonne
No compactor waste trucks accepted.					
Green Waste – clean loads from within Bundaberg Regional Council boundaries minimum charge \$20)			\$0.00	\$95.00	per tonne
Hazardous/Regulated Waste (including Asbestos) from OUTSIDE of Bundaberg Regional Council boundaries – All Facilities	-			Not accepted	per tonne
Mattress – larger than single bed size	-		\$0.00	\$10.00	each
Mattress – up to single bed size	-		\$0.00	\$5.00	each
Mower Clippings – clean loads from vithin Bundaberg Regional Council poundaries – All Facilities except Qunaba (Minimum \$20.00)	-		\$0.00	\$75.00	per tonne
Nower Clippings – from within Bundaberg Regional Council boundaries - Qunaba Facility (Minimum \$10.00)	-		\$0.00	\$0.00	per tonne
Oversized sticks, mulch and other contaminants from composting activities	-			Not accepted	per tonne
Regulated Waste – Category 1	-			Not accepted	per tonne
Heavily regulated waste such as solid waste Amendment Regulation 2018 Sec. 64A	that doesn't have test	results as per th	ne Environmenta	l Protection (Reg	ulated Waste
Regulated Waste – Category 2	-			Not accepted	per tonne
Regulated Waste other than category 1 regul	lation waste such as b	piosolids, fish pro	cessing waste e	tc	
rickle Tape (Clean)	-			Free	per tonne

Page 124 of 147

Name	Legislation	LGA	Year 18/19 Fee (incl. GST)	Year 19/20 Fee (incl. GST)	Unit
TYRES (DOMESTIC AND COMMER	CIAL)				
Bobcat	-		\$0.00	\$13.00	each
Four Wheel Drive	-		\$0.00	\$8.50	each
Larger tyres	-		\$0.00	\$100.00	each
Motorbike/car/light utility	-		\$0.00	\$7.00	each
Tractor	-		\$0.00	\$68.00	each
Truck	-		\$0.00	\$24.00	each
OTHER CHARGEABLE ITEMS Administration Fee	-		\$0.00	\$25.00	
Authorised Disposal Application Fee (waste disposals requiring approval prior to disposal)	-		\$0.00	\$150.00	each
Event Bins – Servicing Fee	-		\$0.00	\$13.00	each
Event Bins (6-24 bins – delivery and collection within the Bundaberg Regional Council boundaries)	-	_ \	\$0.00	\$76.00	each
Special Burials (per 3 hours or part thereof) – in addition to applicable tonnage weight			\$0.00	\$150.00	each
TV's & Monitors			\$0.00	\$0.00	each
Un-scheduled Waste Collection Fee			\$0.00	\$28.00	each
Waste Contamination Fee			\$0.00	\$350.00	each
SALES					
Mulch – Commercial (loads greater than 3 tonnes) tonnes	-		\$0.00	\$20.00	per tonne
Mulch – Domestic M3	-		\$0.00	\$13.00	per cubic metre

TIRROAN WASTE FACILITY

DOMESTIC

Domestic Minimum (240 litres or less)	\$0.00	\$7.50	each
Domestic vehicle over 4.5 tonne - gvm/gcm (minimum charge \$22)	\$0.00	\$165.00	each
Mattress – larger than single bed size	\$0.00	\$10.00	each
Mattress – up to single bed size	\$0.00	\$5.00	each
Sedan/Station Wagon -	\$0.00	\$12.00	each
Sedan/Station Wagon/Utility/Trailer – - Clean Green Waste	\$0.00	\$7.50	each
Utility/Trailer (=< 4.5tonne gvm) – All - other waste	\$0.00	\$16.00	each

Page 125 of 147

lame	Legislation	LGA	Year 18/19 Fee (incl. GST)	Year 19/20 Fee (incl. GST)	Unit
OMMERCIAL					
Agricultural Plastic (Mulch Plastic) from within Bundaberg Regional Council poundaries – All Facilities (Minimum 525.00)	-			Not accepted	per tonne
Asbestos and material containing asbestos (non-friable)	-			Not accepted	per tonne
Asbestos Contaminated Soil	-			Not accepted	per tonne
flust be wet					
Asphalt and Road Scrapings Clean for recycling.	-			Not accepted	per tonne
Authorised Disposal Application Fee waste disposals requiring approval prior o disposal)	-		\$0.00	\$150.00	each
Cardboard or Co-mingled Recyclables (maximum 1 cubic metre)	-		\$0.00	\$5.00	per cubic metre
Clean Course Fill (contains natural naterial larger than 100mm diameter)	-		\$0.00	\$130.00	per tonne
Natural earth material greater than 100mm. No	waste, concrete, st	teel, plastic or ot	her contaminates	S.	
Clean Fill (earthen material)	-			Free	per tonne
Natural earth material no greater than 100mm.	No waste, concrete	or other contan	ninates.		
Concrete (RRA) – clean concrete loads rom within Bundaberg Regional Council coundaries (minimum \$25.00)	14		\$0.00	\$165.00	per tonne
Concrete Washout and Brick	-			Not accepted	per tonne
Construction & Demolition Waste from within Bundaberg Regional Council coundaries – All Facilities (Minimum \$25.00)			\$0.00	\$260.00	per tonne
Controlled Authorised Material – Wet	-			Not accepted	per tonne
Controlled authorised material that has been w	et down such as fo	undry sand and	dusty loads		
Dirty Fill (earthen material containing ess than 50% contaminates)	-		\$0.00	\$180.00	per tonne
dinimum 50% earthen material plus other wast	e such as concrete	, steel, plastic or	other contamina	ates.	
Expanded Polystyrene	-			Not accepted	per tonne
Garden Bag Green Waste – standard size approximately 1 cubic metre containing lawns clippings and small oranches only – All Facilities	-		\$0.00	\$5.00	each
General Waste from OUTSIDE of Bundaberg Regional Council Boundaries - All Facilities	-			Not accepted	each
General Waste from within Bundaberg Regional Council boundaries – All Facilities (Minimum \$25.00)	-		\$0.00	\$260.00	per tonne
No compactor waste trucks accepted					
Green Waste – clean loads from within Bundaberg Regional Council boundaries minimum charge \$20)	-		\$0.00	\$95.00	per tonne



COMMERCIAL [continued]

Hazardous/Regulated Waste (including Asbestos) from OUTSIDE of Bundaberg Regional Council boundaries – All Facilities	-		Not accepted	per tonne
Mattress – larger than single bed size	-	\$0.00	\$10.00	each
Mattress – up to single bed size	-	\$0.00	\$5.00	each
Mower Clippings – clean loads from within Bundaberg Regional Council boundaries – All Facilities except Qunaba (Minimum \$20.00)	-	\$0.00	\$75.00	per tonne
Mower Clippings – from within Bundaberg Regional Council boundaries – Qunaba Facility (Minimum \$10.00)	-	\$0.00	\$0.00	per tonne
Oversized sticks, mulch and other contaminants from composting activities	-		Not accepted	per tonne
Regulated Waste – Category 1	-		Not accepted	per tonne
Heavily regulated waste such as solid waste Amendment Regulation 2018 Sec. 64A	that doesn't have test resul	ts as per the Environmental	Protection (Reg	ulated Waste)
Regulated Waste – Category 2			Not accepted	per tonne
Regulated Waste other than category 1 regul	ation waste such as biosoli	ds, fish processing waste e	tc	
Trickle Tape (Clean)			Free	per tonne

TYRES (DOMESTIC AND COMMERCIAL)

Bobcat		\$0.00	\$13.00	each
Four Wheel Drive		\$0.00	\$8.50	each
Larger tyres	-	\$0.00	\$100.00	each
Motorbike/car/light utility	-	\$0.00	\$7.00	each
Tractor	-	\$0.00	\$68.00	each
Truck	-	\$0.00	\$24.00	each

OTHER CHARGEABLE ITEMS

Administration Fee	-	\$0.00	\$25.00	each
Event Bins – Servicing Fee	-	\$0.00	\$13.00	each
Event Bins (6-24 bins – delivery and collection within the Bundaberg Regional Council boundaries)	-	\$0.00	\$76.00	each
Special Burials (per 3 hours or part thereof) – in addition to applicable tonnage weight	-	\$0.00	\$150.00	each
TV's & Monitors	-	\$0.00	\$0.00	each
Un-scheduled Waste Collection Fee	-	\$0.00	\$28.00	each
Waste Contamination Fee	-	\$0.00	\$350.00	each

Page 127 of 147

Name	Legislation	LGA	Year 18/19 Fee (incl. GST)	Year 19/20 Fee (incl. GST)	Unit
SALES					
Mulch – Commercial (loads greater than 3 tonnes) tonnes	-		\$0.00	\$20.00	per tonne
Mulch – Domestic M3	-		\$0.00	\$13.00	per cubic

WOODGATE WASTE FACILITY

DOMESTIC


Domestic Minimum (240 litres or less)	-	\$0.00	\$7.50	each
Domestic vehicle over 4.5 tonne gvm/gcm (minimum charge \$22)	-	\$0.00	\$165.00	each
Mattress – larger than single bed size	-	\$0.00	\$10.00	each
Mattress – up to single bed size	-	\$0.00	\$5.00	each
Sedan/Station Wagon	-	\$0.00	\$12.00	each
Sedan/Station Wagon/Utility/Trailer – Clean Green Waste		\$0.00	\$7.50	each
Utility/Trailer (=< 4.5tonne gvm) – All other waste	-	\$0.00	\$16.00	each

COMMERCIAL

Agricultural Plastic (Mulch Plastic) from within Bundaberg Regional Council boundaries – All Facilities (Minimum \$25.00)		Not accepted	per tonne
Asbestos and material containing asbestos (non-friable)		Not accepted	per tonne
Asbestos Contaminated Soil		Not accepted	per tonne
Must be wet			
Asphalt and Road Scrapings	-	Not accepted	per tonne
Cardboard or Co-mingled Recyclables (maximum 1 cubic metre)	-	Not accepted	per cubic metre
Clean Course Fill (contains natural material larger than 100mm diameter)	-	Not accepted	per tonne
Natural earth material greater than 100mm. No	waste, concrete, steel, plasti	c or other contaminates.	
Clean Fill (earthen material)	-	Not accepted	per tonne
Natural earth material no greater than 100mm.	No waste, concrete or other	contaminates.	
Concrete (RRA) – clean concrete loads from within Bundaberg Regional Council boundaries (minimum \$25.00)	-	Not accepted	per tonne
Concrete Washout and Brick	-	Not accepted	per tonne
Construction & Demolition Waste from within Bundaberg Regional Council boundaries – All Facilities (Minimum \$25.00)	-	Not accepted	per tonne

continued on next page ...

Page 128 of 147



COMMERCIAL [continued]

Controlled Authorised Material – Wet	-		Not accepted	per tonne
Controlled authorised material that has been we	t down such as four	dry sand and dusty loads		
Dirty Fill (earthen material containing less than 50% contaminates)	-		Not accepted	per tonne
Minimum 50% earthen material plus other waste	such as concrete,	steel, plastic or other contamina	ates.	
Expanded Polystyrene	-		Not accepted	per tonne
Garden Bag Green Waste – standard size approximately 1 cubic metre containing lawns clippings and small branches only – All Facilities	-	\$0.00	\$5.00	each
General Waste from OUTSIDE of Bundaberg Regional Council Boundaries – All Facilities	-		Not accepted	per tonne
General Waste from within Bundaberg Regional Council boundaries – All Facilities (Minimum \$25.00)	-		Not accepted	per tonne
Green Waste – clean loads from within Bundaberg Regional Council boundaries (minimum charge \$20)		\$0.00	\$95.00	per tonne
Hazardous/Regulated Waste (including Asbestos) from OUTSIDE of Bundaberg Regional Council boundaries – All Facilities			Not accepted	per tonne
Mattress – larger than single bed size		\$0.00	\$10.00	each
Mattress – up to single bed size		\$0.00	\$5.00	each
Mower Clippings – clean loads from within Bundaberg Regional Council boundaries – All Facilities except Qunaba (Minimum \$20.00)		\$0.00	\$75.00	per tonne
Mower Clippings – from within Bundaberg Regional Council boundaries – Qunaba Facility (Minimum \$10.00)	-	\$0.00	\$0.00	per tonne
Oversized sticks, mulch and other contaminants from composting activities	-		Not accepted	per tonne
Regulated Waste – Category 1	-		Not accepted	per tonne
Heavily regulated waste such as solid waste that Amendment Regulation 2018 Sec. 64A	t doesn't have test r	esults as per the Environmenta	al Protection (Reg	ulated Wast
Regulated Waste – Category 2	-		Not accepted	per tonne
Regulated Waste other than category 1 regulation	on waste such as bid	osolids, fish processing waste e	etc	
Trickle Tape (Clean)	-		Not accepted	per tonne
. , ,				

TYRES (DOMESTIC AND COMMERCIAL)

Bobcat	-		Not accepted	each
Four Wheel Drive	-		Not accepted	each
Larger tyres	-		Not accepted	each
Motorbike/car/light utility	-	\$0.00	\$8.50	each
Tractor	-		Not accepted	each
Truck	-		Not accepted	each

Page 129 of 147

Name	Legislation	LGA	Year 18/19 Fee (incl. GST)	Year 19/20 Fee (incl. GST)	Unit
OTHER CHARGEABLE ITEMS					
Administration Fee	-		\$0.00	\$25.00	each
Authorised Disposal Application Fee (waste disposals requiring approval prior to disposal)	-		\$0.00	\$150.00	each
Event Bins – Servicing Fee	-		\$0.00	\$13.00	each
Event Bins (6-24 bins – delivery and collection within the Bundaberg Regional Council boundaries)	-		\$0.00	\$76.00	each
Special Burials (per 3 hours or part thereof) – in addition to applicable tonnage weight	-		\$0.00	\$150.00	each
TV's & Monitors	-		\$0.00	\$0.00	each
Un-scheduled Waste Collection Fee	-		\$0.00	\$28.00	each
Waste Contamination Fee	-		\$0.00	\$350.00	each
SALES					
Mulch – Commercial (loads greater than 3 tonnes) tonnes	-		\$0.00	\$20.00	per tonne
Mulch – Domestic M3			\$0.00	\$13.00	per cubic metre

MEADOWVALE WASTE FACILITY

DOMESTIC

Domestic Minimum (240 litres or less)	\$0.00	\$7.50	each
Domestic vehicle over 4.5 tonne - gvm/gcm (minimum charge \$22)	\$0.00	\$165.00	each
Mattress – larger than single bed size	\$0.00	\$10.00	each
Mattress – up to single bed size	\$0.00	\$5.00	each
Sedan/Station Wagon -	\$0.00	\$12.00	each
Sedan/Station Wagon/Utility/Trailer – Clean Green Waste	\$0.00	\$7.50	each
Utility/Trailer (=< 4.5tonne gvm) – All - other waste -	\$0.00	\$16.00	each

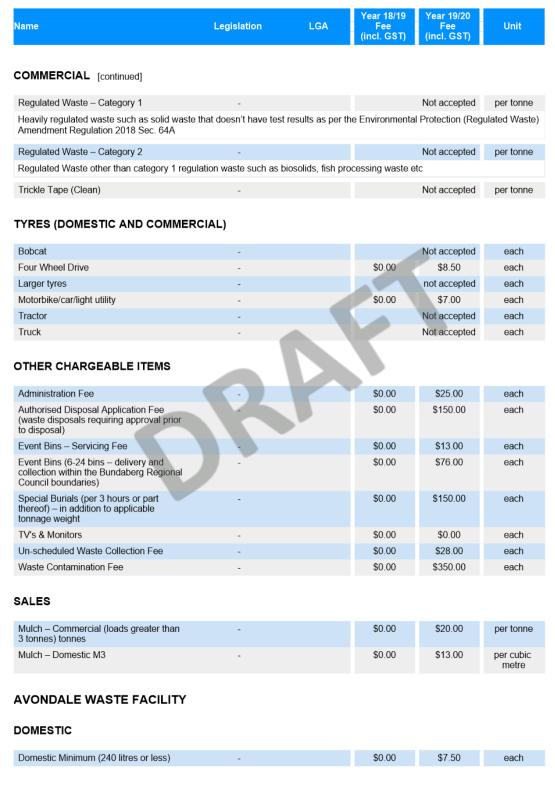
COMMERCIAL

Agricultural Plastic (Mulch Plastic) from within Bundaberg Regional Council boundaries – All Facilities (Minimum \$25.00)		Not accepted	per tonne
Asbestos and material containing asbestos (non-friable)	-	Not accepted	per tonne
Sheeting, pipes etc.			
Asbestos Contaminated Soil	-	Not accepted	per tonne
Must be wet			

continued on next page ...

Page 130 of 147

Name	Legislation	LGA	Year 18/19 Fee	Year 19/20 Fee	Unit
			(incl. GST)	(incl. GST)	
COMMERCIAL [continued]					
Asphalt and Road Scrapings	-			Not accepted	per tonne
Clean for recycling					
Cardboard or Co-mingled Recyclables (maximum 1 cubic metre)	-			Not accepted	per cubic metre
Clean Course Fill (contains natural material larger than 100mm diameter)	-			Not accepted	per tonne
Natural earth material greater than 100mm. No	waste, concrete, st	eel, plastic or oth	ner contaminates	S.	
Clean Fill (earthen material)	-			Not accepted	per tonne
Concrete (RRA) – clean concrete loads from within Bundaberg Regional Council boundaries (minimum \$25.00)	-			Not accepted	per tonne
Concrete Washout and Brick	-			Not accepted	per tonne
Construction & Demolition Waste from within Bundaberg Regional Council boundaries – All Facilities (Minimum \$25.00)	-			Not accepted	per tonne
Controlled Authorised Material – Wet	-			Not accepted	per tonne
Controlled authorised material that has been w	et down such as fou	indry sand and d	usty loads		
Dirty Fill (earthen material containing less than 50% contaminates)				Not accepted	per tonne
Minimum 50% earthen material plus other was	te such as concrete,	steel, plastic or	other contamina	ites.	
Expanded Polystyrene				Not accepted	per tonne
Garden Bag Green Waste – standard size approximately 1 cubic metre containing lawns clippings and small branches only – All Facilities			\$0.00	\$5.00	each
General Waste from OUTSIDE of Bundaberg Regional Council Boundaries – All Facilities				Not accepted	per tonne
General Waste from within Bundaberg Regional Council boundaries – All Facilities (Minimum \$25.00)	-			Not accepted	per tonne
Green Waste – clean loads from within Bundaberg Regional Council boundaries (minimum charge \$20)	-			Not accepted	per tonne
Hazardous/Regulated Waste (including Asbestos) from OUTSIDE of Bundaberg Regional Council boundaries – All Facilities	-			Not accepted	per tonne
Mattress – larger than single bed size	-		\$0.00	\$10.00	each
Mattress – up to single bed size	-		\$0.00	\$5.00	each
Mower Clippings – clean loads from within Bundaberg Regional Council boundaries – All Facilities except Qunaba (Minimum \$20.00)	-			Not accepted	per tonne
Mower Clippings – from within Bundaberg Regional Council boundaries – Qunaba Facility (Minimum \$10.00)	-		\$0.00	\$0.00	per tonne
Oversized sticks, mulch and other contaminants from composting activities	-			Not accepted	per tonne



lame	Legislation	LGA	Year 18/19 Fee (incl. GST)	Year 19/20 Fee (incl. GST)	Unit
DOMESTIC [continued]					
Domestic vehicle over 4.5 tonne gvm/gcm (minimum charge \$22)	-			Not accepted	each
Mattress – larger than single bed size	-		\$0.00	\$10.00	each
Mattress – up to single bed size	-		\$0.00	\$5.00	each
Sedan/Station Wagon	-		\$0.00	\$12.00	each
Sedan/Station Wagon/Utility/Trailer – Clean Green Waste	-		\$0.00	\$7.50	each
Utility/Trailer (=< 4.5tonne gvm) – All other waste	-		\$0.00	\$16.00	each
COMMERCIAL					
Agricultural Plastic (Mulch Plastic) from within Bundaberg Regional Council boundaries – All Facilities (Minimum \$25.00)	-			Not accepted	per tonne
Asbestos and material containing asbestos (non-friable)	-			Not accepted	per tonne
Asbestos Contaminated Soil				Not accepted	per tonne
Asphalt and Road Scrapings	-			Not accepted	per tonne
Clean for recycling.					
Cardboard or Co-mingled Recyclables (maximum 1 cubic metre)	124			Not accepted	per cubic metre
Clean Course Fill (contains natural material larger than 100mm diameter)				Not accepted	per tonne
Natural earth material greater than 100mm.	No waste, concrete, st	eel, plastic or otl	ner contaminates	S.	
Clean Fill (earthen material)				Not accepted	per tonne
Natural earth material no greater than 100m	m. No waste, concrete	or other contam	ninates.		
Concrete (RRA) – clean concrete loads from within Bundaberg Regional Council boundaries (minimum \$25.00)	-			Not accepted	per tonne
Concrete Washout and Brick	-			Not accepted	per tonne
Construction & Demolition Waste from within Bundaberg Regional Council boundaries – All Facilities (Minimum \$25.00)	-			Not accepted	per tonne
Controlled Authorised Material – Wet	-			Not accepted	per tonne
Controlled authorised material that has beer	n wet down such as for	undry sand and o	lusty loads		
Dirty Fill (earthen material containing less than 50% contaminates)	-			Not accepted	per tonne
Expanded Polystyrene	-			Not accepted	per tonne
Garden Bag Green Waste – standard size approximately 1 cubic metre containing lawns clippings and small branches only – All Facilities	-		\$0.00	\$5.00	each
General Waste from OUTSIDE of Bundaberg Regional Council Boundaries – All Facilities	-			Not accepted	per tonne

Name	Legislation	LGA	Year 18/19 Fee (incl. GST)	Year 19/20 Fee (incl. GST)	Unit
COMMERCIAL [continued]					
General Waste from within Bundaberg Regional Council boundaries – All Facilities (Minimum \$25.00)	-			Not accepted	per tonne
Green Waste – clean loads from within Bundaberg Regional Council boundaries (minimum charge \$20)	-			Not accepted	per tonne
Hazardous/Regulated Waste (including Asbestos) from OUTSIDE of Bundaberg Regional Council boundaries – All Facilities	-			Not accepted	per tonne
Mattress – larger than single bed size	-		\$0.00	\$10.00	each
Mattress – up to single bed size	-		\$0.00	\$5.00	each
Mower Clippings – clean loads from within Bundaberg Regional Council boundaries – All Facilities except Qunaba (Minimum \$20.00)	-		\$0.00	\$75.00	per tonne
Mower Clippings – from within Bundaberg Regional Council boundaries – Qunaba Facility (Minimum \$10.00)	-			Not accepted	per tonne
Oversized sticks, mulch and other contaminants from composting activities				Not accepted	per tonne
Regulated Waste – Category 1				Not accepted	per tonne
Heavily regulated waste such as solid waste Amendment Regulation 2018 Sec. 64A	e that doesn't have test r	esults as per th	e Environmenta	Protection (Reg	ulated Waste)
Regulated Waste – Category 2				Not accepted	per tonne
Regulated Waste other than category 1 regu	ulation waste such as bio	solids, fish pro	cessing waste e	tc	

TYRES (DOMESTIC AND COMMERCIAL)

Trickle Tape (Clean)

Bobcat	-		Not accepted	each
Four Wheel Drive	-	\$0.00	\$8.50	each
Larger tyres	-		Not accepted	each
Motorbike/car/light utility	-	\$0.00	\$7.00	each
Tractor	-		Not accepted	each
Truck	-		Not accepted	each

OTHER CHARGEABLE ITEMS

Administration Fee	-	\$0.00	\$25.00	each
Authorised Disposal Application Fee (waste disposals requiring approval prior to disposal)	-	\$0.00	\$150.00	each
Event Bins – Servicing Fee	-	\$0.00	\$13.00	each
Event Bins (6-24 bins – delivery and collection within the Bundaberg Regional Council boundaries)		\$0.00	\$76.00	each

continued on next page ...

Not accepted

per tonne

Name	Legislation	LGA	Year 18/19 Fee (incl. GST)	Year 19/20 Fee (incl. GST)	Unit
OTHER CHARGEABLE ITEMS [contin	nued]				
Special Burials (per 3 hours or part thereof) – in addition to applicable tonnage weight	-		\$0.00	\$150.00	each
TV's & Monitors	-		\$0.00	\$0.00	each
Un-scheduled Waste Collection Fee	-		\$0.00	\$28.00	each
Waste Contamination Fee	-		\$0.00	\$350.00	each
BALES					
Mulch – Commercial (loads greater than 3 tonnes) tonnes	-		Not av	ailable for sale	per tonne
Mulch – Domestic M3	-		Not av	ailable for sale.	per cubic metre
SOUTH KOLAN WASTE FACILIT	v				
SOUTH ROLAN WAS TE FACILIT	ī				
OOMESTIC		•			
Domestic Minimum (240 litres or less)	-		\$0.00	\$7.50	each
Domestic vehicle over 4.5 tonne gvm/gcm (minimum charge \$22)				Not accepted	each
Mattress – larger than single bed size			\$0.00	\$10.00	each
Mattress – up to single bed size			\$0.00	\$5.00	each
Sedan/Station Wagon			\$0.00	\$12.00	each
Sedan/Station Wagon/Utility/Trailer – Clean Green Waste			\$0.00	\$7.50	each
Utility/Trailer (=< 4.5tonne gvm) – All other waste			\$0.00	\$16.00	each
COMMERCIAL					
Agricultural Plastic (Mulch Plastic) from within Bundaberg Regional Council boundaries – All Facilities (Minimum \$25.00)	-			Not accepted	per tonne
Asbestos and material containing asbestos (non-friable)	-			Not accepted	per tonne
Sheeting, pipes etc.					
Asbestos Contaminated Soil	-			Not accepted	per tonne
Must be wet					
Asphalt and Road Scrapings	-			Not accepted	per tonne
Clean for recycling.					
Cardboard or Co-mingled Recyclables				Not accepted	per cubic

ame	Legislation	LGA	Year 18/19 Fee (incl. GST)	Year 19/20 Fee (incl. GST)	Unit
OMMERCIAL [continued]					
Clean Course Fill (contains natural	-			Not accepted	per tonne
naterial larger than 100mm diameter)				riot decopted	portorine
latural earth material greater than 100mm. N	lo waste, concrete, st	eel, plastic or oth	ner contaminates	S.	
Clean Fill (earthen material)	-			Not accepted	per tonne
latural earth material no greater than 100mn	n. No waste, concrete	or other contam	inates.		
Concrete (RRA) – clean concrete loads rom within Bundaberg Regional Council oundaries (minimum \$25.00)	-			Not accepted	per tonne
Concrete Washout and Brick	-			Not accepted	per tonne
Construction & Demolition Waste from vithin Bundaberg Regional Council oundaries – All Facilities (Minimum 25.00)	-			Not accepted	per tonne
Controlled Authorised Material – Wet	-		74	Not accepted	per tonn
controlled authorised material that has been	wet down such as fou	indry sand and d	lusty loads		
Dirty Fill (earthen material containing ess than 50% contaminates)				Not accepted	per tonn
linimum 50% earthen material plus other wa	ste such as concrete	steel, plastic or	other contamina	ates.	
xpanded Polystyrene				Not accepted	per tonn
Garden Bag Green Waste – standard ize approximately 1 cubic metre ontaining lawns clippings and small ranches only – All Facilities	2		\$0.00	\$5.00	each
Seneral Waste from OUTSIDE of Bundaberg Regional Council Boundaries - All Facilities				Not Accepted	per tonn
General Waste from within Bundaberg Regional Council boundaries – All Pacilities (Minimum \$25.00)	-			Not accepted	each
Green Waste – clean loads from within Bundaberg Regional Council boundaries minimum charge \$20)	-			Not accepted	per tonn
lazardous/Regulated Waste (including Asbestos) from OUTSIDE of Bundaberg Regional Council boundaries – All acilities	-			Not accepted	per tonn
Mattress – larger than single bed size	-		\$0.00	\$10.00	each
Mattress – up to single bed size	-		\$0.00	\$5.00	each
lower Clippings – clean loads from vithin Bundaberg Regional Council oundaries – All Facilities except unaba (Minimum \$20.00)	-		\$0.00	\$75.00	per tonn
lower Clippings – from within undaberg Regional Council boundaries Qunaba Facility (Minimum \$10.00)	-			Not accepted	per tonn
Oversized sticks, mulch and other ontaminants from composting activities	-			Not accepted	per tonn
ontaininants from composting activities					



TYRES (DOMESTIC AND COMMERCIAL)

Regulated Waste – Category 2 -	Not accepted	per tonne			
Regulated Waste other than category 1 regulation waste such as biosolids, fish processing waste etc					
Trickle Tape (Clean)	Not accepted	per tonne			

Bobcat Not accepted each Four Wheel Drive Not accepted each Larger tyres Not accepted each Motorbike/car/light utility Not accepted each Tractor Not accepted each Truck Not accepted each

OTHER CHARGEABLE ITEMS

Administration Fee		\$0.00	\$25.00	each
Authorised Disposal Application Fee (waste disposals requiring approval prior to disposal)		\$0.00	\$150.00	each
Event Bins – Servicing Fee		\$0.00	\$13.00	each
Event Bins (6-24 bins – delivery and collection within the Bundaberg Regional Council boundaries)		\$0.00	\$76.00	each
Special Burials (per 3 hours or part thereof) – in addition to applicable tonnage weight) ~	\$0.00	\$150.00	each
TV's & Monitors		\$0.00	\$0.00	each
Un-scheduled Waste Collection Fee	-	\$0.00	\$28.00	each
Waste Contamination Fee	-	\$0.00	\$350.00	each

SALES

Mulch – Commercial (loads greater than 3 tonnes) tonnes	-	\$0.00	\$20.00	per tonne
Mulch – Domestic M3	-	\$0.00	\$13.00	per cubic metre

BOOYAL WASTE FACILITY

DOMESTIC

Domestic Minimum (240 litres or less)	-	\$0.00	\$7.50	each
Domestic vehicle over 4.5 tonne gvm/gcm (minimum charge \$22)	-		Not accepted	each
Mattress – larger than single bed size	-	\$0.00	\$10.00	each
Mattress – up to single bed size	-	\$0.00	\$5.00	each

Page 137 of 147

DOMESTIC [continued] Sedan/Station Wagon	Name	Legislation	LGA	Year 18/19 Fee	Year 19/20 Fee	Unit
Sedan/Station Wagon Utility/Trailer - So.00 \$12.00 each Clean Creen Waste Utility/Trailer (< 4 stonne gym) - All other waste So.00 \$15.00 each other waste So.00 \$16.00 each other waste So.00 each other waste So.00 \$16.00 each other waste So.00 each other waste So.00 \$16.00 each other waste So.00 each other waste So.00 \$16.00 each other waste So.00 each each other waste So.00 \$16.00 each other waste So.00 each each other waste So.00 each other waste So.00 \$16.00 each other waste So.00 each each other waste So.00 \$16.00 each other waste So.00 each each other waste So.00 \$16.00 each other waste So.00 \$16.00 each other waste So.00 each each other waste So.00 \$16.00 each other waste So.00 \$16.00 each each each each each each each each				(incl. GST)		
Sedan/Station Wagon						
Sedan/Station Wagon/Utility/Trailer	DOMESTIC [continued]					
Clean Creen Waste Utility/Trailer (=< 4.5tonne gwm) – All o . \$0.00 \$16.00 each COMMERCIAL Agricultural Plastic (Mulch Plastic) from within Bundaberg Regional Council boundaries — All Facilities (Minimum \$25.00) Asbestos and material containing a not accepted per tonne asbestos (non-friable) sheeting, pipes etc. Asbestos Contaminated Soil not accepted per tonne must be wet Asphalt and Road Scrapings - not accepted per tonne function of the company of the contaminated soil not accepted per tonne dean for recycling Cardboard or Co-mingled Recyclables (maximum 1 cubic metre) Clean Course Fill (contains natural naterial in a not accepted per tonne material larger than 100mm No waste, concrete, steel, plastic or other contaminates Clean Fill (earther material) not accepted per tonne natural earth material or greater than 100mm. No waste, concrete or other contaminates Concrete (RRA) — clean concrete loads from within Bundaberg Regional Council boundaries (Minimum \$25.00) Concrete Washout and Brick - not accepted per tonne natural or and succepted per tonne subtrain bundaberg Regional Council boundaries (Minimum \$25.00) Controlled Authorised Material — Wet - not accepted per tonne controlled authorised material that has been wet down such as foundry sand and dusty loads Dirty Fill (carther material containing - not accepted per tonne controlled authorised material plus other waste such as concrete, steel, plastic or other contaminates Expanded Polystyrene - not accepted per tonne each stranger and stranger	Sedan/Station Wagon	-		\$0.00	\$12.00	each
COMMERCIAL Agricultural Plastic (Mulch Plastic) from within Bundaberg Regional Council boundaries - All Facilities (Minimum \$2.25 0.0) Asbestos and material containing a not accepted per tonne absolute (maximum \$2.25 0.0) Asbestos Contaminated Soil not accepted per tonne must be wet Asphalt and Road Scrapings on the accepted per tonne function for ecycling Cardboard or Co-mingled Recyclables (maximum 1 cubic metre) Clean Four Fey Cling (contains natural material per tonne dameter) natural earth material greater than 100mm No waste, concrete, steel, plastic or other contaminates Clean Fall (earthern material) not accepted per tonne mutural earth material preater than 100mm No waste, concrete or other contaminates Cloncrete (RRA) - clean concrete loads from within Bundaberg Regional Council boundaries (minimum \$25.00) Concrete (RRA) - clean concrete loads from within Bundaberg Regional Council boundaries (minimum \$25.00) Controlled Authorised Material - wet concrete down such as foundry sand and dusty loads Dirty Fill (earthern material plus other waste such as concrete, steel, plastic or other contaminates Expanded Polystyrene not accepted per tonne accepted per tonne per ton		-		\$0.00	\$7.50	each
Agricultural Plastic (Mulch Plastic) from within Bundaberg Regional Council boundaries – All Facilities (Minimum \$250 00) Asbestos and material containing asbestos (non-fiable) sheeting, pipes etc. Asbestos Contaminated Soil not accepted per tonne must be wet Asphalt and Road Scrapings - not accepted per tonne must be wet Asphalt and Road Scrapings - not accepted per tonne clean for recycling Cardboard or Co-mingled Recyclables (maximum t cubic metre) Clean Course Fill (contains natural naterial larger than 100mm diameler) natural earth material grager than 100mm. No waste, concrete, steel, plastic or other contaminates Clean Fill (earthen material) Concrete (RRA) – clean concrete loads from within Bundaberg Regional Council boundaries (minimum \$250 0) Concrete Washout and Brick - not accepted per tonne houndaries (minimum \$250 0) Concrete Washout and Brick - not accepted boundaries (minimum \$250 0) Concrete Washout and Brick - not accepted per tonne controlled Authorised Material – Wet - not accepted boundaries – All Facilities (Minimum \$250 0) Concrete Washout and Brick - not accepted per tonne controlled Authorised Material – Wet - not accepted boundaries – All Facilities (Minimum \$250 0) Concrete Washout and Brick - not accepted per tonne controlled Authorised Material – Wet - not accepted per tonne controlled Authorised material that has been wet down such as foundry sand and dusty loads Dirty Fill (earthen material plus other waste such as concrete, steel, plastic or other contaminates Expanded Polystyrene - not accepted per tonne each size approximately 1 cubic metre contaming lews clippings and small branches only – All Facilities (General Waste from Will Signeral Signeral Council Boundaries (Bernal Waste from Will Signeral Signeral Council Boundaries (Bernal Waste from Will Signeral Signeral Council Boundaries) Figure 1 - Not accepted per tonne each signeral Waste from OUTSIDE of Boundaberg Regional Council Boundaries (Bernal Waste from OUTSIDE of Boundaberg Regional Council Boundaberg R		-		\$0.00	\$16.00	each
within Bundaberg Regional Council boundains – All Facilities (Minimum \$25.00) Asbestos and material containing a not accepted per tonne asbestos (non-friable) Sheeting, pipes etc. Asbestos Contaminated Soil - not accepted per tonne must be wet Asphalt and Road Scrapings - not accepted per tonne clean for recycling Cardboard or Co-mingled Recyclables (maximum Lubic metre) - not accepted per cubic maximum Lubic metre) Clean Course Fill (contains natural material greater than 100mm No waste, concrete, steel, plastic or other contaminates Clean Fill (earthen material) - not accepted per tonne natural arger than 100mm Ao waste, concrete or other contaminates Clean Fill (earthen material) - not accepted per tonne natural earth material arger than 100mm No waste, concrete or other contaminates Cloar Fill (earthen material) - not accepted per tonne natural earth material or greater than 100mm No waste, concrete or other contaminates Concrete (RRA) – clean concrete loads from within Bundaberg Regional Council boundaries (minimum \$25.00) Concrete Washout and Brick - not accepted per tonne within Bundaberg Regional Council boundaries (minimum \$25.00) Concrete Washout and Brick - not accepted per tonne within Bundaberg Regional Council boundaries (minimum \$25.00) Controlled Authorised Material - Wet - not accepted per tonne within Bundaberg Regional Council boundaries (minimum \$25.00) Dirty Fill (earthen material that has been wet down such as foundry sand and dusty loads Dirty Fill (earthen material that has been wet down such as foundry sand and dusty loads Dirty Fill (earthen material plus other waste such as concrete, steel, plastic or other contaminates Expanded Polystyrene - not accepted per tonne earch size approximately 1 cubic metre contaming and small branches only – All Facilities and small branches only – All Facilities Garden Bag Green Waste – standard - \$0.00 Earthen Bag Green Waste – standard - \$0.00 Earthen Bag Green Waste – standard - \$0.00 Earthen Bag Green Waste – standard - \$0.00 Ea	COMMERCIAL					
asbestos (non-friable) sheeting, pipes etc. Asbestos Contaminated Soil - not accepted per tonne must be wet Asphalt and Road Scrapings - not accepted per tonne clean for recycling Cardboard or Co-mingled Recyclables (maximum 1 cubic metre) Clean Course Fill (contains natural material larger than 100mm diameter) natural earth material greater than 100mm. No waste, concrete, steel, plastic or other contaminates Clean Fill (earthen material) - not accepted per tonne natural earth material no greater than 100mm. No waste, concrete or other contaminates Concrete (RRA) – clean concrete loads from within Bundaberg Regional Council boundaries (minimum \$25.00) Concrete Washout and Brick - not accepted per tonne within Bundaberg Regional Council boundaries – not accepted per tonne within Bundaberg Regional Council boundaries – All Facilities (Minimum \$25.00) Controlled Authorised Material – Wet - not accepted per tonne controlled authorised material that has been wet down such as foundry sand and dusty loads Dirty Fill (earthen material plus other waste such as concrete, steel, plastic or other contaminates Expanded Polystyrene - not accepted per tonne Garden Bag Green Waste – standard - \$0.00 \$5.00 \$5.00 each minimum 50% earthen material plus other waste such as concrete, steel, plastic or other contaminates Expanded Polystyrene - not accepted per tonne Garden Bag Green Waste – standard - \$0.00 \$5.00 each containing lawns clippings and small branches only – All Facilities General Waste from OUTSIDE of Per tonne	within Bundaberg Regional Council boundaries – All Facilities (Minimum	-			not accepted	per tonne
Asbestos Contaminated Soil - not accepted per tonne must be wet Asphalt and Road Scrapings - not accepted per tonne clean for recycling Cardboard or Co-mingled Recyclables (maximum 1 cubic metre) Clean Course Fill (contains natural material larger than 100mm No waste, concrete, steel, plastic or other contaminates Clean Fill (earthen material) - not accepted per tonne natural earth material greater than 100mm. No waste, concrete or other contaminates Clean Fill (earthen material) - not accepted per tonne natural earth material no greater than 100mm. No waste, concrete or other contaminates Concrete (RRA) - clean concrete loads from within Bundaberg Regional Council boundaries (minimum \$25.00) Concrete Washout and Brick - not accepted per tonne within Bundaberg Regional Council boundaries - All Facilities (Minimum \$25.00) Controlled Authorised Material - Wet - not accepted per tonne within Bundaberg Regional Council boundaries - All Facilities (Minimum \$25.00) Controlled Authorised Material - Wet - not accepted per tonne controlled authorised material that has been wet down such as foundry sand and dusty loads Dirty Fill (earthen material containing less than 50% contaminates) Expanded Polystyrene - not accepted per tonne Garden Bag Green Waste - standard - \$0.00 \$5.00 each material containing lawns clippings and small branches only - All Facilities General Waste from OUTSIDE of Bundaberg Regional Council Boundaries		-			not accepted	per tonne
must be wet Asphalt and Road Scrapings - not accepted per tonne clean for recycling Cardboard or Co-mingled Recyclables (maximum 1 cubic metre) Clean Course Fill (contains natural material larger than 100mm diameter) natural earth material greater than 100mm. No waste, concrete, steel, plastic or other contaminates Clean Fill (earthen material) - not accepted per tonne natural earth material progret than 100mm. No waste, concrete or other contaminates Clean Fill (earthen material) - not accepted per tonne natural earth material no greater than 100mm. No waste, concrete or other contaminates Concrete (RRA) - clean concrete loads row within Bundaberg Regional Council boundaries (minimum \$25.00) Concrete Washout and Brick - not accepted per tonne within Bundaberg Regional Council boundaries (minimum \$25.00) Construction & Demolition Waste from - not accepted per tonne within Bundaberg Regional Council boundaries (minimum \$25.00) Controlled Authorised Material – Wet - not accepted per tonne controlled authorised material that has been wet down such as foundry sand and dusty loads Dirty Fill (earthen material plus other waste such as concrete, steel, plastic or other contaminates Expanded Polystyrene - not accepted per tonne Garden Bag Green Waste – standard - \$0.00 \$5.00 each size approximately 1 cubic metre containing lawns clippings and small branches only – All Facilities General Waste from OUTSIDE of Per tonne	sheeting, pipes etc.					
Asphalt and Road Scrapings - not accepted per tonne clean for recycling Cardboard or Co-mingled Recyclables (maximum 1 cubic metre) - not accepted metre Clean Course Fill (contains natural not accepted material larger than 100mm diameter) - not accepted per tonne material earth material greater than 100mm. No waste, concrete, steel, plastic or other contaminates Clean Fill (earthen material) - not accepted per tonne natural earth material no greater than 100mm. No waste, concrete or other contaminates Concrete (RRA) – clean concrete loads from within Bundaberg Regional Council boundaries (minimum \$25.00) Concrete Washout and Brick - not accepted per tonne Construction & Demolition Waste from within Bundaberg Regional Council boundaries – All Facilities (Minimum \$25.00) Controlled Authorised Material – Wet - not accepted per tonne controlled authorised material that has been wet down such as foundry sand and dusty loads Dirty Fill (earthen material containing esset than 50% contaminates) minimum 50% earthen material plus other waste such as concrete, steel, plastic or other contaminates Expanded Polystyrene - not accepted per tonne Garden Bag Green Waste – standard - \$0.00 \$5.00 each size approximately 1 cubic metre containing lawns clippings and small branches only – All Facilities General Waste from OUTSIDE of each size approximately and small branches only – All Facilities General Waste from OUTSIDE of each size approximately and small branches only – All Facilities Per tonne	Asbestos Contaminated Soil	-			not accepted	per tonne
Clean for recycling Cardboard or Co-mingled Recyclables (maximum 1 cubic metre) Clean Course Fill (contains natural material larger than 100mm diameter) natural earth material greater than 100mm. No waste, concrete, steel, plastic or other contaminates Clean Fill (earthen material) Concrete (RRA) – clean concrete loads or other contaminates Concrete (RRA) – clean concrete loads or other contaminates Concrete (RRA) – clean concrete loads or other contaminates Concrete (RRA) – clean concrete loads or other contaminates Concrete (RRA) – clean concrete loads or other contaminates Concrete (RRA) – clean concrete loads or other contaminates Concrete (RRA) – clean concrete loads or other contaminates Concrete (RRA) – clean concrete loads or other contaminates Concrete (RRA) – clean concrete loads or other contaminates Concrete (RRA) – clean concrete loads or other contaminates Concrete (RRA) – clean concrete loads or other contaminates Concrete (RRA) – clean concrete loads or other contaminates Per tonne construction & Demolition Waste from or other contaminates Dirty Fill (earthen material containing or other waste such as concrete, steel, plastic or other contaminates Expanded Polystyrene or ontaminates Expanded P	must be wet					
Cardboard or Co-mingled Recyclables (maximum 1 cubic metre)	Asphalt and Road Scrapings				not accepted	per tonne
(maximum 1 cubic metre) Clean Course Fill (contains natural material larger than 100mm diameter) natural earth material greater than 100mm. No waste, concrete, steel, plastic or other contaminates Clean Fill (earthen material) Clean Fill (earthen material) Concrete (RRA) – clean concrete loads from within Bundaberg Regional Council boundaries (minimum \$25.00) Concrete Washout and Brick Construction & Demolition Waste from within Bundaberg Regional Council boundaries – All Facilities (Minimum \$25.00) Controlled Authorised Material – Wet controlled authorised material that has been wet down such as foundry sand and dusty loads Dirty Fill (earthen material containing - not accepted per tonne less than 50% contaminates) minimum 50% earthen material plus other waste such as concrete, steel, plastic or other contaminates Expanded Polystyrene Garden Bag Green Waste – standard size approximately 1 cubic metre containing lavns clippings and small branches only – All Facilities General Waste from OUTSIDE of - not accepted Per tonne Per tonne mot accepted Per tonne Per tonne Per tonne Per tonne Per tonne	clean for recycling					
material larger than 100mm diameter) natural earth material greater than 100mm. No waste, concrete, steel, plastic or other contaminates Clean Fill (earthen material) - not accepted per tonne natural earth material no greater than 100mm. No waste, concrete or other contaminates Concrete (RRA) – clean concrete loads from within Bundaberg Regional Council boundaries (minimum \$25.00) Concrete Washout and Brick - not accepted per tonne Construction & Demolition Waste from within Bundaberg Regional Council boundaries – All Facilities (Minimum \$25.00) Controlled Authorised Material – Wet - not accepted per tonne controlled Authorised material that has been wet down such as foundry sand and dusty loads Dirty Fill (earthen material containing - not accepted per tonne less than 50% contaminates) minimum 50% earthen material plus other waste such as concrete, steel, plastic or other contaminates Expanded Polystyrene - not accepted per tonne Garden Bag Green Waste – standard - \$0.00 \$5.00 each general Waste from OUTSIDE of - not accepted Per tonne General Waste from OUTSIDE of - not accepted Per tonne					not accepted	
Clean Fill (earthen material)					not accepted	per tonne
natural earth material no greater than 100mm. No waste, concrete or other contaminates Concrete (RRA) – clean concrete loads from within Bundaberg Regional Council boundaries (minimum \$25.00) Concrete Washout and Brick - not accepted per tonne Construction & Demolition Waste from - within Bundaberg Regional Council boundaries – All Facilities (Minimum \$25.00) Controlled Authorised Material – Wet - not accepted per tonne controlled authorised material that has been wet down such as foundry sand and dusty loads Dirty Fill (earthen material containing - not accepted per tonne less than 50% contaminates) minimum 50% earthen material plus other waste such as concrete, steel, plastic or other contaminates Expanded Polystyrene - not accepted per tonne Garden Bag Green Waste – standard - \$0.00 \$5.00 each size approximately 1 cubic metre containing lawns clippings and small branches only – All Facilities General Waste from OUTSIDE of - not accepted Per tonne Bundaberg Regional Council Boundaries	natural earth material greater than 100mm. N	o waste, concrete, ste	eel, plastic or oth	er contaminates		
Concrete (RRA) – clean concrete loads from within Bundaberg Regional Council boundaries (minimum \$25.00) Concrete Washout and Brick - not accepted per tonne within Bundaberg Regional Council boundaries – All Facilities (Minimum \$25.00) Controlled Authorised Material – Wet - not accepted per tonne controlled authorised material that has been wet down such as foundry sand and dusty loads Dirty Fill (earthen material containing - not accepted per tonne less than 50% contaminates) minimum 50% earthen material plus other waste such as concrete, steel, plastic or other contaminates Expanded Polystyrene - not accepted per tonne Garden Bag Green Waste – standard - \$0.00 \$5.00 each size approximately 1 cubic metre containing lawns clippings and small branches only – All Facilities General Waste from OUTSIDE of Bundaberg Regional Council Boundaries	Clean Fill (earthen material)				not accepted	per tonne
from within Bundaberg Regional Council boundaries (minimum \$25.00) Concrete Washout and Brick - not accepted per tonne Construction & Demolition Waste from within Bundaberg Regional Council boundaries - All Facilities (Minimum \$25.00) Controlled Authorised Material - Wet - not accepted per tonne controlled authorised material that has been wet down such as foundry sand and dusty loads Dirty Fill (earthen material containing - not accepted per tonne less than 50% contaminates) minimum 50% earthen material plus other waste such as concrete, steel, plastic or other contaminates Expanded Polystyrene - not accepted per tonne Garden Bag Green Waste - standard - \$0.00 \$5.00 each size approximately 1 cubic metre containing lawns clippings and small branches only - All Facilities General Waste from OUTSIDE of - not accepted Per tonne Bundaberg Regional Council Boundaries	natural earth material no greater than 100mm	n. No waste, concrete	or other contami	nates		
Construction & Demolition Waste from within Bundaberg Regional Council boundaries – All Facilities (Minimum \$25.00) Controlled Authorised Material – Wet - not accepted per tonne controlled authorised material that has been wet down such as foundry sand and dusty loads Dirty Fill (earthen material containing less than 50% contaminates) minimum 50% earthen material plus other waste such as concrete, steel, plastic or other contaminates Expanded Polystyrene - not accepted per tonne Garden Bag Green Waste – standard - \$0.00 \$5.00 each size approximately 1 cubic metre containing lawns clippings and small branches only – All Facilities General Waste from OUTSIDE of Bundaberg Regional Council Boundaries	from within Bundaberg Regional Council	-			not accepted	per tonne
within Bundaberg Regional Council boundaries – All Facilities (Minimum \$25.00) Controlled Authorised Material – Wet - not accepted per tonne controlled authorised material that has been wet down such as foundry sand and dusty loads Dirty Fill (earthen material containing - not accepted per tonne less than 50% contaminates) minimum 50% earthen material plus other waste such as concrete, steel, plastic or other contaminates Expanded Polystyrene - not accepted per tonne Garden Bag Green Waste – standard - \$0.00 \$5.00 each size approximately 1 cubic metre containing lawns clippings and small branches only – All Facilities General Waste from OUTSIDE of Bundaberg Regional Council Boundaries	Concrete Washout and Brick	-			not accepted	per tonne
controlled authorised material that has been wet down such as foundry sand and dusty loads Dirty Fill (earthen material containing less than 50% contaminates) minimum 50% earthen material plus other waste such as concrete, steel, plastic or other contaminates Expanded Polystyrene - not accepted per tonne Garden Bag Green Waste – standard - \$0.00 \$5.00 each size approximately 1 cubic metre containing lawns clippings and small branches only – All Facilities General Waste from OUTSIDE of Bundaberg Regional Council Boundaries	within Bundaberg Regional Council boundaries – All Facilities (Minimum	-			not accepted	per tonne
Dirty Fill (earthen material containing less than 50% contaminates) minimum 50% earthen material plus other waste such as concrete, steel, plastic or other contaminates Expanded Polystyrene Garden Bag Green Waste – standard - \$0.00 \$5.00 each size approximately 1 cubic metre containing lawns clippings and small branches only – All Facilities General Waste from OUTSIDE of - not accepted Per tonne Bundaberg Regional Council Boundaries	Controlled Authorised Material – Wet	-			not accepted	per tonne
less than 50% contaminates) minimum 50% earthen material plus other waste such as concrete, steel, plastic or other contaminates Expanded Polystyrene - not accepted per tonne Garden Bag Green Waste – standard - \$0.00 \$5.00 each size approximately 1 cubic metre containing lawns clippings and small branches only – All Facilities General Waste from OUTSIDE of Bundaberg Regional Council Boundaries	controlled authorised material that has been	wet down such as fou	ndry sand and du	usty loads		
Expanded Polystyrene - not accepted per tonne Garden Bag Green Waste – standard - \$0.00 \$5.00 each size approximately 1 cubic metre containing lawns clippings and small branches only – All Facilities General Waste from OUTSIDE of Bundaberg Regional Council Boundaries		-			not accepted	per tonne
Garden Bag Green Waste – standard - \$0.00 \$5.00 each size approximately 1 cubic metre containing lawns clippings and small branches only – All Facilities General Waste from OUTSIDE of - not accepted Bundaberg Regional Council Boundaries	minimum 50% earthen material plus other wa	ste such as concrete	steel, plastic or	other contamina	ites	
size approximately 1 cubic metre containing lawns clippings and small branches only – All Facilities General Waste from OUTSIDE of - not accepted Bundaberg Regional Council Boundaries Per tonne	Expanded Polystyrene	-			not accepted	per tonne
Bundaberg Regional Council Boundaries	size approximately 1 cubic metre containing lawns clippings and small	-		\$0.00	\$5.00	each
- All Facilities		-			not accepted	Per tonne

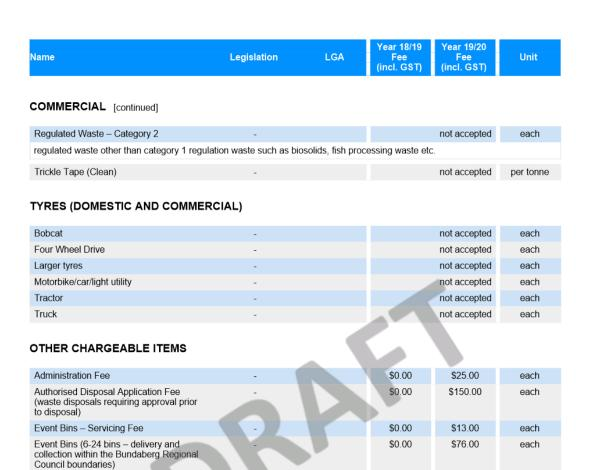
Name	Legislation	LGA	Year 18/19 Fee (incl. GST)	Year 19/20 Fee (incl. GST)	Unit
COMMERCIAL [continued]					
General Waste from within Bundaberg Regional Council boundaries – All Facilities (Minimum \$25.00)	-			not accepted	per tonne
Green Waste – clean loads from within Bundaberg Regional Council boundaries (minimum charge \$20)	-			not accepted	per tonne
Hazardous/Regulated Waste (including Asbestos) from OUTSIDE of Bundaberg Regional Council boundaries – All Facilities	-			not accepted	per tonne
Mattress – larger than single bed size	-		\$0.00	\$10.00	each
Mattress – up to single bed size	-		\$0.00	\$5.00	each
Mower Clippings – clean loads from within Bundaberg Regional Council boundaries – All Facilities except Qunaba (Minimum \$20.00)	-		\$0.00	\$75.00	per tonne
Mower Clippings – from within Bundaberg Regional Council boundaries – Qunaba Facility (Minimum \$10.00)	-			not accepted	per tonne
Oversized sticks, mulch and other contaminants from composting activities				not accepted	each
Regulated Waste – Category 1				not accepted	per tonne
neavily regulated waste such as solid waste t Amendment Regulation 2018 Sec. 64A	that doesn't have test	results as per th	ne Environment F	Protection (Regula	ated Waste)
Regulated Waste – Category 2				not accepted	per tonne
regulated waste other than category 1 regula	tion waste such as bi	osolids, fish prod	essing waste etc		
Trickle Tape (Clean)				not accepted	per tonne
YRES (DOMESTIC AND COMMER	CIAL)				
Bobcat	-			not accepted	each
Four Wheel Drive	-			not accepted	each
_arger tyres	-			not accepted	each
Motorbike/car/light utility	-			not accepted	each
Tractor	-			not accepted	each
Truck	-			not accepted	each

Administration Fee	-	\$0.00	\$25.00	each
Authorised Disposal Application Fee (waste disposals requiring approval prior to disposal)	-	\$0.00	\$150.00	each
Event Bins – Servicing Fee	-	\$0.00	\$13.00	each
Event Bins (6-24 bins – delivery and collection within the Bundaberg Regional Council boundaries)	-	\$0.00	\$76.00	each

Name	Legislation	LGA	Year 18/19 Fee (incl. GST)	Year 19/20 Fee (incl. GST)	Unit
OTHER CHARGEABLE ITEMS	[continued]				
Special Burials (per 3 hours or part thereof) – in addition to applicable tonnage weight	-		\$0.00	\$150.00	each
TV's & Monitors	-		\$0.00	\$0.00	each
Un-scheduled Waste Collection Fee	-		\$0.00	\$28.00	each
Waste Contamination Fee	-		\$0.00	\$350.00	each
SALES					
Mulch – Commercial (loads greater than 3 tonnes) tonnes	n -		not av	ailable for sale	per tonne
Mulch – Domestic M3	-		not av	ailable for sale	per cubic metre
BUXTON WASTE FACILITY					
DOMESTIC					
Domestic Minimum (240 litres or less)			\$0.00	\$7.50	each
Domestic vehicle over 4.5 tonne gvm/gcm (minimum charge \$22)				not accepted	each
Mattress – larger than single bed size			\$0.00	\$10.00	each
Mattress – up to single bed size			\$0.00	\$5.00	each
Sedan/Station Wagon			\$0.00	\$12.00	each
Sedan/Station Wagon/Utility/Trailer – Clean Green Waste			\$0.00	\$7.50	each
Utility/Trailer (=< 4.5tonne gvm) – All other waste			\$0.00	\$16.00	each
COMMERCIAL					
Agricultural Plastic (Mulch Plastic) from within Bundaberg Regional Council boundaries – All Facilities (Minimum \$25.00)	-			not accepted	per tonne
Asbestos and material containing asbestos (non-friable)	-			not accepted	per tonne
Sheeting, pipes etc					
Asbestos Contaminated Soil	-			not accepted	per tonne
must be wet					
Asphalt and Road Scrapings	-			not accepted	per tonne
Clean for recycling					
				not accepted	per cubic

ame	Legislation	LGA	Year 18/19 Fee	Year 19/20 Fee	Unit
			(incl. GST)	(incl. GST)	
OMMERCIAL [continued]					
Clean Course Fill (contains natural naterial larger than 100mm diameter)	-			not accepted	per tonn
natural earth material greater than 100mm. No	o waste, concrete, ste	el, plastic or ot	her contaminates	3	
Clean Fill (earthen material)	-			not accepted	per tonn
natural earth material no greater than 100mm	. No waste, concrete	or other contam	ninates		
Concrete (RRA) – clean concrete loads from within Bundaberg Regional Council boundaries (minimum \$25.00)	-			not accepted	per tonn
Concrete Washout and Brick	-			not accepted	per tonn
Construction & Demolition Waste from within Bundaberg Regional Council coundaries – All Facilities (Minimum \$25.00)	-			not accepted	per tonn
Controlled Authorised Material – Wet	-			not accepted	per tonn
Controlled authorised material that has been v	wet down such as fou	ndry sand and	dusty loads		
Dirty Fill (earthen material containing ess than 50% contaminates)				not accepted	per tonr
ninimum 50% earthen material plus other was	ste such as concrete,	steel, plastic or	other contamina	ates.	
Expanded Polystyrene				not accepted	per tonr
Garden Bag Green Waste – standard size approximately 1 cubic metre containing lawns clippings and small branches only – All Facilities	2		\$0.00	\$5.00	each
General Waste from OUTSIDE of Bundaberg Regional Council Boundaries - All Facilities				not accepted	per tonr
General Waste from within Bundaberg Regional Council boundaries – All Facilities (Minimum \$25.00)	•			not accepted	per tonr
Green Waste – clean loads from within Bundaberg Regional Council boundaries minimum charge \$20)	-			not accepted	per tonn
Hazardous/Regulated Waste (including Asbestos) from OUTSIDE of Bundaberg Regional Council boundaries – All Facilities	-			not accepted	per tonn
Mattress – larger than single bed size	-		\$0.00	\$10.00	each
Mattress – up to single bed size	-		\$0.00	\$5.00	each
Mower Clippings – clean loads from vithin Bundaberg Regional Council poundaries – All Facilities except Qunaba (Minimum \$20.00)	-		\$0.00	\$75.00	per tonr
Mower Clippings – from within Bundaberg Regional Council boundaries - Qunaba Facility (Minimum \$10.00)	-			not accepted	per tonr
, ,				Not accepted	per tonr
Oversized sticks, mulch and other contaminants from composting activities	-			Trot decopted	

Page 141 of 147



SALES

TV's & Monitors

Mulch – Commercial (loads greater than 3 tonnes) tonnes	-	Not available for sale	per tonne
Mulch – Domestic M3	-	not available for sale	per cubic metre

CEDARS ROAD WASTE FACILITY

Special Burials (per 3 hours or part thereof) – in addition to applicable tonnage weight

Un-scheduled Waste Collection Fee

Waste Contamination Fee

DOMESTIC

Domestic Minimum (240 litres or less)	-	Not accepted
Domestic vehicle over 4.5 tonne gvm/gcm (minimum charge \$22)	-	Not accepted
Mattress – larger than single bed size	-	not accepted
Mattress – up to single bed size	-	not accepted

continued on next page ...

\$150.00

\$0.00

\$28.00

\$350.00

each

each

each

each

\$0.00

\$0.00

\$0.00

\$0.00

Name	Legislation	LGA	Year 18/19 Fee (incl. GST)	Year 19/20 Fee (incl. GST)	Unit
DOMESTIC [continued]					
Sedan/Station Wagon	-			not accepted	
Sedan/Station Wagon/Utility/Trailer – Clean Green Waste	-			Not accepted	
Utility/Trailer (=< 4.5tonne gvm) – All other waste	-			not accepted	
COMMERCIAL					
Agricultural Plastic (Mulch Plastic) from within Bundaberg Regional Council boundaries – All Facilities (Minimum \$25.00)	-			not accepted	
Asbestos and material containing asbestos (non-friable)	-			not accepted	
sheeting, pipes etc					
Asbestos Contaminated Soil	-			not accepted	
must be wet					
Asphalt and Road Scrapings				not accepted	
clean for recycling					
Cardboard or Co-mingled Recyclables (maximum 1 cubic metre)				not accepted	
Clean Course Fill (contains natural material larger than 100mm diameter)				not accepted	
natural earth material greater than 100mm.	No waste, concrete, ste	el, plastic or oth	er contaminates		
Clean Fill (earthen material)				not accepted	
natural earth material no greater than 100m	nm. No waste, concrete	or other contami	inates		
Concrete (RRA) – clean concrete loads from within Bundaberg Regional Council boundaries (minimum \$25.00)				not accepted	
Concrete Washout and Brick				not accepted	
Construction & Demolition Waste from within Bundaberg Regional Council boundaries – All Facilities (Minimum \$25.00)	-			Not accepted	
Controlled Authorised Material – Wet	-			not accepted	
controlled authorised material that has been	n wet down such as four	ndry sand and d	usty loads		
Dirty Fill (earthen material containing less than 50% contaminates)	-			not accepted	
minmum 50% earthen material plus other w	aste such as concrete,	steel, plastic or	other contaminat	es	
Expanded Polystyrene	-			not accepted	
Garden Bag Green Waste – standard size approximately 1 cubic metre containing lawns clippings and small branches only – All Facilities	-			not accepted	
General Waste from OUTSIDE of Bundaberg Regional Council Boundaries – All Facilities	-		\$0.00	\$350.00	

continued on next page ...

Name	Legislation	LGA	Year 18/19 Fee (incl. GST)	Year 19/20 Fee (incl. GST)	Unit
COMMERCIAL [continued]					
General Waste from within Bundaberg Regional Council boundaries – All Facilities (Minimum \$25.00)	-		Approved sp	ecial loads only \$220.00	
Green Waste – clean loads from within Bundaberg Regional Council boundaries (minimum charge \$20)	-			not accepted	
Hazardous/Regulated Waste (including Asbestos) from OUTSIDE of Bundaberg Regional Council boundaries – All Facilities	-			not accepted	
Mattress – larger than single bed size	-			not accepted	
Mattress – up to single bed size	-			not accepted	
Mower Clippings – clean loads from within Bundaberg Regional Council boundaries – All Facilities except Qunaba (Minimum \$20.00)	-			not accepted	
Mower Clippings – from within Bundaberg Regional Council boundaries – Qunaba Facility (Minimum \$10.00)	-			not accepted	
Oversized sticks, mulch and other contaminants from composting activities			\$0.00	\$75.00	
Regulated Waste – Category 1			Approved Spe	ecial loads only. \$295.00	
Heavily regulated waste such as solid waste t Amendment Regulation 2018 Sec. 64A	that doesn't have test	results as per th	ne Environmenta	l Protection (Reg	ulated Wast
Regulated Waste – Category 2	16		Approved Spe	ecial loads only. \$245.00	
Regulated Waste other than category 1 regula	ation waste such as b	oiosolids, fish pro	cessing waste e	etc	
Trickle Tape (Clean)				not accepted	
TYRES (DOMESTIC AND COMMERC	CIAL)				
Bobcat	-			not accepted	
Four Wheel Drive	-			not accepted	
Larger tyres	-			not accepted	
Motorbike/car/light utility	-			not accepted	
Tractor	-			not accepted	
Truck OTHER CHARGEABLE ITEMS	-			not accepted	
Administration Fee				not accepted	
Authorised Disposal Application Fee (waste disposals requiring approval prior	-			not accepted	
to disposal)					
Event Dine Compains For					

continued on next page ...

Event Bins - Servicing Fee

Event Bins (6-24 bins – delivery and collection within the Bundaberg Regional Council boundaries)

not accepted

not accepted

Name Legislation LGA	Year 18/19 Fee (incl. GST)	Fee	Unit
----------------------	----------------------------------	-----	------

OTHER CHARGEABLE ITEMS [continued]

Special Burials (per 3 hours or part thereof) – in addition to applicable tonnage weight	-	not accepted
TV's & Monitors	-	not accepted
Un-scheduled Waste Collection Fee	-	not accepted
Waste Contamination Fee	-	not accepted

SALES

Mulch – Commercial (loads greater than 3 tonnes) tonnes	-	Not available for sale	
Mulch – Domestic M3	-	Not available for sale	

WATER

CONNECTIONS

Installation of 20mm property service (no meter)		\$1,155.00	\$1,185.00	each	
20mm water meter only (Developer installed property service)	OV	\$286.00	\$294.00	each	
New connection and meter 20mm		\$1,225.00	\$1,260.00	each	
New connection and meter 25mm		\$2,320.00	\$2,380.00	each	
New connection and meter 32mm		\$3,265.00	\$3,350.00	each	
New connection and meter 40mm		\$3,880.00	\$3,980.00	each	
New connection and meter 50mm		\$4,435.00	\$4,550.00	each	
Service and Meter greater than 50mm (including Fire Services)			By quotation	each	
Water Disconnection equal to or less than 50mm (Tapping band and TPF&R to remain)	-	\$374.00	\$384.00	each	
Water Disconnection greater than 50mm	-		By quotation	each	
Connect to water supply outside declared area (subject to Council approval) (Infrastructure Charge + Connection cost)	-	By quotati	By quotation - conditions apply		
Tapping into live main 20mm (Tapping Only – Excavation and materials by others)	-	\$136.00	\$140.00	each	
Isambert Lane water main contribution	-	\$4,625.00	\$4,745.00	each	

SUB-METERS

A separate words order to be created for each job as required.

20mm Sub-meter (Water meter, 2 Ball - valves and bracket)	\$286.00	\$294.00	each
25mm Sub-meter (Water meter, 2 Ball -valves and bracket)	\$2,175.00	\$795.00	each

continued on next page ...

Page 145 of 147

Name	Legislation	LGA	Fee (incl. GST)	Fee (incl. GST)	Unit
UB-METERS [continued]					
32mm Sub-meter (Water meter, 2 Ball valves and bracket)	-		\$2,570.00	\$1,040.00	each
40mm Sub-meter (Water meter, 2 Ball valves and free standing)	-		\$2,825.00	\$1,230.00	each
50mm Sub-meter (Water meter, 2 Ball valves and free standing)	-		\$3,530.00	\$1,810.00	each
Sub-meter greater than 50mm	-			By quotation	each
Disconnection of Sub-meter – all sizes and configurations	-		\$200.00	\$205.00	each
VATER AND SEWER APPLICATION	NS				
Motor Application Ladgement For			¢467.00	¢470.00	aaab
Water Application Lodgement Fee Sewer Application Lodgement Fee	-		\$167.00 \$167.00	\$172.00 \$172.00	each each
Re-visitation for installation of Sub-meters	-		\$148.00	\$152.00	each
Application Lodgement of "Building Over Sewer"			\$167.00	\$172.00	each
nspection for "Building Over Sewer"	-		\$148.00	\$152.00	each
Connectivity Audit Inspection			\$148.00	\$152.00	each
CONSUMPTION Bulk Water Points – Crescent Street and			\$1.90	\$1.90	per kiloliti
Childers Depot Bulk Water Points – Cordalba (Raw Water)			\$1.52	\$1.52	per kiloliti
Bulk Water Points – Bundaberg			\$1.90	\$1.90	per kilolit
Bulk Water Points – Gin Gin	_		\$1.90	\$1.90	per kiloliti
Annual Fee for Bulk Water Points – Administration and Billing Costs	-		\$274.00	\$281.00	each
Application Fee to Remove Water from Council's Bulk Water Points – Non Commercial	-		\$72.00	\$74.00	each
Application Fee to Remove Water from Council's Bulk Water Points – Commercial	-		\$287.00	\$295.00	each
Replacement of Rydan Tag	-		\$63.00	\$65.00	each
Short Term Hire Metered Hydrant Standpipe	-		\$51.00	\$53.00	per day
Long Term Hire Metered Hydrant Standpipe – Long Term Hire period up to Ihree (3) months	-		\$308.00	\$316.00	per quart
ong Term Hire Metered Hydrant Standpipe – Long Term Hire period up to Six (6) months	-		\$615.00	\$635.00	per 6 months
Long Term Hire Metered Hydrant Standpipe – Long Term Hire period up to welve (12) months	-		\$925.00	\$950.00	per annu
Matarad Lludrant Coat			ΦE 00	ΦE 40	

continued on next page ...

Metered Hydrant Cost

per kilolitre

\$5.20

\$5.40

Name	Legislation	LGA	Year 18/19 Fee (incl. GST)	Year 19/20 Fee (incl. GST)	Unit
CONSUMPTION [continued]					
Refundable Deposit – Metered Hydrant (Conditions Apply)	-		\$2,315.00	\$2,375.00	each
Witness water hydrant test (applicants are to cover advertisement costs. This cost covers Council permission & supervision).	-		\$137.00	\$141.00	each
TESTING OF WATER METER					
Testing of Water Meter	-			By quotation	each
ADVERTISING ON WATER TANK	s				
Small signage on Water Tanks (rental issued for 5 year period)	-		\$358.00	\$367.00	per annum
Large signage on Water Tanks (rental issued for 5 year period)	-		\$430.00	\$441.00	per annum



Item 21 May 2019

Item Number: File Number: Part:

F2 . FINANCE

Portfolio:

Organisational Services

Subject:

Financial Summary as at 1 May 2019

Report Author:

Anthony Keleher, Chief Financial Officer

Authorised by:

Amanda Pafumi, General Manager Organisational Services

Link to Corporate Plan:

Our People, Our Business - 3.1 A sustainable financial position - 3.1.2 Apply responsible fiscal principles for sustainable financial management.

Background:

In accordance with Section 204 of the *Local Government Regulation 2012* a financial report must be presented to Council on a monthly basis. The attached financial report contains the financial summary and associated commentary as at 1 May 2019.

Associated Person/Organization:

Nil

Consultation:

Financial Services Team

Chief Legal Officer's Comments:

Pursuant to section 204 of the *Local Government Regulation 2012* the Local Government must prepare and the Chief Executive Officer must present, the financial report. The financial report must state the progress that has been made in relation the local government's budget for the period of the financial year up to a day as near as practicable to the end of the month before the meeting is held.

Policy Implications:

There appear to be no policy implications.

Financial and Resource Implications:

There appear to be no financial or resource implications.

Risk Management Implications:

There appears to be no risk management implications.

Communications Strategy:

Communications Team consulted.

□ Yes

No

Attachments:

5 Financial Summary as at 1 May 2019

Recommendation:

That the Financial Summary as at 1 May 2019 be noted by the Council.

Meeting held: 21 May 2019

Financial Summary as at 01 May 2019

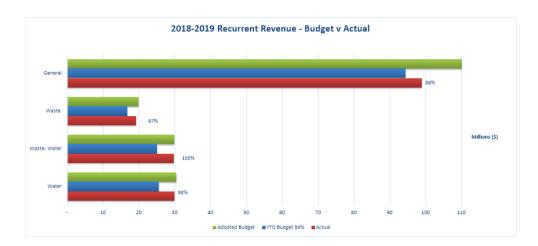
			Council		(General			Waste		Wastewater			Water		
Progres	s check - 84%	Actual YTD	Adopted Budget	% Act/ Bud	Actual YTD	Adopted Budget	% Act/ Bud	Actual YTD	Adopted Budget	% Act / Bud	Actual YTD	Adopted Budget	% Act/ Bud	Actual YTD	Adopted Budget	% Act/ Bud
Recur	rent Activities															
	Revenue															
	Rates and Utility Charges	153,254,879	156,069,910	98%	82,361,595	85,357,610	96%	14,719,110	14,561,200	101%	28,639,196	28,493,400	101%	27,534,978	27,657,700	
	Less: Discounts and Pensioner Remissions	(8,556,581)	(8,476,650)		(8,004,201)	(7,911,200)		(187,857)	(193,190)		(210,219)	(210,670)		(154,304)	(161,590	
		144,698,298	147,593,260	98%	74,357,394	77,446,410	96%	14,531,253	14,368,010	101%	28,428,977	28,282,730	101%	27,380,674	27,496,110	
	Fees and Charges	21,693,687	26,465,529	82%	15,459,701	19,092,278	81%	4,197,792	4,888,251	86%	764,159	980,000	78%	1,272,035	1,505,000	
	Interest Revenue	3,539,788	3,875,791	91%	1,439,496	1,455,041	99%	414,458	465,000	89%	477,012	535,750	89%	1,208,822	1,420,000	85%
	Grants, Subsidies and Donations	7,489,369	14,300,870	52%	7,458,231	14,163,247	53%	25,775	137,623	19%	-	-		5,363	-	
	Sale of Developed Land Inventory	134,540	134,540	100%	134,540	134,540	100%	-	-		-	-		-	-	
	Total Recurrent Revenue	177,555,682	192,369,990	92%	98,849,362	112,291,516	88%	19,169,278	19,858,884	97%	29,670,148	29,798,480	100%	29,866,894	30,421,110	98%
less	Expenses															
	Employee Costs	57,421,879	72.174.655	80%	44,768,191	56,822,247	79%	4,955,211	5.631.541	88%	3,909,313	4,837,221	81%	3.789.164	4.883.646	78%
	Materials and Services	49,016,808	66,839,966	73%	30,197,620	41,238,288	73%	7.390.929	9.013.183	82%	5,163,155	7.531.574	69%	6,265,102	9.056.921	
	Finance Costs	3,603,240	4,621,016	78%	1,173,350	1,583,281	74%	772,548	948,350	81%	1,413,117	1,793,000	79%	244,225	296,385	
	Depreciation	39.401.907	47,282,286	83%	28,509,761	34,211,712	83%	1,417,153	1,700,583	83%	4.772.526	5,727,031	83%	4,702,467	5.642.960	
	Total Recurrent Expenditure	149,443,832	190,917,923	78%	104,648,922	133,855,528	78%	14,535,841	17,293,657	84%	15,258,111	19,888,826	77%	15,000,958	19,879,912	
	·									0.1.1						
	Operating Surplus	28,111,850	1,452,067		(5,799,560)	(21,564,012)		4,633,437	2,565,227		14,412,037	9,909,654		14,865,936	10,541,198	
less	Transfers to															
	NCP Transfers	-	-		(9,744,863)	(11,693,836)		(1,700,384)	(2,040,461))	4,662,983	5,595,579		6,782,264	8,138,718	j
	Total Transfers	-	-		(9,744,863)	(11,693,836)		(1,700,384)	(2,040,461))	4,662,983	5,595,579		6,782,264	8,138,718	(
	Movement in Unallocated Surplus	28,111,850	1,452,067		3,945,303	(9,870,176)		6,333,821	4,605,688		9,749,054	4,314,075		8,083,672	2,402,480	1
	Unallocated Surplus/(Deficit) brought forward	36,978,636	36,978,636		(1,343,279)	(1,343,279)		11,205,555	11,205,555		6,406,511	6,406,511		20,709,849	20,709,849	J
	Unallocated Surplus/(Deficit)	65,090,486	38,430,703		2,602,024	(11,213,455)		17,539,376	15,811,243		16,155,565	10,720,586		28,793,521	23,112,329	(
Capita	al Activities															
	Council's Capital Expenditure (Excludes Donated	d Assets)														
	Council Expenditure on Non-Current Assets	47,848,420	95,808,667	50%	39,544,403	77,848,942	51%	1,079,980	2,843,836	38%	4,138,787	9,359,684	44%	3,085,250	5,756,205	54%
	Loan Redemption	5,568,322	6,653,043	84%	3,198,788	3,800,043	84%	514,572	620,000	83%	1,605,799	1,933,000	83%	249,163	300,000	83%
	Total Capital Expenditure	53,416,742	102,461,710	52%	42,743,191	81,648,985	52%	1,594,552	3,463,836	46%	5,744,586	11,292,684	51%	3,334,413	6,056,205	55%
Cash																
Opening) balance	124,464,224	124,464,224													
Moveme	nt - increase/(decrease)	27,399,392	(16,114,221)													
Closing	balance	151,863,616	108,350,003													

Further to the Financial Summary Report as at 1 May 2019, the following key features are highlighted.

Recurrent Revenue

Rates and Utility Charges have been levied for the six months to June. Year-to-date income for the
general fund is slightly lower than 100% of budget. This will increase in the next two months as
Council receives payments in advance.

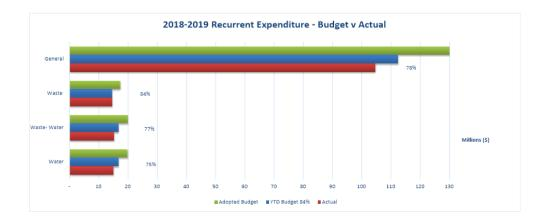
- Fees and charges are tracking in line with the budget. There are some minor seasonal variations within the funds.
- Interest Revenue is more than the year-to-date budget. This is due to the significant cash balance Council currently holds to fund the capital works program in the latter part of the financial year. It's expected the interest revenue that will be received this financial year will be greater than the budget.
- Grants, Subsidies and Donations are less than the year-to-date budget. This is expected and reflects
 the payment cycle of several grants. Council has made a provision in the budget for an advance of
 the 2019/2020 Financial Assistance Grant which is expected to be paid in June.



Recurrent Expenditure

Employee Costs are slightly less than the year-to-date budget. In the Waste Fund the wages are
tracking above budget with additional resources being employed to meet operational requirements.

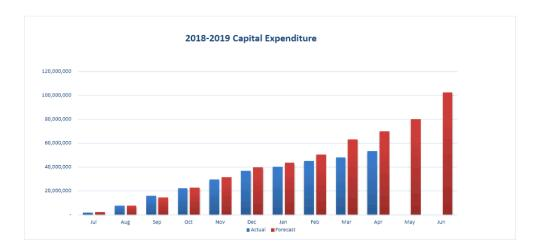
- Materials and Services are less than the year-to-date budget. This is a result of significant Non-Capital Projects, such as the Staff Relocation Project not yet being delivered. It's expected that materials and services will be less than the budget this financial year.
- Finance Costs are slightly less than the year-to-date budget. These finance costs will be incurred
 prior to the end of the financial year and approximate the budget.



Capital Expenditure and Capital Grants

Capital expenditure is tracking below expectations this financial year with significant projects still to be delivered in the next two months. Significant projects currently underway and/or completed include the Norville Pool Bucket Play Area, Fitzgerald and Thabeban Street Roundabout, Regional Aviation Precinct Development, McCarthy Road Drainage, Hughes Road Roundabout and Staff Relocation work at East Depot. Projects that have recently begun include the Elliott Heads Foreshore Redevelopment, Netball Carpark Extension and the rollout of the Smart Water Meter Trial.

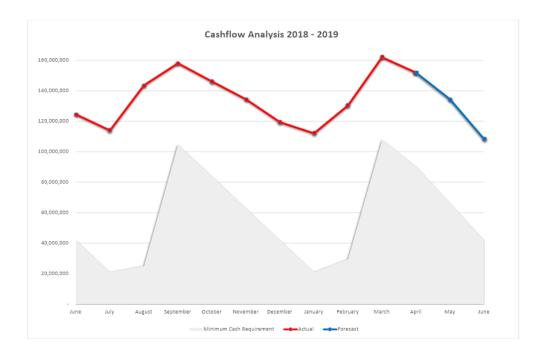
Capital grants are on track with all milestones having been met and any variations to funding
agreements approved. There are several capital grants claims to be submitted in the next two months
as well as advances for future capital works projects.



<u>Cash</u>

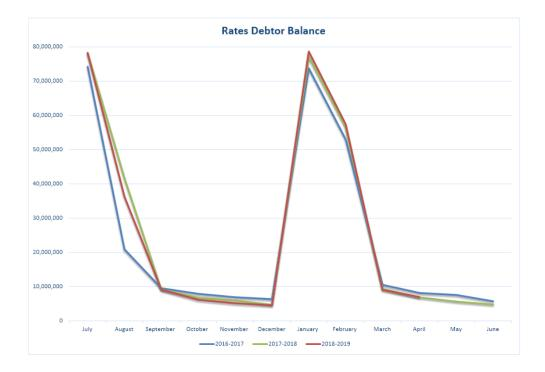
 The cash balance as at 1 May 2019 was \$151.9 million, a decrease of \$10 million from the last report at 1 April 2019, reflecting the outgoings relating to operations and capital works.

No short-term liquidity issues are foreseeable. It's expected that the actual cash balance at the end of
the financial year will be greater than the budget forecast as a result of the delivery of the capital
works program.



Rates Debtor

Rates outstanding total \$7 million which is equivalent with the rate debt outstanding this time last year. Correspondence has been sent by Councils debt recovery agent to ratepayers for debts which remain unpaid.





Item 21 May 2019

Item Number: File Number: Part:

G1 . GOVERNANCE

Portfolio:

Organisational Services

Subject:

Audit & Risk Committee Minutes

Report Author:

Nicole Miller, Executive Assistant

Authorised by:

Amanda Pafumi, General Manager Organisational Services

Link to Corporate Plan:

Our People, Our Business - 3.2 Responsible governance with a customer-driven focus - 3.2.3 Administer statutory compliant governance operations incorporating insurance; risk management; property management and Council policies and procedures.

Background:

The Audit and Risk Committee met on 12 February 2019, and the minutes are attached for Council's information.

Associated Person/Organization:

Nil

Consultation:

Representatives of Audit and Risk Committee.

Chief Legal Officer's Comments:

There appear to be no legal implications.

Policy Implications:

There appear to be no policy implications.

Financial and Resource Implications:

The annual budget provides for costs associated with the Committee of \$4,000 per year. This is comprised of the total remuneration for the external committee members.

Risk Management Implications:

The various audit issues identified will be addressed by Council.

Communications Strategy:

Communications		Team consulted	
	Yes		

\boxtimes	No

Attachments:

4 Audit & Risk Committee Minutes 12 February 2019

Recommendation:

That the minutes of the Audit and Risk Committee meeting held on 12 February 2019 be received and noted.

Meeting held: 21 May 2019



AUDIT & RISK COMMITTEE MINUTES

Meeting held Tuesday 12 February 2019, commencing at 10 am Council Committee Room, 1st Floor, 190 Bourbong Street, Bundaberg

Committee Attendance:

Bradley Grogan (Chair and External Representative) Cr Helen Blackburn (Council Representative) Cr Jack Dempsey (Mayor and Council Representative) Debbie Rayner (External Representative)

By Invitation - Council Staff:

Adam Wyatt, Group Manager Projects
Amanda Pafumi, General Manager Organisational Services
Anthony Keleher, Chief Financial Officer
Elda Fortune, Risk & Insurance Officer
John McMullen, IMS Team Leader
Nicole Miller, Executive Assistant (Minute Taker)
Simon Muggeridge, Financial Services Coordinator
Stuart Randle, Acting Chief Executive Officer
Susan Barletta, Acting Internal Auditor

By Invitation – Teleconference:

Allan Diano, Queensland Audit Office Clayton Russell, Pitcher Partners Jason Evans, Pitcher Partners John Hanwright, Queensland Audit Office

1. Welcome

Bradley Grogan welcomed all attendees to the meeting.

2. Apologies

Apologies from Council staff were noted:

- Gavin Steele, General Manager Community & Environment;
- Kirstin Harrison, Acting General Manager Community & Environment;
- Stephen Johnston, Chief Executive Officer.

3. Confirmation of Minutes

It was agreed that the Minutes of the meeting held 18 October 2018, be taken as read and confirmed.

4. Major Projects Update

Adam Wyatt provided a verbal update on the Airport Precinct project.

It was agreed that the information presented be noted by the Committee.

Adam Wyatt left the meeting at 10.11am.

5. Internal Quality Audit Reports

John McMullen informed the Committee that three audits have been completed which created 18 additional CAR's, seven CAR's have been closed. Amendments have been made to the audit plan to replace two previous audits.

It was agreed that the information contained in the report be noted by the Committee.

Pitcher Partners & Queensland Audit Office entered meeting 10.25am.

Audit & Risk Committee Minutes 12 February 2019 - A4329168

Page 1 of 2

John McMullen left the meeting at 10.28am.

6. External Audit Update

Representative from Pitcher Partners and Queensland Audit Office provided an update on the briefing note and external audit plan, addressing any queries raised.

It was agreed that the information contained in the update, be noted by the Committee.

John Hanwright left meeting at 11:10am.

7. Assessment of Financial Information

Anthony Keleher presented information on the below items, and addressed any queries raised:

- a) Financial summary as at 31 December 2018, adopted by Council on 29 January 2019;
- b) QAO performance audit;
- c) Infrastructure chargers audit;
- d) Draft work plan for 2019.

It was agreed that the information contained in the report's and draft work plan, be noted and accepted.

Pitcher Partners left meeting at 11:25am.

8. Assessment of Risks

Elda Fortune provided a risk management update noting the below, and addressed any queries raised:

- a) Risk Matrix Report and Risks by Category Report;
- b) Corporate and Operational High and Extreme Risks.

It was agreed that the information contained in the update be noted by the Committee.

9. Internal Audit Reporting

Susan Barletta presented information on the below items, and addressed any queries raised:

- a) Internal Audit Progress Report;
- b) Update of Corrective Actions Register Reviewed 8 February 2019;
- c) Results of the 2018 Self-Assessment Survey.

It was agreed that the information contained in the update be noted by the Committee.

Jack Dempsey left meeting 11:36am.

10. Next Meeting - 3 May 2019

Meeting Closed 11:43am

Bradley Grogan

Committee Chair

Audit & Risk Committee Minutes 12 February 2019 - A4329168

Page 2 of 2



Item

21 May 2019

Item Number: File Number: Part:

I1 . ROADS & DRAINAGE

Portfolio:

Infrastructure Services

Subject:

Demaining of Buss Street and Powers Street Intersection - Burnett Heads

Report Author:

Adam Wyatt, Group Manager Projects

Authorised by:

Stuart Randle, General Manager Infrastructure Services

Link to Corporate Plan:

Our Environment - 2.2 Sustainable and affordable essential services - 2.2.1 Connect our people, places and industries by maintaining and improving road transport, pathway and drainage networks.

Background:

The projected growth of the Port of Bundaberg, led by projects such as the Knauf plasterboard facility, the Altus Renewables wood pellet storage facility and current and proposed mineral export facilities within the port area, have resulted in identifying the need for the upgrade of the ports localised road network to improve access for a considerable increase in heavy vehicles and general traffic generated by these projects as well as any potential future developments in the port area.

Current heavy vehicle access into the port is via Wharf Drive only, with B-Double access to the proposed developments via Newman Street. Due to the limited available road width, pavement condition, and proximity to port operations, etc, Wharf Dr which is controlled by the Gladstone Ports Corporation Limited, (GPC) is not considered suitable for the extensive upgrades required to handle the projected increase in future traffic, which has led to need to upgrade Buss Street.

Council, working collaboratively with GPC, has developed a design for the upgrade and realignment of Buss St and its intersection with Powers Street, (a State road controlled by the Department of Transport and Main Roads, (DTMR)) to enable Buss Street to be the primary heavy vehicle access route into the port development area with the western access from Powers Street.

Council successfully applied for 50% funding from Round 6 of the Heavy Vehicle Safety and Productivity Program, (HVSPP). In addition GPC have confirmed their commitment to provide matching funding to this HVSPP project, which is due to be undertaken between May 2019 and June 2020.

The realignment of the Powers Street / Buss Street intersection will see the removal of the current T intersection, which will be replaced with an offset Y junction allowing traffic to navigate from Powers Street onto Buss Street on a curve without the necessity of stopping to make the right angled turn which is currently the case. This new alignment has the approach to the curve beginning at a position approximately 100 meters west of the current intersection on Powers Street, requiring the de-maining of Powers Street from this point.

Discussions have been held over recent months between Council and DTMR officers regarding the realignment, resulting in recommendation of a cost neutral de-maining of the intersection (refer to Attachment 2).

The de-maining will enable Council to undertake works without having to seek the State's approval or input.

Associated Person/Organization:

Department of Transport and Main Roads Gladstone Ports Corporation Ltd

Consultation:

Consultation and negotiation with the Department of Transport and Main Roads has been undertaken since the end of January 2019.

All Councillors

Ben Artup, Director Strategic Projects and Economic Development

Chief Legal Officer's Comment:

The demaining of this section of Powers Street will need to follow the appropriate processes under the *Local Government Act 2009*.

Policy Implications:

There appear to be no policy implications.

Financial and Resource Implications:

Maintenance of the section of road from CH100 to the intersection with Wharf Drive will pass to Council. Due to the short length of road acquired and that the area will become a newly constructed asset, the financial and resource impacts for this activity are considered negligible.

Risk Management Implications:

No risk management implications have been identified.

Communications Strategy:

Communications Team consulted.

\boxtimes	Yes	
	No	

Attachments:

- 4 Attachment 1 Map Burnett Heads demaining
- \$\J\$2 Attachment 2 DTMR Letter

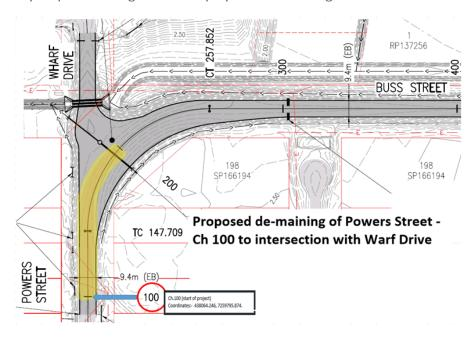
Meeting held: 21 May 2019

Recommendation:

That Council approve the demaining of the section of Powers Street from the start of the Buss Street upgrade project at Ch100 to the intersection of Wharf Drive and Buss Street, Burnett Heads.

Attachment 1

Layout plan showing location of proposed de maining of Powers Street.



Attachment 2

Department of Transport and Main Roads response to council's de-maining proposal.



Our ref Enquiries TMR19-026661 Bryan Richters

Department of Transport and Main Roads

14 March 2019

Mr Adrian Curro Project Manager – Major Projects Bundaberg Regional Council PO Box 3130 Bundaberg QLD 4670

BUNDABERG REGIONAL COUNCIL Records Office

RECEIVED: 18 MAR 2019

Objective ID:

Retention Code: Box Number:

Dear Mr Curro

PROPOSED UPGRADE TO POWERS STREET/BUSS STREET INTERSECTION

State-controlled road

Bundaberg - Port Road (Powers Street)

Construction works:

Proposed road upgrade works for the Powers Street/Buss

Street intersection, Burnett Heads

Street Address:

Powers Street/Buss Street intersection, Burnett Heads QLD

4670

Local Government Area:

Bundaberg Regional Council

Location

175 at 19.740 (Buss Street intersection)

Reference is made to the following:

- (a) Your email to Mr John Pfingst, Manager (Project Planning & Corridor Management), received by the Department of Transport and Main Roads (the department) on 29 January 2019, enclosing a preliminary layout for a proposed upgrade to realign the Powers Street/Buss Street intersection, as detailed on RMA Engineers Drawing Number C-R0403 Revision A dated 19 April 2018;
- (b) Your email to Mr Pfingst, received by the department on 1 February 2019, advising that Council does not support demaining the section of Powers Street within the proposed intersection upgrade, but requests the intersection remain a departmental asset to the centre point of the realigned intersection;
- (c) Your email to Mr Pfingst, received by the department on 4 February 2019, requesting guidance about the proposed road upgrade works; and
- (d) Your email received by the department on 13 February 2019 enclosing an email history advising that Council wish to maintain state-controlled road to the realigned Powers Street/Buss Street intersection; and

Program Delivery and Operations
Wide Bay/Burnett Region
23 Quay Street Bundaberg Queensland 4670
Locked Bag 486 Bundaberg DC Queensland 4670

Telephone +61 7 (07) 4154 0280 Facsimile +61 7 4152 3878

Website www.tmr.qld.gov.au Bryan.R.Richters@tmr.qld.gov.au

ABN: 39 407 690 291

(e) Your email received by the department on 13 February 2019 enclosing a link to the detailed design drawings for the proposed upgrade works to the Powers Street/Buss Street intersection.

The drawings obtained by the department via the link were RMA Engineers Drawing Numbers C-D0102, C-D0202, C-D0304C-D0404, C-G0103, C-G0104, C-G0105, C-G0202, C-R0102, C-R0103, C-R0202, C-R0310 to C-R0317, C-R0403 to C-R0406, C-R0501, C-R0602, C-R0603, C-R0702, C-R0703 and C-W0101 all Revision A dated 19 April 2018.

The proposed upgrade works will change the priority at the Powers Street/Buss Street intersection such that through traffic is now directed onto Buss Street and not into the access to Bundaberg Port land (locally known as Wharf Drive).

In your email of 13 February 2019, you advised that Council requests the reprioritised Powers Street/Buss Street intersection be included as a state-controlled road asset, in particular, to the centre of the reprioritised intersection. Previous correspondence included with your email suggested that the road link to the Bundaberg Port should be state-controlled road.

To the department's knowledge, there is no requirement that a state-controlled road needs to be provided to the property boundary of the Bundaberg Port land.

Furthermore, the department has received verbal advice from the Gladstone Port Authority, Office of the Coordinator General and the Department of State Development, Manufacturing, Infrastructure and Planning that they have no objection to the section of Powers Street, where works are proposed, becoming a local government road.

The department has considered your request and confirms it does not support extending the state-controlled road corridor to the centre of the reprioritised intersection for the following reasons:

- The level of demarcation and area of responsibility for road-related business between the state-controlled road and the local road for the reprioritised intersection, including the point of demarcation suggested in your email of 12 February 2019, cannot be accurately determined in accordance with Figure 10.1 of the TMR/Local Government Cost Sharing Arrangement dated 16 October 2017;
- The reprioritised intersection will be located mostly on local road and the current extent of state-controlled road corridor will no longer be representative of the reprioritised intersection.
- Changing of the priority of the intersection creates additional maintenance responsibilities for the department which are neither planned or funded within the department's current program of works;
- Certain aspects of the design drawings submitted in your email of 13 February 2019 for the reprioritised intersection do not meet the department's road design standards.

It is for these reasons that I wish to reaffirm the department's position that the section of Powers Street impacted by the works should be demained and returned to the control of the local government. Any cost associated with the demaining process would be cost neutral to both parties.

Further, demaining the section of Powers Street impacted by the works will also provide Council with greater control regarding the standard of works for the re-prioritised intersection and will not need to satisfy the department's road design criteria.

To avoid any unnecessary delays to the delivery of these works, the department requests that Council provide written agreement to demain the section of Powers Street so that the department can commence its internal processes to formalise demaining the section of Powers Street.

Please be aware that once the section of Powers Street relevant to the works is recognised as local road, no further approvals need to be obtained from the department, including construction approval under Section 33 of the *Transport Infrastructure Act* 1994.

If you have any queries or wish to discuss this matter further, please contact Mr John Pfingst, Manager (Corridor Management and Project Planning) on (07) 4154 0200

Yours sincerely

Hendrik Roux

District Director (Wide Bay Burnett)



Item

21 May 2019

Item Number: File Number: Part:

I2 . ROADS & DRAINAGE

Portfolio:

Infrastructure Services

Subject:

De-Main part of Lihs Street, Elliott Heads

Report Author:

Adam Wyatt, Group Manager Projects

Authorised by:

Stuart Randle, General Manager Infrastructure Services

Link to Corporate Plan:

Our Environment - 2.2 Sustainable and affordable essential services - 2.2.1 Connect our people, places and industries by maintaining and improving road transport, pathway and drainage networks.

Background:

On 11 December 2018 Council resolved to request the Department of Transport and Main Roads to de-main a 150 metre section of Lihs Street, Elliott Heads to facilitate the construction of Stage 1 and 2 of the Elliott Heads Foreshore redevelopment. Subsequent to that resolution Council received competitive tenders which made the delivery of stages 1, 2 and 3 of the Elliott Heads Foreshore Masterplan Redevelopment affordable. Attachment 1 shows the overall layout of the proposed redevelopment.

To facilitate the delivery of the foreshore redevelopment, Council has been in communication with the Department of Transport and Main Roads (TMR), as Lihs Street is a State controlled road.

An additional area of State controlled road within the project area is required to be demained to facilitate the delivery of all current and future stages of the foreshore redevelopment.

The additional designated State controlled road proposed to be de-mained is approximately 550 metres in length and extends from the intersection of Lihs Street and Park Street (previous de-maining request) to a point approximately 40 metres along Saunders Street. Attachment 2 shows details of the proposed de-maining.

Associated Person/Organization:

Department of Transport and Main Roads (TMR)

Consultation:

Discussions with TMR have been ongoing and will continue throughout the de-maining process.

Councillors

Chief Legal Officer's Comments:

There are no apparent immediate legal implications from the de-maining process, although legal implications will arise throughout the process.

Policy Implications:

There appear to be no policy implications.

Financial and Resource Implications:

The de-maining will have minimal financial or resource implications for Council. Council's Engineering Services Branch will manage the de-maining process.

Risk Management Implications:

No risks have been identified.

Communications Strategy:

Communications	Team	consulted.
Communications	i Caiii	consulted.

	Yes
\boxtimes	No

Attachments:

- Elliott Heads Foreshore Redevelopment Layout Plan
- 12 Lihs Street De-Maining Detail

Recommendation:

That Council agree to the Department of Transport and Main Roads' request to de-main a section of Lihs Street, Elliott Heads. The section of road to be de-mained is in accordance with Attachment 2.

Meeting held: 21 May 2019



